

V.O.CHIDAMBARANAR PORT TRUST

42nd Administration Report 2020 - 2021





Certified Under
IMS – QMS ISO 9001:2015;
EMS ISO 14001:2015;
OHSAS ISO 45001:2018
&
ISPS Code Compliant Port



Shri Mansukh Mandaviya, Hon'ble Minister of State (IC) for Shipping and Minister of State for Chemical & Fertilizers, inaugurated the Direct Port Entry facility at VOC Port through Video Conferencing on 27.10.2020



Shri Mansukh L Mandaviya, Hon'ble Union Minister of State (IC) for Shipping & Minister of State for Chemical & Fertilizers and Mrs Aishath Nahula, Hon'ble Minister for Transport and Civil Aviation of Maldives, Republic of Maldives, jointly launched the Cargo ferry service from India (Tuticorin and Cochin) to Maldives (Kulhudhuffushi and Male) through Video Conference on 21.09.2020

V.O.CHIDAMBARANAR PORT TRUST

42ND Administration Report 2020-21

Certified Under


IMS - QMS ISO 9001:2015; EMS ISO 14001:2015; OHSAS ISO 45001 : 2018

&

ISPS Code Compliant Port



CHAIRMAN'S MESSAGE



PRESENTATION OF ADMINISTRATION REPORT FOR THE FINANCIAL YEAR 2020-21

I am pleased to place the 42nd Administrative Report of V.O.Chidambaranar Port Trust to the Central Government, as required under Section 106 of the Major Port Trusts Act, 1963.

The Administration Report consists of four Parts.

PART-I
Contains details of the origin, significant events in the development of Port and the growth of the Port since inception. The Citizen Charter consists of the Quality Management System, Environment Management System and ISPS compliance of the Port, OHSAS certification. Implementation of Right to Information Act, 2005, Mechanism for Redressal of Public Grievances.

<u>PART-II</u> Contains the Traffic and Financial performance of the Port and the various activities of the Port during the financial year 2020-21.

<u>PART-III</u> Contains details of the Annual Accounts for the financial year 2020-21, Audit Report and Action Taken on the Audit Report.

PART-IV Contains statistical details of the performance of V.O. Chidambaranar Port Trust. Every effort has been made in the Administration Report to highlight the performance of the Port in a transparent manner as required under the Major Port Trusts Act, 1963.

During the financial year 2020-2021, V.O.Chidambaranar Port Trust (VOCPT) achieved several milestones in spite of the covid pandemic and performed well on all many major parameters including revenue, expenditure control, profits, productivity, Ease of Doing Business etc. Traffic reduction due to the pandemic was the only exception.

1. Traffic

The Port handled cargo traffic of 31.79 MMT against the previous year's achievement of 34.34 MMT. But on most other parameters we fared well as can be seen below.

Parameter	Unit	FY 2019-20	FY 2020-21
Avg.Turn Around Time	Hours	48.24	46.08
Avg.Pre-berth detention	Hours	17.52	13.44
Avg. Ship Berth-day Output	Tonnes	15056	15696
Coastal Tonnage	MTPA	9.00	10.65

DPE Facility:

Hon'ble Minister for Ports, Shipping and Waterways inaugurated the DPE facility in October 2020 which is operated by CWC and is seeing good traffic.

Record Performance/Achievements during FY 2020-21:

VOC Port created several **new records** this year:

- On 12.06.2020, V.O.Chidambaranar Port created a new record by handling 1,89,395 Tonnes of Cargo in a single day surpassing the earlier single day record of 1,80,597 Tonnes on 26.07.2019.
- V.O.Chidambaranar Port Trust created a new record by handling 5,628 TEUs of Container in a single day on 31.08.2020 surpassing the previous Single Day record of 4,524 TEUs on 25.08.2019.
- On 21.09.2020, V.O.Chidambaranar Port handled longest windmill blades of length 74.90 metres surpassing the previous longest windmill blade handling of 72.40 metres on 26.05.2020.
- On 27.10.2020, the Port created a new record by unloading 56,687 Tonnes of Coal in 24 hours at Berth No.9 from the vessel 'M.V. Ocean Dream', surpassing the earlier record of 55,785 tonnes of Coal handled at Berth No.9 from the vessel 'MV. Myrsini' on 19.06.2020.
- On 10.01.2021, V.O. Chidambaranar Port created a new record by handling 4,413
 TEUs of containers from a single vessel bettering the previous record of 3,979
 TEUs of containers handled from a single vessel on 10.02.2018.

- During March, 2021, the Port handled 81,013 TEUs of Containers surpassing the
 previous highest performance of 80,474 TEUs of containers handled during the
 month of August, 2019, which is the highest number of TEUs handled by the
 Container Terminals in a single month so far at this Port.
- The Port handled 2,11,944 TEUs of Coastal containers during the current financial year 2020-21 surpassing the previous record of 1,78,030 TEUs of Coastal containers during financial year 2018-19.
- The Port handled 10.65 MMT of Coastal cargoes handled during FY 2020-21 surpassing the previous record traffic of 10.27 MMT of Coastal cargo handled during FY 2018-19, which is the highest ever Coastal volume handled in a year so far at this Port.

2. Financial Performance

Port earned a total income of ₹ 603.21 crores during 2020-21 as against ₹ 636.54 Crores during the previous year, falling only by 5.24% though traffic fell by 11.88%. Operating surplus for the year 2020-21 was ₹ 321.62 crores and the net surplus after tax for the year 2020-21 was ₹ 109.53 crores. We were able to reduce expenditure by 10.34% due to many steps that we took including:

- Savings of 1.77 crores per annum through reduction of 40.44% in the purchase cost of medicines by changing the procurement methodology;
- Reduction in manpower out-sourcing advertisement charges from about 9-12% to around 2%.

Financial performance for the years 2019-20 & 2020-21 are given below:

SN	Parameter	FY 2019-20 ₹ Crores	FY 2020-21 ₹ Crores
1	Total Income	636.54	603.21
2	Operating Income	582.90	549.52
3	Operating Expenditure	254.19	227.90
4	Operating surplus	328.71	321.62
5	Net Surplus after tax	135.23	109.53

Continuous follow-up with C&AG Audit has resulted in dropping of all pending Audit Paras from 2014-15 to 2017-18 of (a total of 151 paras)

3. Productivity parameters

The operating ratio of 41.47% is among the best in the Major Ports.

	Productivity and Efficiency parameters				
SN Parameter		FY 2019-20	FY 2020-21	Growth%	
1	Operating Ratio	43.61%	41.47%	(-) 4.90%	
2	Revenue per Tonne (In ₹)	161.57	172.86	6.99%	
3	Cost per Tonne (In ₹)	70.46	71.69	1.74%	
4	Profit Per Tonne (In ₹)	91.11	101.17	11.04%	
5	Revenue Per Employee (₹ In Lacs)	91.99	97.61	6.11%	

4. Projects

The port had spent close to ₹ 600 crore over the last few years on several projects many of which had vital missing links and gaps leading to zero revenues on these investments. We identified these missing links and initiated action to ensure that the gaps are filled and these start generating revenue. Potential business partners to operate/utilise these berths have also been identified.

New Projects: Initiation and Completion

- Port has initiated proposals for two Public Private Partnership projects:
 Conversion of 9th berth as container terminal at an estimated cost of
 ₹ 434.17crore and Mechanisation of NCB-III for handling dry bulk cargo at an
 estimated cost of ₹ 356.39 crore. Tender process is underway for the former.
- Port has completed the process of installing 'Drive through Container scanner' at a cost of ₹46.26 crore.
- Port has also started revamping the 'Fixed Fire fighting System' at the oil jetty at cost of ₹18.79 crore.
- The widening of Bridge across Korampallam surplus course and approach Road was completed at a cost of ₹ 41.55 crore and inaugurated by the Hon'ble Prime Minister in February 2021.

5. Green Port Initiatives

In order to become an integrated Green Energy Port, we took the following steps:

- We have installed a 300KW Roof top solar power plant & work awarded for another 140KW through TEDA and installation of another 300 KW roof top solar proposed.
 Works for installing 5 MW ground based solar power plant at a cost of ₹ 25 crore are in progress. Hon'ble Prime Minister laid foundation stone for the work.
- We also initiated action through NIWE, installed a met mast (100m) for study of wind potential and it enabled us generate data and we have now envisaged a 3 MW wind turbine for power generation. We are also working with NLC and PTC to set up wind power plants of 100MW on PPP basis.
- We also signed agreement with M/s. EESL for supply of 3 e-cars in the first phase: the first port to do so.
- Energy Consumption has been substantially reduced by replacement of conventional lighting by LED lights throughout the Port area.

6. CEU Smart Port Employment and Economic Development Zone (SPEEDZ)

Port led industrialization is vital for VOCPT since we have a very limited hinterland. We have been able to attract Industries to our CEU (SPEEDZ). This year we have received many offers requesting allotment and we are in talks with industries to finalize projects (including petroleum, oil, paper and cement) on another 1000 acres with MGT commitments of 10 MMT annually. These projects will be game changers propelling the port to a different league in the coming years. These efforts will receive a further fillip when the new LPG is approved

7. Covid pandemic response

We were among the first few organizations to create SOPs for dealing with Covid through close interaction with State and District authorities, the PHO and the port user community/ stake holders. Apart from measures to deal with vessels and crew coming from affected countries we also took steps to create necessary facilities and infrastructure at the berths as well as in the township and Hospital for quarantine, separate triage etc. Similarly due to liaison with the local authorities we have been able to have smooth Port operations and transit of cargo even after the lock downs were declared.

Samudra Setu

We received a total of 2271 stranded passengers arriving on four voyages from Maldives, Colombo, Iran etc. and coordinated with the local Administration to ensure their safe movement to their destinations.

· Sign on and sign off crew:

A total of 1303 seafarers were signed on and 1247 signed off at VOC Port due to the restrictions imposed by covid.

8. Digital Initiatives

VOC Port has completely gone digital by setting up cloud-based ERP and POS systems, E-office for managing files and an e-payments portal. We are using CPP portal for e-tendering apart from digitisation of more than 29 lakh records including board notes and service registers. 127 Purchase orders were placed through GeM portal for a total Value of ₹1.97 crores as on 31.03.2021.

9. Maritime India Summit 2021

As part of MIS 2021 VOC port signed MOUs worth ₹ 28,246 crore with a total of 44 different organizations. These ranged from industrial investments to digital initiatives and research collaboration.

We, at VOC Port Trust look forward to keep up the growth momentum in the coming years to realize the Port's vision of becoming the 'preferred Indian Port' with Smart, Speedy, Sustainable & Safe Operations as envisaged in the Hon'ble Prime Minister's 'Maritime India Vision 2030'. We will continue to enable economic activity in the hinterland duly delivering our services to all our valued stakeholders & customers.

On the eve of the 75^{th} anniversary of Independence, our greetings to all our stakeholders, customers & well-wishers!

T.K.RAMACHANDRAN, IAS., CHAIRMAN

BOARD OF TRUSTEES OF V.O.CHIDAMBARANAR PORT TRUST FOR THE PERIOD OF 2020-21 FROM 01.04.2020 to 31.03.2021

Shri.T.K.Ramachandran I.A.S 1.

: Chairman

Shri. Bimal Kumar Jha 2.

: Deputy Chairman

3. Kailash Kumar Aggarwal, : Ministry of Shipping (Till July, 2020)

Joint Secretary

Vikram Singh, Joint Secretary : Ministry of Shipping (From August, 2020)

4. DIG Arvind Sharma, **Commanding Officer** : Indian Coast Guard, Tuticorin.

5. C.GopiKrishna,

Surveyor

: Mercantile Marine Department.

Shri N.Sreekumar, IRTS, 6.

Chief Freight Transportation Manager

: Indian Railways (Till Dec, 2020)

Shri. I.JeyaKumar, IRTS

Chief Freight Transportation Manager

: Indian Railways (From Jan, 2021)

Shri. Anil, IRS, 7.

Commissioner

: Customs (Till July 2020)

Shri.Dinesh K Chakravarthy, IRS,

Commissioner

: Customs (From August 2020)

Capt. Aashish Kumar Sharma 8.

Commanding Officer,

INS Kattabomman

: Indian Navy

9. Shri. Karthik, I.A.S, Addl.Chief Secretary,

Government of Tamilnadu

: Highways & Minor Ports Department

10. Hemanth Kumar, IFS, Deputy Director General of

Forest (c)

: Ministry of Environment, Forest

& Climate Change

11. Shri R.Rusel

: Representing Labour

12. Shri.P.Sankaralingam

: Representing Labour



PRINCIPAL OFFICERS OF V.O.C PORT TRUST DURING 2020-2021

1. Shri. T.K.Ramachandran, I.A.S: Chairman

2. Shri. Bimal Kumar Jha : Deputy Chairman

3. Shri. Ravindra Babu, IRSME : Chief Vigilance Officer

(Additional charge)

4. Smt. S. Shanthi : Financial Adviser &

Chief Accounts Officer (Till August, 2020)

5. Shri.Surash Babu : Chief Mechanical Engineer

6. Shri.Girish P. Naik : Secretary

7. Shri.K.Ravi Kumar : Chief Engineer

8. Capt. Pravin Kumar Singh : Deputy Conservator

9. Shri. R. Prabakar : Traffic Manager

10. Smt. Dr. Purnima Viraj G Purohit: Chief Medical Officer

(Till December 2020)

CONTENTS

SI.No.	I.No. Description	
PART I		
1.	Origin and Development of Port at Tuticorin	1
2.	Significant Development of the Port	3
3.	Traffic Performance of the Port since Inception	7
4.	Citizen Charter	8
5.	Quality Management System	9
6.	Environment Management System	9
7.	ISPS	9
8.	Work Environment	9
9.	Implementation of Reservation Policy	10
10.	Redressal of Public Grievances	11
11.	CSR – Activities	11
PART- II		
1.	Board of Trustees and Board Meetings	13
2.	Report on Traffic Performance	13
3.	Report on Financial Performance	26
4.	Report on Development Projects	30
	Comparison of Capital Expenditure	30
	ii. Capital Expenditure	30
5.	Committees	31
6.	Manpower	33
7.	Training	34
8.	Implementation of Official Language Policy and Programmes	34
9.	Port Safety	34
10.	Port Fire Service	34
11.	Port Maintenance	35
12.	Port Meteorological Observatory	35
13.	Port Medical Services	36
14.	Welfare measures	37
15.	Industrial Relations	41
16.	Port Security	41
17.	Significant Events	42
18.	Shipping Operations	42

1.	Balance Sheet as at 31.03.2021	43
2.	Schedules to the Balance Sheet	
	Schedule – 1 Reserves and Surpluses	46
	Schedule – 2 Secured Loan	47
	Schedule – 3 Fixed/Capital Assets	48
	Schedule – 4 Investments (Port)	49
	Schedule – 4-A Cash and Bank Balance	52
	Schedule – 5 Deferred Tax Liability	53
3.	Profit & Loss Account	54
4.	Profit & Loss Account	
	Schedule – 6 Income from Cargo handling & Storage Charges	55
	Schedule – 7 Income from Port and Dock Charges	58
	Schedule – 8 Income from Railway Activity	55
	Schedule – 9 Income from Estate Rental	5
	Schedule – 10 Expenditure on Cargo Handling & Storage	56
	Schedule – 11 Expenditure on Port and Dock facilities for Shipping	56
	Schedule – 12 Expenditure on Railway Activity	56
	Schedule – 13 Expenditure on Rentable Lands and Buildings	56
	Schedule – 14 Expenditure on Management and General Administration	56
	Schedule – 15 Finance and Miscellaneous income	57
	Schedule – 16 Finance and Miscellaneous expenditure	57
5.	Significant Accounting Policies	59
6.	Notes to Accounts of the Port for the Financial year 2020 – 21	6
7.	Cases filed against Port and Pending before various forums	66
	Tax Demands	68
	Appeals filed by M/s. PSA Sical	72
8.	Notes to Profit and Loss Accounts	73
9.	Audit Report & Action Taken Notes	75
PAF	RT – IV	
1.	Vital Port Statistics	89
2.	Traffic handled according to principal commodities	98
3.	Flag wise distribution of cargo handled	96
4.	Distribution of export cargo handled according to destination	100
5.	Distribution of import cargo handled according to origin	101
6.	Number and Type of containers handled 2020 – 21	103
7.	Number & size of ships called at V.O.C.Port	104
8.	Performance of cargo ships	105
9.	Distribution of pre – berthing detention according to reasons 2020-21	106

10.	Distribution of non – working time at along side berths according to reasons 2020-21	107
11.	Berth occupancy 2020-21	109
12.	Container cargo and tare weight of containers – 2020-21	110
13.	Availability of cargo handling equipments – 2020-21	111
14.	Utilisation of cargo handling equipments– 2020-21	112
15.	Availability and utilization of floating crafts— 2020-21	113
16.	Performance of Dredger	115
17.	Shore Labour Productivity for the year 2020-21	116
18.	Shore labour productivity for the year 2020-21	117
19.	Commodity – wise export cargo received by different modes of transport	118
20.	Commodity – wise import cargo despatched by different modes of transport	119
21.	Employment at Port / CHD as on 31.03.2021	120
22.	Particulars of Accidents- 2020-21	120
23.	Financial Indicators - 2020 - 21	121
24.	Staff Strength as on 31.03. 2021	122
25.	SC/ST reservation as on 31.03. 2021	123
26.	Particulars of strike/Stoppage of work and mandays lost in 2020-21	123
27.	Particulars of Salaries and earnings per employee in 2020-21	124
28.	Port employees quarters as on 31.3.2021	125
29.	Additional schedule to Profit & Loss Account	126
30.	V.O. Chidambaranar Port Trust Employees General Provident Fund Trust - Income	
	& Expenditure for the year ending 31st March, 2021	128
31.	V.O. Chidambaranar Port Trust Employees General Provident Fund Trust	129
	Balance Sheet for the year ending 31st March, 2021	
32.	V.O. Chidambaranar Port Trust Gratuity Trust Income & Expenditure for the year	
	ending 31 st March 2021	130
33.	V.O. Chidambaranar Port Trust Employees Gratuity Fund Trust	
	Balance Sheet for the year ending 31 st March, 2021	131
34.	V.O. Chidambaranar Port Trust Employees Pension fund Trust	
	Income & Expenditure for the year ending 31st March 2021	132
35.	V.O. Chidambaranar Port Trust Employees Pension fund Trust	
	Balance Sheet for the year ending 31 st March, 2021	133
36.	V.O. Chidambaranar Port HBA Liquidation fund Trust	
	Expenditure for the year ending 31st March 2021	134
37.	V.O. Chidambaranar Port HBA Liquidation Fund	135
	Balance Sheet for the year ending 31 st March, 2021	
38.	Capital Plan works in progress 2020-21	136
39.	Capital Non Plan works in progress during 2020-21	137
40.	Capital Plan Works Completed/commissioned during 2020-21	138
41.	Capital Non Plan Works Completed/commissioned during 2020-21	138
42.	Green Port Initiative (Mechanical)	139
43	PPP Projects 2020-21 (Mechanical)	139





V.O.CHIDAMBARANAR PORT TRUST



PART - I ORIGIN AND DEVELOPMENT OF PORT

ORIGIN AND DEVELOPMENT OF PORT AT TUTICORIN

1.1 INTRODUCTION

The growth of economy and social improvement of a Nation depends on the development of the Ports in the Country. Ports are the bedrock of the economic development of a Country. They act as a centre for exchange of culture, language and acts as a bridge among the Nations, by facilitating economic co-operation. They also act as an elixir for solving the food scarcity and poverty alleviation. They are the catalysts for growth and facilitates increase in foreign exchange earnings.

1.2 HISTORY OF TUTICORIN

In Literature, the earliest mention has been made in 88 AD in Greek work "Periuplus of the Erythrean Sea". In AD 124, the earliest reference was made by Ptolemy who has observed —'Country of Kareoi, in the Kolkhic Gulf, where there is a pearl fishery, Sosikourai and Kolkhoi and emporium at the mouth of the river Solan". There is little doubt that Ptolemy's Sosikuorai is no other place than Tuticorin. From AD 200 to AD 1000, no records pertaining to Tuticorin are available. However, the Tamil Literature of the period, Periyapuranam mention the pearls but ignore the source. James Harnell in his report to the Govt. of Madras has highlighted the Indian Pearl Fisheries of the Gulf of Mannar discussed about Tuticorin. Although in Tamilnadu, there is a mention of Ports like Korkai, Puhar etc., Tamil literature and historical records have highlighted the Pearl Fisheries of Tuticorin and Trading in Pearls. The 7th to 9th Century AD were ruled by Pandya Kings and 10 to 12 Century AD was ruled by Chola Kings. There is a mention that there was a well guarded and natural Harbour where ships could anchor in safety in Tuticorin. Portuguese, Dutch and British ruled India in different time frame. Portuguese sailed into Tuticorin in 1532. In 1649, Dutch captured Tuticorin. Many European visitors particularly English travelers have meticulously recorded their impression of Tuticorin in 17th Century. The impression recorded by Philip Baldaeus, an English missionary, who visited Tuticorin in 1675 are graphic and valuable. The lucrative pearl fishery that flourished under the Dutch is vouchsafed by Jean De Lacome. The English East India Company took over the administration of Tuticorin and its other dependent cities like Kayalpattinam, Punnakayal, Manapad etc. on the 1st June 1825.

1.3 ROLE OF TUTICORIN IN INDIA'S INDEPENDENCE

Tuticorin become the citadel of freedom struggle in the early years of 20th Century. V.O.Chidambaram sowed the seeds of Nationalism and independence with the doctrine of Swadesism and boycott. After undergoing ordeals and struggle, he was able to launch the First



Swadeshi Navigation Company in 1907. The Swadeshi vessels S.S.Galia and S.S.Lavo were operated between Tuticorin and Colombo. Launching of Swadeshi ship despite adverse environment was an important milestone in freedom struggle. Patriots like Subramania Siva and Vanchi lyer have helped V.O.Chidambaram in spreading the seeds of Indian Freedom to gain independence from the clutches of the colonial rule. Thus, Tuticorin played a significant role in the Independence struggle initiated by Mahatma Gandhiji.

1.4 HISTORY OF TUTICORIN OLD PORT

In 1842, a Light House was constructed in Tuticorin. Construction of a Light House was one of the important milestones for development of Tuticorin Harbour. The planned development of Tuticorin started in 1868. A pier at a cost of Rs.1,200/- was constructed initially. In 1873, Earl Buckingham, during his visit to Tuticorin ordered for strengthening of the pier. In 1887, the 100m pier was doubled. Subsequently, rails were laid to link Tuticorin Port with Railway Station. In 1894, wooden piers were replaced by steel structure. In 1895, reclamation of the area was undertaken at a cost of Rs.2 lakhs and a Port was built. In 1899, the railway lines were extended upto the Pier in Tuticorin Port.

1.5 HISTORY OF TUTICORIN NEW PORT

The proposal to construct a deep sea harbour at Tuticorin was first thought of in 1914; though it was not pursued due to the outbreak of first world war. The first proposal was by Sir Wolfe Lyster Barry and Partners to examine the Prospects of development of the Port. This was followed by Bristow project in 1920 and Palmer Committee Scheme. It was dropped due to financial crisis. In 1924, Tuticorin Port Trust Act was passed by the Madras Legislature. In 1929, Sir Bristow prepared the estimate at Rs.120 lakhs for this scheme and Rs.160 lakhs for Palmer Committee Scheme. Due to financial constraints again the scheme was abandoned.

In 1954, the Govt. of India appointed Chatterjee to examine the development of Tuticorin Port. He gave a proposal at an estimated cost of Rs.4.5 crores. In the meanwhile, a committee was constituted under the Chairmanship of Sir Ramasamy Mudaliar to examine linking up the development of Tuticorin with the feasibility of connecting the Palk Strait with the Gulf of Mannar at a cost of Rs.9.62 crores. In 1958, Tuticorin Port Development Council was constituted consisting of local leaders, business people as members. The committee appraised Pandit Jawaharlal Nehru and Chairman of the Planning Commission as well as Central and State leaders. Pandit Nehru after patient hearing, passed the Tuticorin Harbour Project at a cost of Rs.10.27 crores for 30 ft. Harbour with four alongside berths. Based on that, M/s.Madhurani and Chacko Committee recommended for development of Tuticorin Port. In 1964, Prime Minister Lal Bahadur Shastri inaugurated the construction work of New Port. In 1974, oil mooring was installed. In 1975, VOC



Berths No. 1 & 2 were commissioned and in December 1976, VOC berths No.3 & 4 were commissioned. The next important landmark was the integration of the erstwhile anchorage Port and Tuticorin New Harbour into an integrated Port Trust under the Major Port Trusts Act, 1963 w.e.f. 1st April, 1979. Subsequently a number of developmental activities took place matching the spectacular increase in the rate of growth of time.

1.6 Significant Development of the Port

Period	Event
11.07.1974	Declaration of Tuticorin Port as a Major Port
13.07.1974	Commissioning of oil mooring berth
02.12.1975	Commissioning of first two along side berths (V.O.C. 1 & 2)
31.12.1976	Commissioning of next two along side berths (V.O.C. 3 & 4)
31.12.1979	Commissioning of the Port Trust Board
26.04.1980	Commissioning of Oil Jetty
01.03.1983	Commissioning of Coal Jetty - 1
09.05.1983	Commissioning of 5th along side berth (A.B.I)
01.01.1984	Commissioning of 6th along side berth (A.B.II)
27.02.1995	Commissioning of Coal Jetty - II
12.03.1996	Certification of ISO 9002
12.10.1996	Introduction of Night Navigation
15.07.1998	Licensing out Berth No. 7 to M/s. PSA SICAL
05.09.1998	Commissioning of 7th Berth
10.05.1999	Commissioning of Shallow Draught Berth
05.11.1999	Completion of Dredging in Harbour Basin (11.90 M) and approach
	Channel (12.50 M)
21.12.1999	Function as a World standard container terminal
17.10.2001	Introduction of Main line service to U.S
02.02.2002	Commissioning of Berth No. 8
23.04.2003	Switch over to ISO 9001 : 2001 standards
11.07.2003	Entering 30 year of existence as a Major Port
16.07.2003	Introduction of direct main line service to Europe



24.09.2003	Completion of dredging dock basin in front of berth No. 8
26.12.2003	Inclusion of our Port in Western Circuit of cruise tourism
10.07.2004	Silver Jubilee celebration
16.09.2005	ISO 14001: 2004 Certificate of approval
14.07.2008	Commissioning of berth No. 9
01.07.2010	Inauguration of Replaced Wharf Crane in VOC Berth
	Concession Agreement signed with M/s. Tuticorin Coal Terminal Ltd.,
	for Development of North Cargo Berth - II for handling bulk Cargoes
11.09.2010	Cargoes on DBFOT mode
11.09.2010	Concession Agreement signed for NCB - II with ABG - LDA
	Bulk handling India Pvt. Ltd.
30.12.2010	Inauguration of Capital Dredging
24.01.2011	Inauguration of construction of North Cargo berth II
11.02.2011	Name Changes as V.O.Chidambaranar Port Trust
06.03.2011	Inauguration of Passenger Terminal
13.06.2011	Launching of passenger ferry services - Tuticorin Colombo
27.07.2011	Merger of Cargo Handling Labour Pool with
	V.O.Chidambaranar Port Trust.
29.03.2012	Capital Dredging work completed
15.03.2014	Taken over of VTMS by Port
24.03.2014	Up-gradation of Mechanical Handling Infrastructure at VOCPT Berths
×	(I to VI & IX) on BOO basis for a period of 10 years - commencement of operation
11.05.2014	Commencement of temporary operation at Berth No.8 using HMC's
01.10.2014	M/s. NTPL commenced the Commercial Operation of
	North Cargo Berth.
19.01.2015	Issue of Work order for dredging infront of NCB - II and 2 Nos
	Shallow Draught Berth.
15.02.2015	Grant of licence for deployment of 2 Nos. of floating cranes at VOCPT water limits for a period of 10 years for handling the Cargo in vessels at Anchorage



12.08.2015	Radiological Detection Equipment installed at the Port Entry Gates including the gate at extension Port (Zone B)
13.08.2015	100 KW Grid Connected Solar Power Plant Commissioned at Administrative Building
26.10.2015	Dredging infront of NCB II & 2 Nos of Shallow Draught berth completed
15.06.2016	Commencement of work for appointment of EPC contractor for Design, Construction and Maintenance of Truck Parking Terminal at the Port land opposite to Fisheries College.
23.06.2016	Commencement of work for construction of dedicated berth for handling Coastal Cargo at VOCPT
11.07.2016	500 KVA shore power supply facility for providing Shore supply to Vessels has been commissioned under Green Port Initiative.
21.09.2016	Mechanization of Cargo evacuation from 9th berth commencement of operation
03.11.2016	Commencement of work for integrated drainage system in Port area.
10.11.2016	2 Nos of Road Sweeping Machine have been put into operation as a Green Port Initiative
29.11.2016	400 KW Roof top Solar power Plant commissioned.
23.01.2017	Commencement of work for construction of New Shopping Complex near Port Colony area
01.02.2017	Commencement of work for re surfacing and widening the existing road from TTPS roundana to IOC road at VOCPT
31.03.2017	MOU Signed with M/s. Imcola Crane Company Ltd to deploy one No. additional HMC of 124 T Capacity
28.04.2017	Commencement of work for construction of NCB-III under EPC basis
02.01.2018	Agreement signed with VJR Port Terminal for development of Shallow Draught Berth for handling construction material under PPP mode
03.01.2018	One number of additional 124T harbor mobile crane commissioned
22.01.2018	Commencement of Work for upgradation of Coal Jetty – I & II
24.03.2018	Commencement of dredging in front of Coastal Cargo Berth.
15.04.2018	Shri.Pon Radhakrishnan, Hon'ble Union Minister of State for Finance and Shipping Govt.of India laid the foundation stone for construction of net weaving hall at Mutharayar Colony, Threspuram, Tuticorin.



03.05.2018	Won the "Roll of Honour 2017 award" from Tamilnadu Energy Development Agency, Chennai for installation of 500 KW Roof top Solar Power Projects.
09.05.2018	Commissioned the CCTV Control Centre at South Police Station, Tuticorin.
25.06.2018	Inaugurated the PradhanMantri Bharatiya Janaushadhi Pariyojana (PMBJP) Medical Store.
31.08.2018	Newly constructed berth was declared as Repair Berth on exclusively for facilitating vessel repairing.
30.11.2018	Vigilance Awareness Week, 2018 valedictory Function
12.12.2018	A mainline container Vessel M.V. WAH HAI 510 with an LOA of 268.8 meters was handled first time in the VOCPT
31.12.2018	Declaration of 14.2 m draft vessels in front of berth 8 th & 9th Berths
21.04.2019	Completion of Upgradation work of Coal Jetty I as a part of Upgradation of CJ I & II at a value of Rs. 97.76 Crores through M/s. SYS-EMAJAY
10.06.2019	An Memorandum of Understanding (MoU) was signed with Central Warehousing Corporation (CWC) for facilitating Direct Port Entry (DPE) of esealed Factory stuffed Export Container to V.O. Chidambaranar Port, Tuticorin under 'Ease of Doing Business'.
25.10.2019	V.O. Chidambaranar Port has bagged National Award for Excellence in Cost Management for the year 2018, from 'The Institute of Cost Accountants of India' under the category "Transportation and Logistics".
06.03.2020	Work order issued to M/s. SECI for carrying out PMC Services of the project namely, Design, Engineering, supply, construction, errection, testing and Commissioning of 5 MW (AC) grid connected ground based Solar PV Power plant along with 10 years plant O&M.
27.10.2020	Hon'ble Union Minister, Ministry of Ports, Shipping & Waterways (Independent Charge) inaugurated 'Direct Port Entry Facility' at VOC Port developed by partnering with Central Warehousing Corporation'.
25.02.2021	Hon'ble Prime Minister of India dedicated the 8 laning of korampallam bridge and rail over bridge' to the Nation.



1.7 TRAFFIC PERFORMANCE OF PORT SINCE INCEPTION

The traffic performance of VOC Port Trust since Inception is given below:

The traine periori	lance of VOC Fort Hust sir	ice inception is given be
Year	Cargo Traffic (in Lakh Tonnes)	Container Traffic (in TEUS)
1974-75	10.35	
1975-76	13.65	
1976-77	15.50	
1977-78	14.87	
1978-79	17.03	
1979-80	24.11	121
1980-81	26.31	9295
1981-82	27.06	5343
1982-83	32.29	718
1983-84	35.48	1072
1984-85	37.74	1233
1985-86	42.25	3186
1986-87	41.46	7192
1987-88	42.85	8038
1988-89	51.40	8782
1989-90	53.23	14115
1990-91	50.73	20206
1991-92	58.68	33776
1992-93	62.15	35010
1993-94	67.80	48110
1994-95	80.40	57000
1995-96	92.86	68619
1996-97	91.74	88769
1997-98	99.73	102464
1998-99	101.50	99512
1999-00	99.93	136612
2000-01	122.84	156978
2001-02	130.17	213509
2002-03	132.94	212925
2003-04	136.78	253880
2004-05	158.11	307310
2005-06	171.39	321060
2006-07	180.01	377102
2007-08	214.80	450398
2008-09	220.11	438548
2009-10	237.87	439948
2010-11	257.27	467752
2011-12	281.05	477096



2012-13	282.60	475599
2013-14	286.42	507735
2014-15	324.14	559727
2015-16	368.49	611714
2016-17	384.63	642103
2017-18	365.83	697631
2018-19	343.42	739246
2019-20	360.76	803719
2020-21	317.90	762279

2.0 CITIZEN CHARTER

2.1 Vision

 To become a pioneer in providing quality and efficient cargo handling facility in South India and its Hinterland.

2.2 Mission

- To be the preferred distribution hub of India
- To provide efficient seaport logistic for providing best value to our customers
- To augment capacity by developing international standard Port infrastructure and installing
 State-of-the-Art handling equipments
- To ensure quick turn-around of vessels by providing facilities, up gradation of equipments for efficient handling of cargo.

2.3 Values

- A. Total satisfaction of customer.
- B. Partnership with stakeholders.
- C. Commitment to Quality and Team Work.
- D. Fairness, Accountability and transparency in work.
- E. Consideration for social and natural environment.
- F. Value addition through productivity, safety and security.
- G. Considering the vision, mission and values, to provide efficient seaport and logistics service to best value of the customers and Results Frame work Document was prepared to achieve the targets in the heads of following heads as per Ministry of Ports, Shipping and Waterways guidelines.
 - To augment capacity of the Port by developing International Standard Infrastructure and installation of modern equipment.
 - To improve the draught in-front of the berths to handle bigger size vessels according to the requirement.



- To provide efficient, prompt, safe and timely service to the trade at the optimum cost.
- To enhance road and rail facility to improve speedy and safe evacuation of cargo facility.
- Continuously improve the services to meet the expectations of the Port Users, Trade,
 Employees, Pensioners and the Society by improving the Corporate Social Responsibility.
- To provide cost-effective operations through deep draft berths, highly mechanized and dedicated cargo handling facility.
- To improve the green cover in the Port Premises to maintain eco-friendly environment.

3. Quality Management System (ISO 9001-2015) Quality Policy

"To ensure customer satisfaction through continual improvement of facilities and services for maritime trade at optimum cost"

4. Environmental Management System (ISO 14001 : 2015)

Environmental Policy

Port is committed to practice Pollution Prevention and Environmental Safety in its activities through implementation of Environmental Management System for Continual Improvement and Legal Compliance.

5. ISPS Security Policy

V.O.Chidambaranar Port Trust is committed to provide a safe and secure working environment to all its employees, Port Users, Ships and its personnel. This will be achieved by establishing and maintaining the required security measures to prevent unlawful acts against people, cargo and marine assets.

6. Work Environment

The Port Management has provided good work environment like proper ventilation at place of work, drinking water facilities, canteen, restroom, adequate lighting facilities, ambulance, first aid and personal protection equipments for operational Employees and Workers. Equipments safety is ensured by carrying out preventive maintenance promptly. The working area is kept clean. Adequate pollution control measures are taken up. Ambient air quality is measured 24x7 in four locations namely Administration office, Check Post-I, Green gate and Red gate.



7. Implementation of Right to information Act, 2005

RTI Act is implemented from October, 2005 as per the directions of the Ministry. 7 Appellate Authorities, 7 Public Information Officers and 7 Assistant Public Information officers are appointed to deal with the representations / appeals. Office of the Public information Officer functions as a Single Window Agency to facilitate general public to obtain information under RTI Act, 2005.

During the year 2020-21, 136/7 applications/appeals have been received and 135/7 applications/appeals have been disposed off.

8. IMPLEMENTATION OF RESERVATION POLICY SALIENT FEATURES

- 1) 15% for SC and 7.5% for ST & 27% for OBC in Direct Recruitment on All India basis by open competition for Class-I to IV posts.
 - 2) 15% for SC and 7.5% for ST for promotion in respect of Class I to Class IV posts.
- 3) 19% for SC and 1% for ST for Direct Recruitment on a Local or Regional basis for Tamil Nadu for Class III & IV posts.
 - 4) 4% Physically Handicapped PH
 - a) 1% Visually Handicapped VH
 - b) 1% Hearing Handicapped HH
 - c) 1% Orthopedically Handicapped OH and
 - d) 1 % autism, intellectual disability, specific learning disability and mental illness and multiple disabilities from amongst persons under clauses (a) to (c) including deaf-blindness in the post identified for each disabilities) for promotion and Direct Recruitment.
 - 5) 10% and 20% for Ex-servicemen in Direct Recruitment in Class-III & IV posts respectively.
 - 6) 10% reservation for EWS in DR in Civil posts & services in Gol.

As per Regulation 7 of the Tuticorin Port Trust Employees (Recruitment, Seniority and Promotion) Regulations, 2008, orders issued by the Central Government from time to time for the reservation of posts under it, (whether by direct recruitment or promotion) in favour of Scheduled castes and Scheduled tribes, Ex-serviceman, Dependents of those killed in action, Physically handicapped persons and other special categories of persons, will apply mutatis mutandis to all appointments covered by Tuticorin Port Trust Employees (Recruitment, Seniority and Promotion) Regulations, 2008. In view of the above, orders of the Central Government issued from time to time with regards to reservations are being followed in this Port.

For the precise monitoring of implementation of Reservation policy in V.O.Chidambaranar Port Trust, two Officers at the level of Senior Class I officers belonging to reserved community have



been nominated as Liaison Officers, one for SC/ST and another for OBC. The Liaison Officers are periodically inspecting the Registers maintained for the Post based roster points and an officer from the reserved community is included in the committee for filling up of the posts under Direct recruitments and Departmental Promotions.

9. REDRESSAL OF PUBLIC GRIEVANCES:

In compliance with the direction from Ministry of Shipping, for strengthening the Public Grievance Redressal Machinery, Chairman, V.O.Chidambaranar Port Trust had appointed the Secretary of the Port Trust as Director for redressal of grievances on 7.12.2005. The details of Director of Grievances are furnished below:

Secretary (Director of Public Grievances)

V.O.Chidambaranar Port Trust.

Harbour Estate, Tuticorin – 628 004

Ph: (Off) 0461-2352232 Fax: 0461- 2352301

e.mail:secretary@vocport.gov.in

The above details were sent to Department of Administrative Reforms & Public Grievances, Ministry of Personnel, Public Grievances and Pensions, New Delhi with a copy to Ministry of Shipping, New Delhi for information, during September, 2007 for publishing in the website called Centralized Public Grievances Redress and Monitoring System (CPGRAMS). The Portal also facilitates to receive Grievances lodged online through internet by the citizens from any geographical locations. In addition to the above, Chairman and Deputy Chairman are also sparing time in week days for redressing the grievances of persons expeditiously. Apart from meeting Chairman and Deputy Chairman, the employees and Port Users meet all Heads of Department to redress their grievances pertaining to concerned Department. For the year 2020-21, 29 grievances received under the portal and 28 replied.

10. CSR ACTIVITIES

Ministry of Shipping issued guidelines vide letter No. PD-25021/10/2011-PD-II dated: 2.12.2011 on Corporate Social Responsibility (CSR) for Major Ports to identify CSR activities for every financial year within the allotted budget and time limits prescribed for the implementation of schemes according to the guidelines. Subsequently, Ministry of Shipping also forwarded another letter No. CD-11020/4/2013-Coord dated 14/06/2013 enclosing new guidelines on CSR and sustainability for Central Public Sector Enterprises issued by the Department of Public Enterprises vide their OM dated 12/04/2013. Further, Ministry of Shipping also forwarded new guidelines on



CSR and sustainability for Central Public Sector Enterprises with effect from 1.4.2014 in reference No.CD-11053/5/2014-Coord dated: 29.10.2014. Further, Ministry of Shipping vide letter PD-12019/1/2020-PD-VI (Coord) dated: 04.03.2020 has issued revised CSR Guidelines for its implementation.

The Port had made financial assistance to various agencies like District Administration, Thoothukudi City Municipal Corporation, NGOs and other Agencies for executing various social development works in and around Tuticorin under CSR Scheme.

CORPORATE SOCIAL RESPONSIBILITY (ALLOCATION AND APPROVED EXPENDITURE)

Rs. in Lakhs

SI.No	Details	2019-20	2020-21
1	Budget Allocation made	135.39	300.00
2	Balance B/fd from previous year	537.36	0.83
3	Amount that can be utilized (78%)	Ε,	234.00
4	TOTAL (2+3)	672.75	234.83
5	Less: Proposals Sanctioned	671.92	211.15
6	Balance C/fd (4-5)	0.83	0.64+0.60(20%)+0.06(2%)







V.O.CHIDAMBARANAR PORT TRUST



PART - II
TRAFFIC AND FINANCIAL PERFORMANCE OF THE PORT

1. BOARD OF TRUSTEES AND BOARD MEETINGS

V.O.Chidambaranar Port Trust is an Autonomous Body administered by Board of Trustees constituted under Chapter II Section 3(1) of the Major Port Trusts Act 1963 by the Central Government. The Board consists of Chairman, Deputy Chairman and Seventeen Trustees and functions under the administrative control of the Ministry of Shipping, Government of India.

Board Meetings:- Four Ordinary Meetings one Special Board Meeting of the Board of Trustees were conducted during the Financial year 2020-21.

2. REPORT ON TRAFFIC PEFORMANCE

During the current financial year 2020-21, V.O. Chidambaranar Port Trust handled cargo traffic of 317.90 lakh tonnes over the previous year cargo traffic of 360.76 lakh tonnes registering a decrease of 11.88 %. Compared with the target set by the Ministry at 367.70 lakh tonnes, this performance has a decrease of 13.54%. The Port handled 7,62,279 TEUs of Containers in the year 2020-21 as compared to previous year's container traffic at 8,03,719 TEUs., (decrease of 5.16 %.). The Imports accounted for 225.26 lakh tonnes registering a decrease of 12.75%, Exports accounted for 91.89 lakh tonnes registering a decrease of 10.34 % and bulk Transhipment accounted for 0.75 lakh tonnes compared to the previous year.

2.1 Traffic at a glance:

SI No.	DESCRIPTION	2019-20	2020-21	% VARIATION
1.	Total Cargo Handled (In Lakh Tonnes)	360.76	317.90	(-) 11.88
2.	Imports (In Lakh Tonnes)	258.19	225.26	(-) 12.75
3.	Exports (In Lakh Tonnes)	102.48	91.89	(-) 10.34
4.	Transhipment (In Lakh Tonnes)	0.09	0.75	(+) 733.33
5.	Container (In TEUs)	8,03,719	7,62,279	(-) 5.16

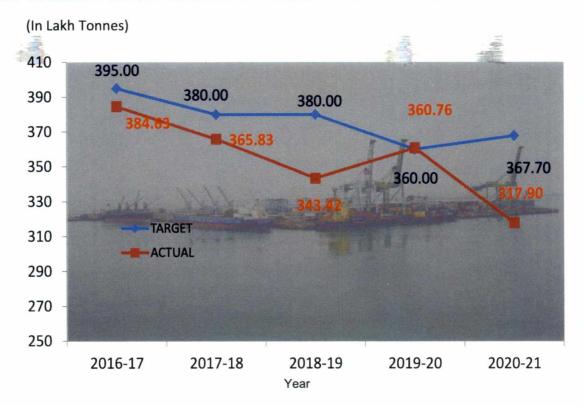


Table 2.2: Traffic handled according to Principal Commodities 2019-20 (IN MMT)


MAJOR PORTS	ACTUAL TRAFFIC		% OF VARIATION	DANIK	
WAJOR PORTS	2019-20	2020-21	AGAINST PREVIOUS YEAR	RANK	
MORMUGAO	16.017	21.953	37.06	1	
PARADIP	112.689	114.549	1.65	2	
VISAKHAPATNAM	72.722	69.843	-3.96	3	
DEENDAYAL	122.606	117.558	-4.12	4	
KOLKATA DOCK SYSTEM	17.303	15.869	-8.29	-	
HALDIA DOCK COMPLEX	46.68	45.468	-2.60	_,	
TOTAL: SMP, KOLKATA	63.983	61.337	-4.14	5	
JNPT	68.449	64.809	-5.32	6	
NEW MANGALORE	39.145	36.5	-6.76	7	
CHENNAI	46.759	43.552	-6.86	8	
COCHIN	34.038	31.503	-7.45	9	
V.O. CHIDAMBARANAR	36.076	31.79	-11.88	10	
MUMBAI	60.696	53.324	-12.15	11	
KAMARAJAR (ENNORE)	31.747	25.888	-18.46	12	
TOTAL	704.927	672.606	-4.59		



2.3 Traffic Performance from 2016-17 to 2020 - 21

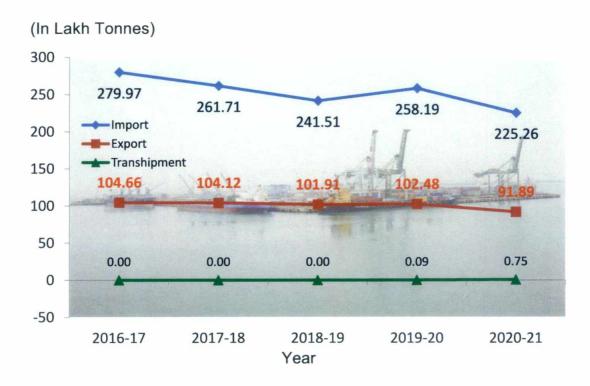


2.4 Container Traffic from 2016 - 17 to 2020 - 21



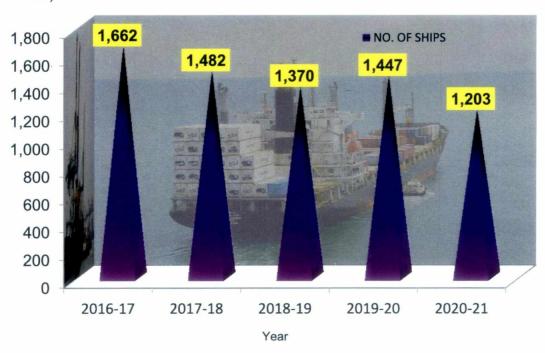


2.5 Import / Exports / Transhipment from 2016 - 17 to 2020 - 21



2.6 Ships Handled from 2016 - 17 to 2020 - 21

(In Nos)





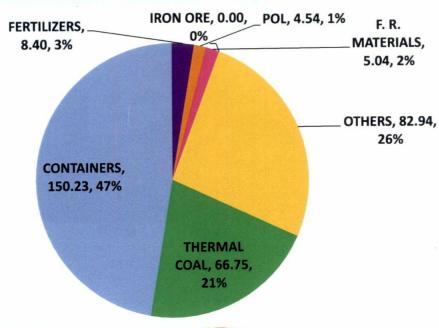
2.7 Principle commodity-wise Traffic 2020-21

(in Lakh Tonnes)

SI. No	CARGO	Actuals 2019-20	Ministry's Target 2020-21	Actuals 2020-21	Variation to Target (in %)	Variation to previous year (in %)
1	POL	5.27	6.35	4.54	(-) 28.50	(-) 13.85
2	Iron Ore	0.00	1.02	0.00	-	- H. I
3	Fertilizers	2.96	3.16	8.40	(+) 165.82	(+) 183.78
4	Fertilizers Raw Materials	5.99	5.24	5.04	(-) 3.82	(-) 15.86
5	Thermal Coal	71.90	85.37	66.75	(-) 21.81	(-) 7.16
6	Containerized Cargo	164.36	168.25	150.23	(-) 10.71	(-) 8.60
7	Other Cargo	110.28	98.31	82.94	(-) 15.63	(-) 24.79
	Total	360.76	367.70	317.90	(-) 13.54	(-) 11.88
8	Containers (In TEUs)	8,03,719	8,23,773	7,62,279	(-) 7.46	(-) 5.16

Cargo Profile of Traffic handled during 2020-21

(317.90 Lakh Tonnes)



Comparison with Target of the Ministry for 2020-21:

A decrease of 13.54% in Traffic, less than the Ministry's target of 367.70 Lakh tonnes was due to handling less volume of (i) POL 4.54 Lakh Tonnes (-) 28.50%, (ii) F.R. Materials (Dry) 5.04 Lakh Tonnes (-) 3.82%, (iii) Containerised Cargoes 150.23 Lakh Tonnes (-) 10.71 %, (iv) Thermal Coal 66.75 Lakh Tonnes (-) 21.81 % and Other cargoes 82.94 Lakh Tonnes (-) 15.63 % and higher volume of Fertilizers 8.40 Lakh Tonnes (+) 165.82 %

Comparison with Actuals in the previous year 2019-20:

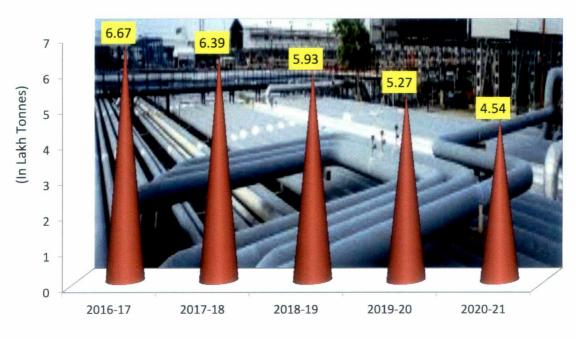
An decrease of 11.88% compared to the previous year due to handling less volume of (i) POL 4.54 Lakh Tonnes (-) 13.85%, (ii) F.R. Materials (Dry) 5.04 Lakh Tonnes (-) 15.86%, (iii) Containerised Cargoes 150.23 Lakh Tonnes (-) 8.60 %, (iv) Thermal Coal 66.75 Lakh Tonnes (-) 7.16 % and Other cargoes 82.94 Lakh Tonnes (-) 24.79 % and higher volume of Fertilizers 8.40 Lakh Tonnes (+) 183.78 %

2.8 Traffic Trend

The Trend of Traffic of the Principal Commodities for the past 5 years is given in the following Charts:-

2.8.1 Traffic in POL Products from 2016-17 to 2020-21.

(In Lakh Tonnes)

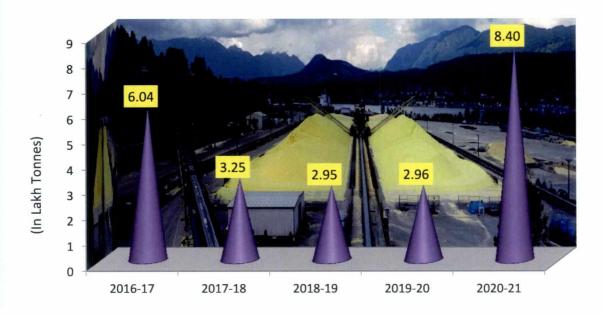


Year



2.8.2 Traffic in Fertilizer from 2016-17 to 2020-2021.

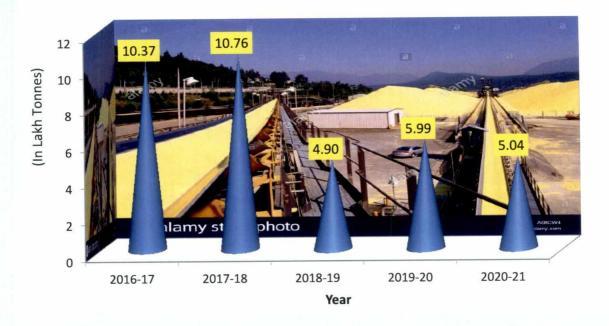
(In Lakh Tonnes)



Year

2.8.3 Traffic in Fertilizer Raw Material from 2016-17 to 2020-2021

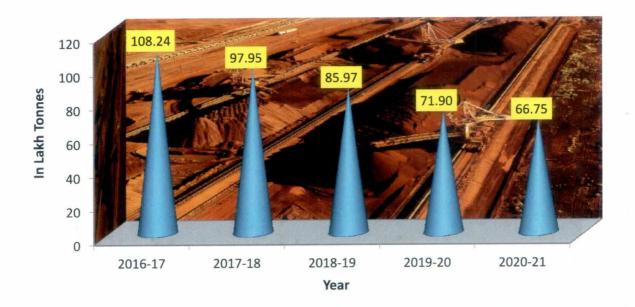
(In Lakh Tonnes)





2.8.4 Traffic in Thermal Coal from 2016-17 to 2020-21

(In Lakh Tonnes)



2.8.5 Traffic in Iron Ore from 2016-17 to 2020-21.

(In Lakh Tonnes)



Year



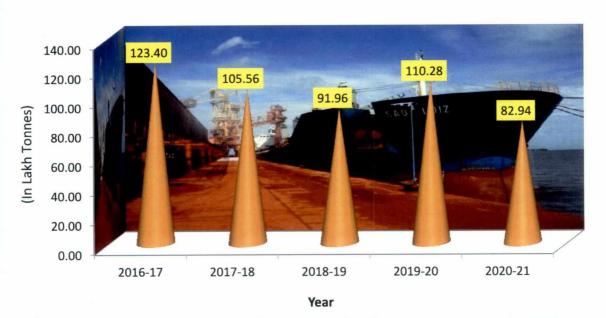
2.8.6 Traffic in Container from 2016-17 to 2020-21.

(In Lakh Tonnes)



2.8.7 Traffic in other Cargo from 2016-17 to 2020-21

(In Lakh Tonnes)





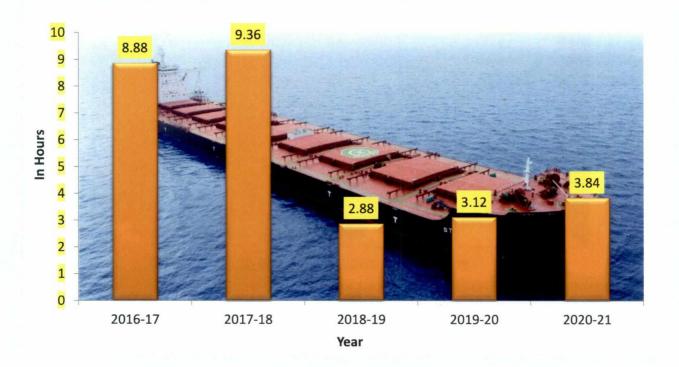
2.9 Performance Indicators:-

SI.No.	DESCRIPTION	2019-20	2020-21	% VARIATION
1	Average pre-berthing detention Time (Port Account) (in Hrs)	3.12	3.84	(+) 23.08
2	Average Turn - Round time (Port Account) (in Hrs)	41.52	41.04	(-) 1.16
3	Average Turn - Round time (Port + Nonport Account) (in Hrs)*	48.24	46.08	(-) 4.48
4	Average ship berth day output (Over all) (In Tonnes)	15,056	15,696	(+) 4.25
	a) Dry Bulk Mechanized	19,904	19,695	(-) 1.05
	b) Dry Bulk Conventional	11,362	11,504	(+) 1.25
	c) Liquid Bulk	4,474	4,685	(+) 4.72
	d) Break Bulk	1,626	1,176	(-) 27.68
	e) Containers	38,910	38,366	(-) 1.40
5	Berth Occupancy (in %)	47.74	44.02	(-) 7.79
6	Gang shift output (In Tonnes)	226.97	227.45	(+)0.21
7	Average Parcel Size (In Tonnes)	27,331	29,199	(+) 6.83

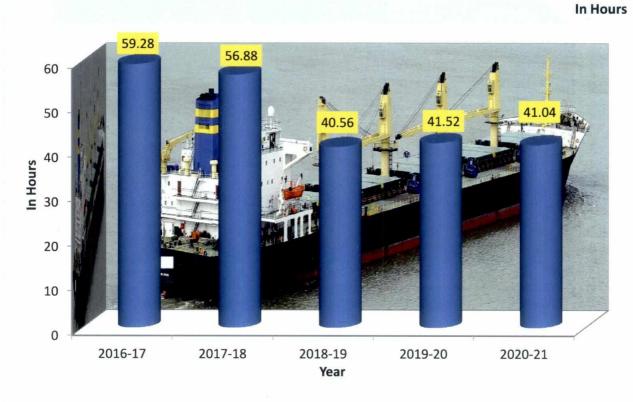
^{*} TRT is worked out from Pilot boarding to de-boarding of vessel as per MoPSW communication dated 04.02.2021



2.9.1 Average Pre – berthing detention (Port A/c) from 2016 - 17 to 2020 - 21 In Hours



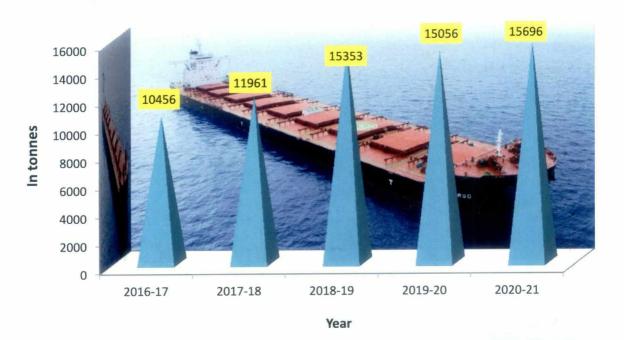
2.9.2 Average Turn- round Time (Port A/c) from 2016 - 17 to 2020 - 21





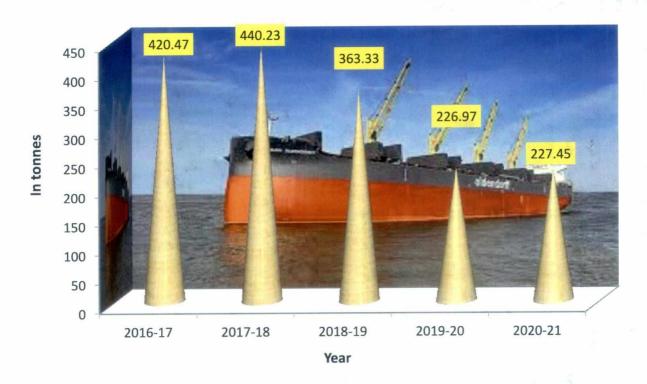
2.9.3 Average Ship Berth - day Output from 2016 - 17 to 2020 - 21

In tonnes



2.9.4 Average Gang Shift Output from 2016 - 17 to 2020 - 21

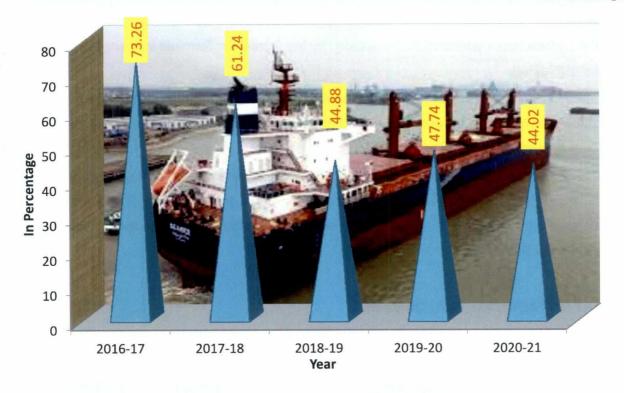
In tonnes





2.9.5 Percentage of Berth Occupancy from 2016 - 17 to 2020 - 21

In Percentage



2.10 Record Performance:

- 1) On 12.06.2020, V.O.Chidambaranar Port created a new record by handling 1,89,395 Tonnes of Cargo in a single day surpassing the earlier single day record of 1,80,597 Tonnes on 26.07.2019.
- V.O. Chidambaranar Port Trust created a new record by handling 5,628 TEUs of Container in a single day on 31.08.2020 surpassing the previous Single Day record of 4,524 TEUs on 25.08.2019.
- 3) On 21.09.2020, V.O. Chidambaranar Port handled longest wind blades of length 74.90 metres surpassing the previous longest wind blade of 72.40 metres on 26.05.2020.
- 4) On 27.10.2020, the Port created a new record by unloading 56,687 Tonnes of Coal in 24 hours at Berth No.9 from the vessel 'M.V. Ocean Dream', surpassing the earlier record of 55,785 tonnes of Coal handled at Berth No.9 from the vessel 'MV. Myrsini'on 19.06.2020.
- On 10.01.2021, V.O. Chidambaranar Port created a new record by handling 4,413 TEUs of containers from a single vessel bettering the previous record of 3,979 TEUs of containers handled from a single vessel on 10.2.2018.



- During March, 2021 the Port handled 81,013 TEUs of Containers surpassing the previous highest performance of 80,474 TEUs of containers handled during August, 2019 which is the highest ever number of TEUs handled by the Container Terminal in a single month so for at this Port.
- 7) The Port handled 2,11,944 TEUs of Coastal containers during the current financial year 2020-21surpassing the previous record of 1,78,030 TEUs of Coastal containers during financial year 2018-19
- 8) The Port handled 106.54 Lakh tonnes of Coastal cargoes handled during the current financial year 2020-21 surpassing the previous record traffic of 102.69 lakh tonnes of Coastal cargo handled during 2018-19, which is the highest ever tonnage handled in a year so far at this Port.

3.REPORT ON FINANCIAL PERFORMANCE

3.1.1. Highlights

(Rs. In crore)

Description	2020-21	2019-20
Operating Income	549.52	582.90
Add : Finance & Miscellaneous Income	53.69	53.64
Total Income	603.21	636.54
Operating Expenditure	227.90	254.19
Add: Finance & Miscellaneous expenditure	206.61	169.98
Total Expenditure	434.51	424.17
Net Surplus before tax	168.70	212.37

3.1.2. Operating Ratio (Income & Expenditure)

(Rs. In crore)

Description	2020-21	2019-20
Operating Income	549.52	582.90
Operating Expenditure	227.90	254.19
Operating Ratio (%)	41.47%	43.61%



3.1.3. WORKING RESULTS:

The Gross operating surplus was Rs.321.62 crores compared to Rs. 328.71 crores in the previous year. After adjusting Finance & Miscellaneous income and expenditure, the Net surplus before tax was Rs.168.70 crores against Rs.212.37 crores in the previous year. After providing Rs.14.21 Crore towards deferred tax liability and Rs.44.96 crore for Provision for Taxation, the Net surplus was Rs.109.53 Crores in 2020-21 as against Rs.135.23 crores Net surplus in 2019-20

3.1.4. ASSETS AND LIABILITIES:

(Rs. In crore)

	V	5. 5. 5,
Assets	As on 31.03.2021	As on 31.03.2020
Capital assets at original cost	1,850.51	1,793.87
Current assets	636.43	581.76
Investments	859.16	738.60
Miscellaneous Expenditure (VRS) (To the extent not written off or adjusted)	_	7.08
TOTAL ASSETS	3346.10	3,121.31

(Rs. In crore)

Liabilities	As on 31.03.2021	As on 31.03.2020
Reserves & Surplus	2,073.28	1,965.54
Depreciation	373.78	343.71
Deferred Tax Liability	234.61	220.40
HBA Special Family Benefit Fund	0.26	0.25
Current Liabilities & Provisions	664.17	591.41
TOTAL LIABILITIES	3346.10	3,121.31

3.1.5. RESERVE FUNDS:

(Rs. In crore)

Reserve Funds	As on 31.03.2021	As on 31.03.2020
Conital Records		Table 100 Control of the Control of
Capital Reserve	1,663.18	1,663.18
Revenue Reserves	51.25	22.56
Statutory Reserve	358.85	279.79
Deferred Tax Liability	234.61	220.40
TOTAL RESERVE FUNDS	2,307.89	2,185.93



3.1.6. Capital Debts: Nil

3.1.7.General:

The Port continued to maintain the Quality Management System certified under IMS – QMS ISO 9001:2015,EMS ISO 14001:2015 & OHSAS ISO 45001:2018 & ISPS Code Compliant Port.

3.2 Financial Performance for the year 2020-21 and 2019-20

- **3.2.1. Income:** The Operating income is Rs.549.52 crores as compared to Rs. 582.90 crores in the previous year. The Finance & Miscellaneous income is Rs.53.69 crores as against in the Rs.53.64 crores previous year.
- **3.2.2. Expenditure:** The Operating expenditure is Rs.227.90 crores as compared to Rs. 254.19 crores in the previous year. The Finance & Miscellaneous Expenditure was Rs. 206.61 crores as against Rs. 169.98 crores in the previous year.
- **3.2.3. Working Results:** The gross operating surplus is Rs.321.62 crores as against Rs.328.71 crores in the previous year. After adjusting Finance & Miscellaneous Income & Expenditure, the net surplus before tax was Rs.168.70 crores as against Rs. 212.38 crores in the previous year.
- 3.2.4. After providing for Rs.14.21 crores as Deferred Tax Liability and Rs.44.96 crores as Income Tax, the Net Surplus after Tax is Rs.109.53 crores in the current year as against the Net Surplus after Tax of Rs.135.23 crores in the previous year. The remaining funds along with appropriation from reserves were utilized for contributions earmarked funds and reserves.
- 3.2.5. Capital Expenditure: Capital Expenditure on developmental schemes is Rs.71.08 crores. Out of this Rs. 66.82 crores as Capital schemes more than Rs. 5.00 Crores and Rs.4.26 crores as capital schemes upto Rs. 5.00 Crores. The total capital expenditure was met from Port's own resources.

(Port & CHD)

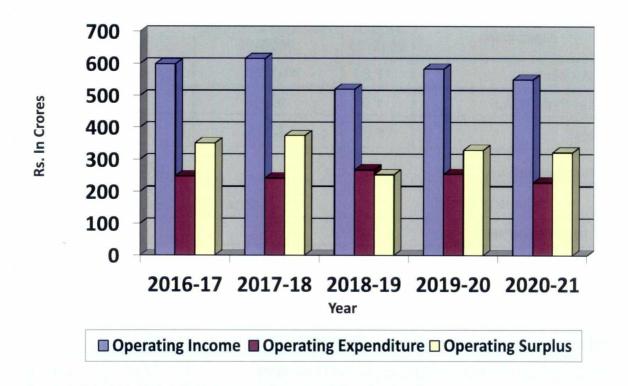
(Rs. in Crores)

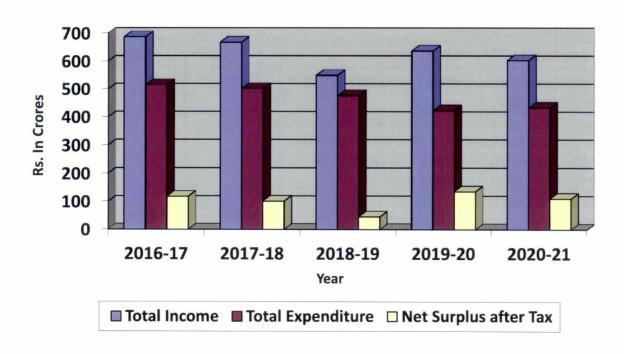
Year	2016-17	2017-18	2018-19	2019-20	2020-21
Operating Income	597.93	614.84	519.50	582.90	549.52
Operating Expenditure	247.91	241.53	267.16	254.19	227.90
Operating Surplus	350.02	373.31	252.34	328.71	321.62
Net Surplus Before Tax	171.17	165.59	72.15	212.37	168.70
Net Surplus After Tax	117.72	100.83	45.13	135.23	109.53
Total Income	686.71	667.28	549.15	636.54	603.21
Total Expenditure	515.54	501.69	477.00	424.17	434.51



3.3 Financial Performance for the year 2016 - 17 to 2020 - 21

Rs. In Crores







4.Report on Development Projects

4.1 Comparison of Capital Expenditure:

(Rs. in Crores)

SI.No	Description	Actual 2019-20	Revised Estimate 2020-21	Actual 2020-21
1	Plan Works	17.01	116.55	66.82
2	Non-Plan Works	1.01	16.29	4.26
3	Total	18.02	132.84	71.08

4.2 Capital Expenditure:

(Rs. in Crores)

SI.No	Name of work PLAN SCHEMES:	B.E 2020 - 21	R.E 2020 - 21	Actuals 2020- 21
Α	PLAN SCHEMES:			2020-21
	. —			
1	Procurement, installation, supply, testing & commissioning of 1 No. drive through container scanner system with two years onsite warranty and 8 years CAMC	5.00	41.72	19.51
2	Deepening of the channel and basin to cater to the channel and basin to cater to 12.60m draught vessels at VOCPT	i	30.00	30.00
3	Providing Railway Track Between Marshalling Yard and Hare Island	-	17.00	7.00
4	5MM Solar Power Plant	32.00	10.00	0.32
5	Widening of the Existing Korampallam Surplus Course Bridge and ROB	1	7.83	8.54
6	Up-gradation of ERP system	30.00	5.00	-
7	Revamping of Fixed Fire fighting System	10.00	1.00	-
8	Construction of breakwater/Bund for dumping dredged materials of berth 9	100.00	-	-
9	Capital Dredging including NCB-III and widening of the Port mouth entrance at VOC Port and Construction of Rubble bund at North of existing cooling water channel for reclaiming NCB-II dredged material.	57.83	-	-
10	5 MLD/1 MLD desalination plant	50.00	1	-
11	Capital Dredging in front of 9 th berth, turning circle and approach channel	40.00	-	-
12	Modernization of Railway Track from Marshalling yard to VOC wharf at VOCPT	-	-	1.45
13	Others	6.00	4.00	-
	Total Plan Expenditure (A)	330.83	116.55	66.82
	NON -PLAN (B)	21.74	16.29	4.26
	Grand Total (A+B)	352.57	132.84	71.08



4.3 CIVIL ENGINEERING DEPARTMENT

4.3.1. CAPITAL PLAN WORKS

A) NON PPP PROJECTS IN PROGRESS

 Construction of Widening the Korampallam Surplus Course (KSC) Bridge and Rail over Bridge (ROB) including widening of the road from western boundary to TTPS roundana at V.O.Chidambaranar Port on EPC contract basis

Name of Contractor : M/s.Emjay Construction, Chennai - 10

Awarded Cost : Rs.41.55 Cr Letter of Award (LOA) : 10.04.2018 Date of Commencement : 09.05.2018

Project Period : 18 months

Actual Date of Completion : 20.02.2021

Date of Completion Status : Physical progress 100%

Financial Status - 96%

5. COMMITTEES

5.1 Land Allotment Committee:

V.O. Chidambaranar Port Trust constituted the Land Allotment Committee as per the Land Policy for Major Ports -2014. The Committee is headed by the Deputy Chairman, as Chairman of the Committee with Traffic Manager, Chief Engineer and FA & CAO as members. The Committee examines the requests received from Port Users and Stake Holders and give their recommendations for allotment of Land and related issues and submit to the Competent Authority for approval as per land policy guidelines.

5.2 Investment Committee

All investement proposals for Board's approval with project cost more than Rs. 10.00 Crores are submitted with the recommendation of standing Committee headed by Chairman and other members of the Committee being Dy. Chairman, Chief Engineer, The Head of the Project and Financial Adviser & Chief Accounts Officer as per Ministry of Shipping letter dt. 11.02.2015 of Delegation of enhanced powers to Major Ports.

5.3 Safety Committee

27 members and 10 Special invitees constitute the Safety Committee. This committee is formed by the Officials of DGFASLI, Port Officials, Heads of vital installation in the Port, BOT operators, Representatives of all the trade unions of Port and Cargo Handling Division, Tuticorin Stevedores Association, Tuticorin Customs Brokers Association, Lorry Owners Association and City Lorry Booking Agents Association are the members in the committee. This Committee meets once in three months. The safety issues related to dock work are deliberated and suitable actions are taken



5.4 Port Facility Security Advisory Committee (PFSAC)

The Port Facility Security Advisory Committee consists of the following

- (i) Port Facility Security Officer Deputy Conservator
- (ii) Deputy Port Facility Security Officer Harbour Master
- (iii) Deputy Port Facility Security Officer Traffic Manager
- (iv) Secretary
- (v) Chief Mechanical Engineer
- (vi) Chief Engineer
- (vii) Financial Advisor & Chief Accounts Officer
- (viii) Deputy Commandant CISF (VOC Port Unit)
- (ix) Indian Navy
- (x) Coast Guard
- (xi) Intelligence Bureau
- (xii) Marine Police (CSG)
- (xiii) Local Police (Thermal Nagar Police Station)
- (xiv) Mercantile Marine Department
- (xv) Customs
- (xvi) Immigration
- (xvii) Port Operator
 - 1. DBGT
 - 2. SICAL
 - 3. SPIC
 - 4. Super Gas
 - 5. DCW
 - 6. IOCL
 - 7. TTPS
 - 8. NTPC (NLC)

The Committee meets annually and plays advisory role on security as per Port Facility Security Plan (PFSP) (ISPS Code)



Port Facility Security Committee (PFSC)

The Port Facility Security Committee consists of the following:

The Port Facility Security committee representative from concern Departments

- (I) Port Facility Security Officer Deputy Conservator
- (ii) Deputy Port Facility Security Officer Harbour Master
- (iii) Deputy Port Facility Security Officer Traffic Manager
- (iv) Secretary
- (v) Chief Mechanical Engineer
- (vi) Chief Engineer
- (vii) Financial Advisor & Chief Accounts Officer
- (viii) Deputy Commandant CISF (VOC Port Unit)
- (ix) Port Operator
- 1. DBGT
- 2. SICAL
- 3. SPIC
- 4. Super Gas
- 5. DCW
- 6. IOCL
- 7. TTPS
- 8. NTPC (NLC)

The committee meets quarterly, to monitor and review the Port Facility Security plan and Security related matters

6. MAN POWER

6.1. Staff Details:

SI. No.	Particulars	Unit	2018-19	2019-20	2020-21
1.	Strength of Staff (No Departmental Shore labour)	in Nos.	775	691	618
2.	Pensioners	in Nos.	3,619	3,687	3,630



7. TRAINING

Training	Port & CHD	Total
Inhouse	2	2
Outstation	1	1
Foreign	0	0
Total	3	3

8. IMPLEMENTATION OF OFFICIAL LANGUAGE POLICY AND PROGRAMMES

As per the instruction of Government of India, Ministry of Home Affairs and Ministry of Ports, Shipping and Waterways, Official Language Policy and Programme are implemented in all respects. Action also taken to implement the Section 3(3) of Official Languages Act, 1963 and Rule 5 of Official Language Rules, 1976. Regulations, various reports related to implementation of Official Language Policy are prepared regularly in Hindi and English and sent to the Ministries concerned.

Hindi Pakhwada (from 1st September, 2020 to 14th September, 2020) was organized in an elegant manner by conducting various Hindi Competitions separately for each department. The Port HoDs, Officials and contract staff participated enthusiastically in each competition. The highlights of the Hindi Pakhwada was that the Song/Elocution/Typing competitions were conducted online as per the direction of the Government of India due to COVID-19 pandemic by adhering to the social distancing norms.

Hindi Signature Abhiyaan was conducted on 14th September 2020. Stickers of Hindi Quotes were exhibited at all conspicuous locations in each Department. The Hindi Pakhwada concluded with Hindi Day celebrations on 14th September, 2020.

9. PORT SAFETY

There was no accident in the year 2020-21. Safety training was conducted to the Stevedore Supervisors, the operators, cleaners and drivers engaged in the Port. All private cargo handling equipments are inspected before they are deployed. Port supply PPEs to the Port and Cargo Handling Division Employees. Stevedores supply PPES to the private workers engaged by them and the same is monitored.

10. PORT FIRE SERVICE

At present the Port Fire Service has strength of 17 fully trained regular personnel and 39 trained Fireman (on contract). They are engaged in various duties like attending Fire and Emergency calls. One Water Bowser, one water tender, three foam Tenders, two Trailer



Pumps, one Portable Pump, one Fire Jeep, three Ejector Pumps and two Motor cycles are available with the Port Fire Service. During the period 01/04/2020 to 31/03/2021, Port Fire Service attended 31 fire calls in and outside the Port Limits which were Minor Fire / De-Watering and rescue calls.

i) Observance of Fire Service Week:-

Fire Service Week was observed in the Port from 14/04/2020 to 20/04/2020. Lectures and demonstrations on fire prevention, fire protection and demonstration of handling the fire fighting equipments were organized by the Fire Service for VOCPT employees, CHD workers at various locations

ii) Fire / Pollution control measures – Mock Drill

10 Mock Drills were conducted from 01/04/2020 to 31/03/2021 which was attended by Port employees/ Port Users/CHD employees/ Port School Teachers & Students/ Coastguard/IOC/SPIC/DCW/SHV and other related agencies.

11. PORT MAINTENANCE

The Berths and Jetties, Breakwaters, Railway sidings, Transit sheds, Warehouses, Pipelines, Cargo handling gears, other installations and structures are maintained by the Port. Buildings including office complex, residential buildings and road infrastructure facilities are maintained to the required standards. Water supply, drainage and sewage system, road and plantations in the Port area are also maintained in good condition. The harbour colony area including internal roads are maintained to the required standards.

12. PORT METEOROLOGICAL OBSERVATORY

The Meteorological parameters recorded at the Port Observatory are Pressure, Temperature, Humidity, Rainfall, Sun shine and Wind. All the recorded charts of the previous months are sent to the Regional Meteorological Centre, Chennai at the beginning of the succeeding month. Two weather messages at 08.30 hrs. & 17.30 hrs. are being sent daily to Regional Meteorological Department, Chennai through e-mail and two other readings are recorded at 11.30 hrs & 14.30. hrs and Meteorological Sheets are also sent as weekly statement. One new digital barometer automatic machine installed to check the pressure (Micro Barograph). A modernized Automatic Weather Station (AWS) has been installed by the Meteorological Department at the Observatory premises which records the Meteorological parameters and is connected to Regional Meteorological Centre (RMC) Chennai via satellite. In Tidal Section, Pressure Tide Gauge (PTG) and One Conventional Tide Gauge (CTG) were installed in the Tide Gauge Cabin. The VSAT antenna is installed at the Tide Gauge cabin for



the transmission of Tidal data to the SOI, Dehradun, on real time basis with GPS Data. Tsunami early warning system installed in the Port Tidal Observatory is transmitting the data in real time basis to INCOIS, Hyderabad and Survey of India, Dehradun.

13. PORT MEDICAL SERVICES

- 13.1 The Medical Department, VOC Port Trust consists of
 - i Port Trust Hospital, which is a 62 bedded Hospital certified under ISO 9001-18001 located in Harbour Estate.
 - ii Port Dispensary in Zone B.
 - iii First Aid Centres situated at VOC Wharf, Additional Berth, Zone B.
- 13.2 V.O.Chidambaranar Port has a hospital in the Harbour Estate functioning round the clock and a self contained Dispensary at Tuticorin town to provide medical care to the Beneficiaries of VOC Port Trust, Four Ambulances are providing round the clock service each at Port Hospital, Port Dispensary, Green Gate and Wharf.
 - The various section in Medical Department are Registration Room, Casualty, Consulting Rooms, injection Room, Dressing Room, Intensive Care Unit, Male ward ICCU, Post- Surgical Ward, Special Ward, Male Ward, Female Ward, Maternity Ward, Isolation Ward (Male), Isolation Ward (Female), Major Operation Theatre, Occupational Health Unit, Physiotherapy, Dental Unit, Pharmacy, Radiology, Laboratory, Medical Main Store, Public Health Section
- 13.3 Both the Hospital and Dispensary are manned by Medical professionals and Para Medical Staff.
- 13.4 To provide referral services for critical illness and specialities that are not available at VOC Port Hospital.
- 13.5 Port Hospital is providing First Aid Services to the Road Traffic Accident cases in the Harbour area. Minor operations in General surgery are carried out in Port Hospital.
- 13.6 Periodical medical examination of Port employees working in the dock area and Cargo Handling area are being conducted in regular intervals of half yearly and yearly basis by the Medical Officers of our Port Hospital.

The details of patients treated in Port Hospital and Port Dispensary are furnished below:-

Particulars	Port Hospital		Dispensary at Tuticorin Town	
	2019-20	2020-21	2019-20	2020-21
1.Out patients	33414	24704	44172	32817
2. In Patients	1435	330	-	-



- 13.7 The Medical Department has also engaged Consultant visiting Specialists viz., Cardiologist, Orthopaedic surgeon, General Surgeon, Paediatrician, general Physician, Dentist to provide Services in their specialities to the Port Beneficiaires.
- 13.8 The Medical Main store functioning in the Port Hospital is handling procurement, distribution and inventory of medicines & consumables.
- 13.9 The Medical Department of VOC Port Trust has been brought under the purview of Integrated Management System, since 2017.

14. WELFARE MEASURES

14.1 Welfare of Physically challenged Employees:

Orders of the Government on benefits and concessions to the disabled persons in service were extended to the disabled employees. 4% reservation in Group III and Group IV posts and the total number of persons with disabilities appointed as per the reservation is 18. As per WRC settlement 2017 in para No.16.2 all eligible disabled employees are paid transport reimbursement at double the rate.

14.2 Family Security Fund:

The Scheme covers all the employees of the Port and provides for a lump sum payment of Rs.75,000/- in the case of death and Rs. 50,000/- in the case of incapacitation. The subscription rate is fixed at Rs. 5/- per month. In case of retirees, the entire subscription made by them to the fund is refunded.

14.3 Welfare Schemes:

- 1. As part of Welfare measures, V.O.Chidambaranar Port Trust has taken one separate insurance policy with effect from 01.12.2018 by which the family of the diseased employee will get the separate compensation benefits of Rs.5.00 lakhs. These benefits will be extended only to the family of Official who dies while in service.
- 2. V.O.Chidambaranar Port Trust has taken another Policy Tender named "Un-named Group Insurance coverage for the Bonafied worker/labours/Visitors entering into restricted area in to Port" from November 2018. Compensation to the extent of Rs.10.00 Lakhs in the event of death or permanent disability resulting loss of both limbs and Rs.7.00 Lakhs in the event of other Permanent disability.
- 3. Port has insured all its Critical assets to mitigate various kinds of financial losses to assets arising out of accidents and natural calamities in conformity with the Ministry's Guidelines from October 2017 onwards. (Total value of sum insured Rs.2,357.98 Crores).

14.4 Employees (HBA) Special Family Benefit Fund:

The fund is for liquidating the liability towards the house building advance including the interest due from the employees who die in harness, subject to a maximum of Rs. 3.50 lakhs per



employee. Subscription ranges from Rs. 35 to Rs. 80 per month per employee based on the loan availed.

14.5 Educational Institutions:

In order to meet the educational needs of the children of the employees of the Port, the following schools are run by the V.O. Chidambaranar Port Educational Agency established by the Port Trust under the Tamil Nadu Recognized Private Schools (Regulation) Rules, 1974.

- 1) J.I. Coilpillai Memorial Harbour Primary School
- 2) J.I. Coilpillai Memorial Harbour Hr.Sec. School
- 3) Dr. B.R. Ambedkar Memorial Harbour Matriculation School

An amount of of Rs.2.94 crores has been sanctioned as financial assistance to 2020-21 for meeting the expenditure in running the schools over and above the aid grant by the Government of Tamil Nadu.

14.6 V.O. Chidambaranar Port Sports Council:

V.O.Chidambaranar Port Sports Council was formed with the objective of promoting sports and games among the staff of the Port. Due to pandemic COVID – 19 Port's team has not participated in the Sports. The Port is rendering financial assistance of Rs.27.61 Lakhs to the Port Sports Council to meet various expenditure.

14.7 Welfare Club:

The Bharathi Nagar Welfare Club looks after the cultural, recreational and welfare needs of the Port staff. The Club runs a library and a typing institute for the benefits of the staff and children of Port.

14.8 Merit Scholarships:

A scheme for award of Merit Scholarship for education and lumpsum payment towards cost of books to the meritorious children of the officers and employees has been introduced from the year 1986-87. Merit scholarship is being awarded to the children of employees and officers of the Board for maximum of two children in line with the rules applicable for grant of Children Education Allowance (CEA), from Academic Years 2018-19 onwards as per the statement shown below:



		Merit Sc	holarship			
SI.	No.	Particulars	Existing amount w.e.f.28.9.2018 per year during the course period stipulated	With 80% increase	Proposed amount (rounded to nearest '00) per year during the course period stipulated.	
(1)	(2)	(3)	(4)	(5)	
(A)	1	Professional Course/PG having two or more years of education after graduation (MBA, MCA,etc.)on regular basis	i.			
		60% to 80% (Minimum 55% for SC/ST)	Rs.6000/-	Rs.10800/-	Rs.11000/-	
		80% and above	Rs.7500/-	Rs.13500/-	Rs.14000/-	
	1	Professional course having more than 3 years of education after XII Std				
		60% to 80% (Minimum 55% for SC/ST)	Rs.6000/-	Rs.10800/-	Rs.11000/-	
		80% and above	Rs.7500/-	Rs.13500/-	Rs.14000/-	
(B)	2	College courses having 4 years or more of education / AMIE course after XII Std studying				
(B)		60% to 80% (Minimum 55% for SC/ST)	Rs.6000/-	Rs.10800/-	Rs.11000/-	
		80% and above	Rs.7500/-	Rs.13500/-	Rs.14000/-	
	3	Non-Professional courses having 3 years of education for studying degree courses such as Arts, Commerce & Science.,				
		60% to 80% (Minimum 55% for SC/ST)	Rs.3750/-	Rs.6750/-	Rs.7000/-	
		80% and above	Rs.4500/-	Rs.8100/-	Rs.8000/-	
	1	Polytechnic courses after Xth std				
		60% to 80% (Minimum 55% for SC/ST)	Rs.2250/-	Rs.4050/-	Rs.4000/-	
(C)		80% and above	Rs.3000/-	Rs.4800/-	Rs.5000/-	
(0)	2	ITI courses after Xth std				
		60% to 80% (Minimum 55% for SC/ST)	Rs.1500/-	Rs.2700/-	Rs.3000/-	
		80% and above	Rs.2250/-	Rs.4050/-	Rs.4000/-	
	1	HSC courses towards cost of books etc after Xth std				
(D)		60% to 80% (Minimum 55% for SC/ST)	Rs.900/-	Rs.1620/-	Rs.1600/-	
		80% and above	Rs.1200/-	Rs.2160/-	Rs.2200/-	
(E)		Scholarship to officers who have completed higher studies after joining in VOCPT viz., ICWA/ICAI/ICSI/PG including MBA/ Bachelor of Law/ M.Tech./ B.Tech/BE, with the approval of Chairman, VOCPT			Rs.15,000/-	

As one time incentive Rs.5000/- is granted to the employees having successfully completed any diploma course (having 1 or more than 1 year period) in their respective/related operational field.



14.9 Presentation of Memento:

VIP Trolley Bag with Dhoti set and Towel for gents and VIP Trolley Bag with Saree and blouse for ladies as Memento are being distributed from January, 2014 onwards to the retiring staff of the Port.

14.10 Canteen:

To cater the needs of office based staff, employees working at wharf and residents of the colony area canteens are run by the Committee constituted by the Chairman. An amount of Rs.99.84 lakhs has been sanctioned for the year 2020-2021 to the Canteen.

14.11 Marriage Advance:

The Scheme of Marriage Advance to the employees of the Port has been introduced from the year 1992-1993. An amount of advance has been enhanced to Rs. 3,00,000/- from 01.01.2020 onwards.

14.12 Education Advance:

The Education Advance to the Officer/employees of the Port for their Children's higher Education are sanctioned and enhanced w.e.f 30.03.2016 for an amount of Rs.3,00,000/- w.e.f. 01.01.2020.

14.13 Medical Benefit for Retired employees:

A financial assistance of Rs. 4.17 Crores has been granted as medical reimbursement to the retired employees of Port for the year 2020-21. This is in addition to cost of out patients treatment to retired employees.

14.14 Assistance to family of employees who die in harness

Financial assistance of Rs.18,000/- for death has been sanctioned to dependent of the deceased employees of the port to meet out the funeral expenses from 19.01.2021.

14.15 Gift Card:

Presentation of Memento worth Rs.13,500/- is provided to the retirees on retirement/resignation/legal heir drawing family pension on or after 01.01.2017, who have paid contributions to the Family Security Scheme under Family Security Fund of VOCPT

14, 16, Swachh Bharat

As a part of the swachh Bharat campaign, various activities are carried out on Prime Minister call for Swachh Bharat. Action plan has been drawn up for the next 5 years i.e 2014—2019



and sent to the Ministry & follow up action is being taken on the 5 year Action plan Monthly Report on Swachh Bharat is being sent to Ministry from June, 2015 on or before 5th of every month

15. INDUSTRIAL RELATIONS

The Industrial Relations in the Port was cordial during the year.

The Unions functioning in VOC Port Trust

- I Tuticorin Port Trust Democratic Staff Union
- ii Tuticorin Port Employees Trade Union
- iii Tuticorin Port Mariners & General staff Union
- iv Tuticorin National Harbour Workers Union
- v Tuticorin Port United General Workers Union
- vi Port of New Tuticorin Anna Dock & Transport Workers Union
- vii Tuticorin Port General Staff Union
- viii Port Workers Union
- ix Tuticorin Port Aluvalar Sangam
- x Tuticorin Port Trust Class IV Staff Union
- xi Tuticorin Port & Dock Workers Union
- xii Tuticorin Harbour Workers Union
- xiii Tuticorin Harbour Dock Workers Union
- xiv Kappal Thozhilalar Munnetra Sangam
- xv Tuticorin Port Samata Workers Union

Based on the Securing of Votes in the Secret Ballot Election held during July, 2019, the following five Unions have been declared as "Recognized Unions".

- (I) Tuticorin Port Trust Democratic Staff Union
- (ii) Tuticorin Port Employees Trade Union
- (iii) Tuticorin Port Mariners & General staff Union
- (iv) Tuticorin National Harbour Workers Union
- (v) Tuticorin Port United General Workers Union

16. PORT SECURITY

The Central Industrial Security Force (CISF) headed by the Deputy Commandant is looking after the security of the entire Port. The total strength is 211 w.e.f 01.10.2017. CISF maintains a Vessel Traffic Maintenance System is available in V.O.Chidambaranar Port. Marine Commandos trained by Indian Navy are guarding the water front of V.O.Chidambaranar Port Trust. They are provided with sophisticated weapons and speed boat for patrolling.

17. SIGNIFICANT EVENTS

1.	05.04.2020	National Maritime Day celebrated.
2.	15.08.2020	75 th Independence Day celebrated
3.	05.09.2020	Celebrated the 149 th Birth Anniversary of V.O.Chidambaranar
4.	27.10.2020 to 02.11.2020	Celebration of Vigilance Awareness Week, 2020 under the theme "Vigilant India, Prosperous India"
5.	11.11.2020	Valedictory function of Vigilance Awareness Week, 2020 was held at V.O.Chidambaranar Port Trust.
6.	27.10.2020	Hon'ble Union Minister, Ministry of Ports, Shipping & Waterways (Independent Charge) inaugurated 'Direct Port Entry Facility' at VOC Port developed by partnering with Central Warehousing Corporation (CWC)
7.	26.01.2021	72 nd Republic Day celebrated by V.O. Chidambaranar Port
8.	25.02.2021	Hon'ble Prime Minister of India dedicated the 8 laning of Korampallam bridge and rail over bridge' to the Nation

18. SHIPPING OPERATIONS:-

A. Number of Vessels Handled:-

The details of number of vessels handled in the year 2020-2021 are furnished below:-

a) Bulk Vessels -- 476 b) Tanker Vessels -- 157 c) Container Vessels -- 454 d) Small Vessels -- 116

Total - 1203

B. Increase in draught

During 2During 2020-21, the maximum permissible draught of the following Berths in VOCPT was increased to the levels mentioned against each:-

SI.No	Berth Nos.	Increased draught	W.e.f
1	IX, NCB-I and NCB II	13.2 Meters	01.05.2018
2	NCB-I and NCB-II	14.0 Meters	11.09.2018
3	IX	14.0 Meters	30.10.2018
4	VII (container Berth)	11.7 Meters	30.11.2018
5	VIII and IX	14.02 Meters	31.12.2018
6	III and IV	11.0 Meters (without tide) 11.50 Meters (with tide)	17.04.2019









PART - III
ANNUAL ACCOUNTS 2020-21

BALANCE SHEET

(Amount in ₹)

							(Amount in V)
Particulars	SCH	а	s at 31st March 202	21		as at 31st March 2	020
SOURCES OF FUNDS							
RESERVE & SURPLUS	1						
A. CAPITAL RESERVE			16,63,18,20,485			16,63,18,20,485	
B. REVENUE RESERVES							
i. General Reserve		38,64,64,896			8,82,75,565		
ii. Welfare Fund	1	1,25,51,970	· ·		1,05,20,378		
iii. Family Security Fund		6,63,19,782	· ·		6,35,64,504		
iv. Liability for Corporate Social Responsibility		4,71,89,307	51,25,25,955		6,32,37,654	22,55,98,101	
C. STATUTORY RESERVES							
 I. Fund for Replacement, Rehabilitation and Modernisation of Capital Assets 		1,52,25,33,138			1,12,72,46,731		
ii. Fund for Development, Repayment of Loans & Contingencies		2,06,59,73,380	3,58,85,06,518	20,73,28,52,958	1,67,06,86,973	2,79,79,33,704	19,65,53,52,290
LOAN FUNDS	2						
a. Secured loans		=			_		
b. Government loans		-		*			
c. Loan from international aid agencies		-			-		
d. Unsecured loans		Ψ,		=	≅a		-
HBA Spl. Family Benefit Fund				25,54,031			25,03,418
DEFERRED TAX LIABILITY	5			2,34,60,75,488			2,20,39,55,858
SOURCES OF FUNDS – TOTAL				23,08,14,82,477			21,86,18,11,566

The Capital reserve shown above includes ₹ 40,63,54,594 incurred by the Central Government upto 31.3.1979. Pending the Governments decision under Sec. 31 of the Major Port Trusts Act, 1963 regarding fixation of the amount of repayment of capital provided by the Government with reference to the provision under Clause C of Sub-Sec. 1 of Sec. 29 ibid and further based on the Board's resolution No: 221, dated 19.2.1980, the whole capital expenditure incurred by the Central Government upto 31.3.1979 is treated as Capital Reserve



43

BALANCE SHEET

(Amount in ₹)

Particulars	SCH	a	s at 31st March 202	21	as at 31st March 2020		
APPLICATION OF FUNDS							
A. FIXED CAPITAL ASSETS - NET BLOCK	3			14,76,73,00,357			14,50,15,96,972
INVESTMENTS	4						
a. General Revenue Fund		1,36,20,99,980			4,26,70,99,979		
b. Statutory Reserves		3,57,99,99,908			2,74,99,99,991		
c. Cash surplus Fund		3,57,61,81,903			30,04,01,635		
d. Family Security Fund		6,51,10,000			6,06,50,000		
e. Welfare Fund		58,00,000			55,00,000		
f. HBA Spl. Family Benefit Fund		24,25,000	8,59,16,16,791	8,59,16,16,791	23,00,000	7,38,59,51,605	7,38,59,51,605
CURRENT ASSETS, LOANS & ADV.							
A. CURRENT ASSETS							
i. Interest accrued on investments							
a. General Fund		10,60,49,905			26,23,36,520		
b. Family Security Fund		8,64,336			12,21,217		
c. Welfare Fund		2,39,667			3,12,852		
d. HBA Spl. Family Benefit Fund		1,05,178	10,72,59,086		1,32,110	26,40,02,699	
ii. Inventories		-	1,29,58,755			76,98,053	
iii. Sundry debtors			1,29,00,700			70,98,033	
a. Government		47,16,33,915			35,73,20,850		
b. Others		78,64,50,924	1,25,80,84,839		73,09,28,869	1,08,82,49,719	
iv. Cash & bank balances	4A	70,04,30,924	1,23,60,64,639		73,09,28,809	1,00,02,49,719	
a. General Fund	121	10,73,45,792			14,34,94,949		
b. Family Security Fund		2,77,733			4,73,763		.a
c. Welfare Fund		3,83,408			8,78,358		
d. HBA Spl. Family Benefit Fund		15,650	10,80,22,583			14,49,18,378	
d. HDA Spi. Failing Beliefit Fulld		13,030	10,00,22,363		71,308	14,49,10,378	



44

BALANCE SHEET

(Amount in ₹)

Particulars	SCH	а	s at 31st March 202	21	7 6	as at 31st March 2	020
B. LOANS AND ADVANCES							
a. General Fund		4 77 94 75 017			4 07 50 45 045		
b. Family Security Fund		4,77,84,75,017 67,713			4,27,58,45,245		
c. Welfare Fund					12,19,525		
		61,28,895			38,29,168		
d. HBA Spl. Family Benefit Fund		8,203	4.07.70.60.500	6.06.40.07.046	-		
e. Deposits		9,32,82,755	4,87,79,62,583	6,36,42,87,846	3,17,31,286	4,31,26,25,224	5,81,74,94,073
LESS: CURRENT LIABILITIES & PROVISIONS							
A. CURRENT LIABILITIES						-	
i. Miscellaneous creditors & cr. balances		2,76,25,860			74,22,434		
ii. Liability towards expenses		96,38,48,424			7,48,392,182		
iii. Others		44,93,31,855					
iv. Deposits from merchants, contractors etc.		1,38,78,25,696	2,82,86,31,835		42,45,82,824	2,55,05,79,387	
iv. Deposits from incremants, contractors etc.		1,00,70,20,090	2,02,00,31,033		1,57,01,61,947	2,33,03,79,367	
B. PROVISIONS							
i. Provision for taxation			3,81,30,90,682	6,64,17,22,517		3,36,34,67,997	5,91,40,47,384
NET CURRENT ASSETS				(27,74,34,671)			(9,65,53,311)
MISCELLANEOUS EXPENDITURE							7,08,16,300
(To the extent not written off or adjusted)				-			7,00,10,300
(1.5 and extent not written on or adjusted)							
APPLICATION OF FUNDS – TOTAL				23,08,14,82,477			21,86,18,11,566

Sd/-(MALLA SRINIVASA RAO) Financial Adviser and Chief Accounts Officer (I/C) Sd/-(SURASH BABU) Financial Adviser and Chief Accounts Officer (ST)

Sd/-(T. K. RAMACHANDRAN, IAS) Chairman



V.O.CHIDAMBARANAR PORT TRUST RESERVES AND SURPLUSES

SCHEDULE - I (Amount in ₹)

SCHEDULE TO THE BALANCE SHEET

			Re	evenue Reserves		Statutory	Reserves	(Amount in v)
SI. No	Reserves and Balances	Capital Reserve	General Reserve	Employees Welfare Fund	Family Security Fund	Reserve for replacement, rehabilitation and modernisation of Capital Assets	Reserve for development & repayment of loans and contingencies	Liability for Corporate Social Responsibility
I	Balance as at 1st April 2020 ADD	16,63,18,20,485	8,82,75,565	1,05,20,378	6,35,64,504	1,12,72,46,731	1,67,06,86,973	6,32,37,654
1 2 3	Contribution from Revenue Account Repayment of Capital Debt. Amount transferred from Capital Reserve		30,06,89,331	25,00,000	3,632	39,52,86,407	39,52,86,407	3,00,00,000
5	Amount transferred from Foreign Exchange Fluctuation Reserve. Amount transferred from Reserve for Development & Repayment of loans and Contingencies, Capital Assets, Replacement Reserve and General Reserve.and Escrow Fund							
6 7 8	Interest on Investment earned Capital Profit on sale of Capital Asset Net surplus transferred from Revenue Account			7,40,659	39,95,829			
9 10 11	Amount due to port							
	TOTAL-A	16,63,18,20,485	38,89,64,896	1,37,61,037	6,75,63,965	1,52,25,33,138	2,06,59,73,380	9,32,37,654
2	LESS: Amount transferred to Revenue towards Repayment of debts, Foreign Exch. Fluctuation, Escrow fund Amount transferred to General Reserve							
3 4 5	Amount transferred to Capital Reserve Expenditure Amt. transferred to Deferred Tax liability a/c		25,00,000	7,92,452	18			4,60,48,347
6	Amount transferred to meet appropriations to statutory reserves							
7	Amout payable to Port/other funds			3,31,420	1,36,420			
8	Other transfers/expenses			85,195	11,07,745			
	TOTAL- B	-	25,00,000	12,09,067	12,44,183	-	-	4,60,48,347
1								



SCHEDULE TO THE BALANCE SHEET

SCHEDULE II

SECURED LOAN

(Amount in ₹)

	As at 31st March 2021	As at 31st March 2020
Opening Balance	-	-
Add: Availed during the year	-	-
Less: Repayments during the Year	=	-
Closing Balance	-	8 -



Schedules to the Balance Sheet

Schedule III (Amount in ₹)

Fixed /Capital Assets

CI	Particulars of		Gross	Block			Deprecia	ition		Net Blo	ock
SI. No.	Assets	As at 1st April 2020	Additions during the year	Deletions during the year	As at 31st March 2021	As at 1st April 2020	Provided during the year	Adjustments/ Deletions,etc	As at 31st March 2021	As at 1st April 2020	As at 31st March 2021
1	2	3	4	5	6	7	8	9	10	11	12
1	Land	24,45,09,364	_	-	24,45,09,364	-	-		-	24,45,09,364	24,45,09,364
2	Capital Dredging	8,82,74,44,238	-	_	8,82,74,44,238	99,69,85,315	8,78,88,752		1,08,48,74,067	7,83,04,58,923	7,74,25,70,171
3	Building Sheds & other structures	1,08,21,61,893	_	-	1,08,21,61,893	23,84,76,515	2,90,35,255		26,75,11,770	84,36,85,378	81,46,50,123
4	Wharves, Roads and Boundaries	2,57,67,45,473	38,51,29,850	-	2,96,18,75,323	37,29,14,902	5,83,02,000		43,12,16,902	2,20,38,30,571	2,53,06,58,421
5	Floating Crafts	51,35,88,537	-	-	51,35,88,537	38,38,63,842	1,80,13,215		40,18,77,057	12,97,24,695	11,17,11,480
6	Railways and Rolling Stock	23,72,33,713	59,71,829	4,18,52,270	20,13,53,272	2,63,96,978	1,00,44,566	2,52,18,693	1,12,22,851	21,08,36,735	19,01,30,421
7	Docks and Sea Walls, Piers and Navigational Aids	1,76,74,21,813	-	-	1,76,74,21,813	40,11,67,215	2,08,56,511		42,20,23,726	1,36,62,54,598	1,34,53,98,087
8	Cranes and Vehicles	35,62,29,931	14,76,611		35,77,06,542	25,47,41,985	1,79,62,128		27,27,04,113	10,14,87,946	8,50,02,429
9	Plant and Machinery	39,30,88,051	10,26,000	-	39,41,14,051	25,58,84,122	3,15,94,413		28,74,78,535	13,72,03,929	10,66,35,516
10	Installation of Water supply, Electricity and communication	82,15,57,300	1,99,61,487	2,07,001	84,13,11,786	50,66,41,134	5,39,25,806	16,37,370	55,89,29,570	31,49,16,166	28,23,82,216
1	Total	16,81,99,80,313	41,35,65,777	4,20,59,271	17,19,14,86,819	3,43,70,72,008	32,76,22,646	2,68,56,063	3,73,78,38,591	13,38,29,08,305	13,45,36,48,228
II	Capital Work- in-progress	1,11,86,88,667	60,85,29,239	41,35,65,777	1,31,36,52,129					1,11,86,88,667	1,31,36,52,129
Ш	Grand Total	17,93,86,68,980	1,02,20,95,016	45,56,25,048	18,50,51,38,948	3,43,70,72,008	32,76,22,646	2,68,56,063	3,73,78,38,591	14,50,15,96,972	14,76,73,00,357



Schedules to the Balance Sheet INVESTMENTS

Schedule: IV (Amount in₹)

SI. No.	Particular	Rate of Interest	As at 31st March 2021	As at 31st March 2020
Α	GENERAL RESERVE			
	CURRENT INVESTMENTS LONG TERM INVESTMENTS			
1	Government or Trust Securities	1	-	-
2	Shares, Debentures or Bonds		-	-
	Sethu Samudram Corp. Ltd- Equity	*	50,00,00,000	50,00,00,000
	Tuticorin Port Road Co.Ltd - Equity		36,19,00,000	36,19,00,000
	Indian Port Rail & Ropeway Corporation Ltd.,		4,50,00,000	4,50,00,000
	Equity Contribution KKPL		2,00,000	2,00,000
	SUB TOTAL	II	90,71,00,000	90,71,00,000
3	Other Investments in TDR			
	Canara Bank	7.35%	-	1,90,00,00,000
	IDBI Bank	6.40%	-	5,50,00,000
	IDBI Bank	5.25%/6.35%	19,99,99,990	9,99,99,995
	Indian Bank	6.50%	-	5,99,99,997
	Indian Overseas Bank	6.40%	5,50,00,000	5,50,00,000
	Indian Overseas Bank	6.35%	9,99,99,995	9,99,99,995
	Punjab National Bank	6.50%	-	29,00,00,004
	Syndicate Bank	6.60%	-	13,00,00,001
	Syndicate Bank	6.50%	-	17,00,00,000
	Syndicate Bank	5.25%/4.5%	9,99,99,995	39,99,99,992
	Union Bank of India	6.6%	ė	9,99,99,995
	SUB TOTAL	III	45,49,99,980	3,35,99,99,979
	TOTAL (A)	I + II + III	1,36,20,99,980	4,26,70,99,979



Schedules to the Balance Sheet INVESTMENTS

Schedule: IV (Amount in₹)

SI. No.	Particular	Rate of Interest	As at 31st March 2021	As at 31st March 2020
B.	STATUTORY RESERVE CURRENT INVESTMENT LONG TERM INVESTMENTS			
1	Government or Trust Securities	L	-	-
2	Shares, Debentures or Bonds	11	_	-
3	Other Investments in TDR			
	Canara Bank	5.75%	16,12,00,005	-
	Canara Bank	5.25%	3,99,99,998	-
	Central Bank of India	6.45%	5 9	1,99,99,999
	IDBI Bank	5.95%	1,99,99,999	_
	IDBI Bank	5.90%	8,87,99,995	-
	IDBI Bank	5.85%	13,99,99,993	-
	IDBI Bank	5.55%	13,99,99,993	-
	Indian Bank	5.75%/6.60%	1,99,99,999	1,99,99,999
	Indian Bank	5.45%	11,99,99,994	=
	Indian Bank	5.00%	72,00,00,004	-
	Indian Overseas Bank	5.70%/6.50%	1,99,99,999	1,99,99,999
	Indian Overseas Bank	5.45%/7.40%	9,99,99,995	90,00,00,000
	Punjab National Bank	5.25%/7.40%	1,27,99,99,968	60,00,00,000
	Punjab National Bank	5.80%/6.60%	1,99,99,999	19,99,99,999
	Punjab National Bank	6.60%	-	15,00,00,002
	Punjab National Bank	6.50%	-	19,99,99,998
	Syndicate Bank	5.30%	7,99,99,996	_
	Union Bank of India	5.30%/7.05%	34,99,99,985	54,00,00,000
	Union Bank of India	5.25%/6.60%	27,99,99,986	9,99,99,995
	SUB TOTAL	III	3,57,99,99,908	2,74,99,99,991
	TOTAL (B)	I+II+III	3,57,99,99,908	2,74,99,99,991
С	CASH SURPLUS FUND			
	Funds with LIC for Leave Encashment Scheme		3,57,61,81,903	30,04,01,635
	TOTAL (C)		3,57,61,81,903	30,04,01,635



Schedules to the Balance Sheet INVESTMENTS

Schedule: IV (Amount in ₹)

SI. No.	Particular	Rate of Interest	As at 31st March 2021	As at 31st March 2020
D	FAMILY SECURITY FUND			
	Andhra Bank	6.80%	-	1,05,00,000
	IDBI Bank	5.95%	3,85,000	-
	IDBI Bank	5.90%	48,00,000	_
	Indian Overseas Bank	5.45%	1,12,50,000	-
	Punjab National Bank	5.25%/7.40%	4,75,000	45,00,000
	Syndicate Bank	6.50%	_	4,52,00,000
	Union Bank Of India	5.30%/6.60%	4,82,00,000	4,50,000
	TOTAL (D)		6,51,10,000	6,06,50,000
Е	WELFARE FUND			
	IDBI Bank	5.95%	5,00,000	_
	IDBI Bank	5.90%	42,00,000	-
	Punjab National Bank	5.25%/7.40%	11,00,000	45,00,000
	Union Bank Of India	6.60%	€ 9 = 8	10,00,000
	TOTAL (E)		58,00,000	55,00,000
F	HBA SECURITY FUND			2
	IDBI Bank	5.90%	22,00,000	-
	Punjab National Bank	5.25%/7.40%	2,25,000	20,00,000
	Union Bank Of India	6.60%	-	3,00,000
	TOTAL (F)		24,25,000	23,00,000
	TOTAL (A+B+C+D+E+F)		8,59,16,16,791	7,38,59,51,605



Schedule: IV (A) Schedules to the Balance Sheet (Amount in ₹) **CASH AND BANK BALANCES** As at 31st As at 31st SI.No. **Particular** Account No. March 2021 March 2020 A. **GENERAL REVENUE BANK ACCOUNTS** 1,51,565 19,464 056810100004696 Andhra Bank 1,68,001 1,64,189 Andhra Bank (CHD) 056810011010466 105010100026974 2,60,46,791 96,82,905 Axis Bank 10,50,954 44,88,702 Axis Bank (CHD) 105010100129220 3429553946 60,930 1,32,048 Central Bank of India ICICI Bank 3.99,124 613901114823 4,12,807 371104000034733 18,12,267 6,97,476 **IDBI** Bank 98,903 7,77,989 Indian Bank 6217920633 8,03,03,541 Indian overseas Bank (Harbour) 014301000000001 4,07,27,735 014301000000002 1,99,53,331 42,68,929 Indian overseas Bank (Estate) 014301000000003 73,043 1,06,10,457 Indian overseas Bank (EDI) 014301000007560 Indian Overseas Bank(Harbour) (CHD) 1,43,43,130 1,31,97,132 4,27,000 State Bank of India (Main) 00000030725731739 State Bank of India (Main) - EDI 00000010852663690 22,25,327 1,09,66,680 State Bank of India(Main) (CHD) 30563788654 23,007 22,392 61512160000015 92,565 53,22,922 Syndicate Bank (Harbour) Syndicate Bank (Harbour) - EDI 61512010014286 80,436 12,72,087 6,91,814 Syndicate Bank(Harbour) (CHD) 61512010023702 10,73,20,792 14,34,44,851 Total (A) OTHER FUND BANK ACCOUNTS B. 014301000002914 2,77,733 4,73,763 Indian overseas Bank (Harbour) - FSF 71,308 Indian overseas Bank (Harbour) - HBA 014301000008415 15,650 Syndicate Bank (Harbour) - Welfare 61512010020243 3,83,408 8,78,358 Total (B 6.76,791 14,23,429 Total (A+B 10,79,97,583 14,48,68,280 C. Cash on hand Total (C) 25,000 50,098



Grand Total (A+B+C)

14,49,18,378

10,80,22,583

Schedules to the Balance Sheet

DEFERRED TAX LIABILITY

Schedule: V

(Amount in ₹)

	As at 31st March 2021	As at 31st March 2020
Timing Difference on Account of Depreciation - Opening	2,20,39,55,858	1,99,13,24,482
Timing Difference on Account of Depreciation - Closing	2,34,60,75,488	2,20,39,55,858
Change in Deffered Tax Liability Charged to P&L Account	14,21,19,630	21,26,31,376



V.O.CHIDAMBARANAR PORT TRUST PROFIT & LOSS ACCOUNT

(Amount in ₹)

Particulars		For the period ending	
	Sch.	31st March 2021	31st March 2020
INCOME			
Cargo handling and Storage charges	6	3,27,33,05,077	3,59,91,42,397
Port and Dock charges	7	1,72,44,81,844	1,62,61,58,209
Railway Earnings	8	3,12,50,314	3,55,59,650
Estate Rentals	9	46,61,39,194	56,81,27,317
TOTAL OPERATING INCOME		5,49,51,76,429	5,82,89,87,573
EXPENDITURE			
Cargo handling and Storage charges	10	53,43,68,285	60,54,18,796
Port and Dock facilities for Shipping	11	52,96,75,722	65,38,91,476
Railway Workings	12	1,58,14,455	4,54,28,603
Rentable Lands & Buildings	13	28,49,74,782	26,94,31,109
Management and General Administration Expenses	14	91,41,34,936	96,77,49,948
TOTAL OPERATING EXPENDITURE		2,27,89,68,180	2,54,19,19,932
OPERATING SURPLUS		3,21,62,08,249	3,28,70,67,641
ADD: Finance & Miscellaneous Income	15	53,68,78,771	53,64,48,534
LESS: Finance & Miscellaneous Expenditure	16	2,06,60,87,929	1,69,97,52,462
NET SURPLUS BEFORE TAX		1,68,69,99,091	2,12,37,63,713
Less: Provision for Taxation			
Current Year		44,96,22,685	55,88,30,437
Pervious Years		-	-
Deffered Tax Liability		14,21,19,630	21,26,31,376
NET SURPLUS AFTER TAX FOR APPROPRIATIONS		1,09,52,56,776	1,35,23,01,900
LESS:			
Appropriation, transfer to reserves / Funds etc.			
Employees Welfare Fund		25,00,000	25,00,000
Reserve for replacement , rehabilitation and modernisation of Capital Assets		39,52,86,407	58,55,26,462
Reserve for Development, Repayment of loans and contingencies		39,52,86,407	58,55,26,462
Transfer of surplus to Funds other than GPF, Pension & Gratuity		39,94,631	39,37,380
Total Appropriations		79,70,67,445	1,17,74,90,304
SURPLUS TRANSFERRED TO GENERAL RESERVE		29,81,89,331	17,48,11,596

Sd/-

(MALLA SRINIVASA RAO)

Sd/-(SURESH BABU) Sd/-(T. K. RAMACHANDRAN, IAS)

Financial Adviser and Accounts Officer (I/C)

Financial Adviser and Chief Accounts Officer (ST)

Chairman



Schedules to Profit & Loss Account

(Amount in ₹)

	For the ne	(Amount in ₹)
	31st March 2021	riod ending 31st March 2020
SCHEDULE - 6	O TOCKMUTOTI ZOZI	O TOX INICION 2020
Income From Cargo Handling and Storage Charges		
Handling & Storage charges on General cargo	37,41,68,455	33,54,37,687
Storage of goods in Warehouse and open area	11,17,51,540	11,90,85,889
Crane and other handling equipment charges	77,60,641	1,89,76,015
Coal Handling charges - Coal Jetty	22,17,87,852	19,67,16,571
Coal Handling charges - South Break Water	34,04,36,624	34,21,22,994
Petroleum, Oils and Lubricants handling charges	9,30,87,159	10,25,48,014
Demurrage on General Cargo	2,08,37,779	1,86,75,959
Royalty from PSA SICAL	18,90,13,722	16,33,33,656
Royalty from Stevedor and Shore handling	13,19,25,713	16,30,31,150
Container handling charges at VIII Berth	86,54,96,886	1,08,53,38,722
Coal at North Cargo Berth - I	28,75,07,128	26,51,49,595
Income from NCB II Operation	*	-
Lease rent for land to BOT Operators	2,35,30,273	2,04,22,235
Revenue Share from Harbour Mobile Cranes, Floating Cranes and Mechanisation of 9th Berth	15,67,09,169	20,74,90,551
Miscellaneous Income	1,75,04,415	4,16,65,560
Cargo Handling Division	43,17,87,721	51,91,47,799
Total	3,27,33,05,077	3,59,91,42,397
SCHEDULE - 7 Income from Port and Dock Charges		el el
Towage, Mooring and Pilotage Fees	74,05,16,172	72,61,47,255
Berth Hire Charges	54,35,55,952	45,96,43,390
Port Dues	43,41,40,463	42,85,90,717
Miscellaneous Income	62,69,257	
		1,17,76,847
Total SCHEDULE - 8	1,72,44,81,844	1,62,61,58,209
Income From Railway Activity:		
Shipping Operation	22,81,840	1,95,04,165
Private Users	2,89,68,474	1,60,55,485
Total	3,12,50,314	3,55,59,650
SCHEDULE - 9	,,	,,,
Income From Estate Rentals:	a u	
Estate Rental	32,71,18,691	42,26,58,900
Water & Electricity Income	13,90,20,503	14,54,68,417
Total	46,61,39,194	56,81,27,317



V.O.CHIDAMBARANAR PORT TRUST

Schedules to Profit & Loss Account

(Amount in ₹)

	F 4	. noriod
	31st March 2021	e period ending 31st March 2020
SCHEDULE -10	CIGCINALON EVEN	O TOURIST EVE
Expenditure on Cargo Handling and Storage:		
Handling & storage of General Cargo at sheds and wharfs	7,39,27,217	7,76,23,739
Warehousing	1,29,20,343	1,18,08,438
Operation & Mtce.of Wharf Cranes & Handling equipments	2,41,83,556	3,10,84,458
Coal Jetty Installations	-	13,69,244
Oil Jetty Installations	-	-
Departmental Overheads	4,40,32,270	4,93,71,641
Trade promotion	10,54,264	10,91,754
Depreciation	7,18,34,599	8,74,67,500
Cargo Handling Division	30,64,16,036	34,56,02,022
Total	53,43,68,285	60,54,18,796
SCHEDULE - 11 Expenditure on Port and Dock facilities for Shipping (including Pilotage):		
Towing, Berthing and Mooring and Pilotage	36,70,54,846	37,76,50,953
Port Service - Dredging, Marine Survey and other services	34,00,979	10,01,63,154
Miscellaneous ship Handling facilities	13,36,419	10,93,684
Fire fighting	2,48,99,942	3,19,08,912
Departmental Overheads	1,69,77,695	2,87,72,138
Depreciation - Pilotage	1,51,28,225	1,52,50,869
Depreciation - Capital Dredging	8,78,88,752	8,78,88,752
Depreciation - Port and Dock	1,29,88,864	1,11,63,014
Total	52,96,75,722	65,38,91,476
SCHEDULE -12		
Expenditure on Railway Activity:		
Maintenance of Permanent	1,14,85,426	4,12,32,242
Way, Station Yards & Sidings		
Depreciation - Railway Work	43,29,029	41,96,36
Total	1,58,14,455	4,54,28,603
SCHEDULE – 13		
Expenditure on Rentable Lands & Buildings :		
Residential Quarters - Maintenance	16,88,55,751	15,96,26,552
Non - Residential Area - Maintenance	32,29,681	19,124
Departmental Overheads	3,90,56,209	5,06,90,638
Depreciation - Rent Land & Building	7,38,33,141	5,90,94,795
Total	28,49,74,782	26,94,31,109
SCHEDULE - 14		
Expenditure on Management and General Administration:		
Management and Secretarial Expenses	14,53,43,129	18,23,15,323
Port Security	16,37,37,455	16,54,25,14
Labour and Welfare Expenses	3,89,251	54,07,377
Medical Expenses	15,32,96,042	14,52,47,090
Store Keeping	1,04,11,941	1,11,43,175
Accounting and Auditing	11,52,90,543	11,20,31,049
Expenditure on Building, Library, etc	3,49,93,972	3,44,96,39
Engineering Services	5,65,10,841	6,16,83,094
	14,61,03,051	14,90,11,474
		11,00,11,77
Engineering Administration and Overheads	114 144 144 144 144 144 144 144	
Engineering Administration and Overheads Sundry Expenses Depreciation – Management & Gl.Admn	3,63,04,354 5,17,54,357	5,15,42,892 4,94,46,942



V.O.CHIDAMBARANAR PORT TRUST Schedules to Profit & Loss Account

(Amount in ₹)

	For the pe	riod ending
	31st March 2021	31st March 2020
SCHEDULE -15		
Finance and miscellaneous Income		
Interest on Fixed Deposit	41,50,21,876	41,49,83,445
Interest on House Building, Conveyance and Computer Advance	15,81,531	17,19,568
Profit on disposal of Capital Assets, unserviceable & surplus materials	39,96,291	-
Penalties	1,49,63,097	1,65,73,886
Harbour Entry Fees	4,18,54,228	4,28,12,243
Dividend from Subsidiaries Miscellaneous Income including interest on Cash balance	5,46,74,397	31,87,879 5,96,50,475
Income relating to Funds other than Pension , GPF& Gratuity	48,90,666	58,35,134
Items relating to previous years	(1,03,315)	(83,14,096)
Total	53,68,78,771	53,64,48,534
SCHEDULE -16	9 -	
Finance and Miscellaneous Expenditure:		
Corporate Social Responsibility	3,00,00,000	1,35,39,000
Contribution to Pension Fund & Gratuity Fund	1,95,00,00,000	1,60,00,00,000
Contribution to New Pension Fund	68,37,788	69,13,383
Bank charges	(419)	4,816
Expenditure relating to Funds Other than Pension, GPF,Gratuity	8,96,035	18,97,754
VRS Ex-Gratia	7,08,16,300	7,29,10,254
Others	75,38,225	54,84,405
Items relating to previous years.	-	(9,97,150)
Total	2,06,60,87,929	1,69,97,52,462

Sd/-(MALLA SRINIVASA RAO) Financial Adviser and Accounts Officer (I/C) Sd/-(SURESH BABU) Financial Adviser and Chief Accounts Officer (ST) Sd/-(T. K. RAMACHANDRAN, IAS) Chairman



SIGNIFICANT ACCOUNTING POLICIES

1. Basis of preparation of financial statements

The financial statements have been prepared under the historical cost convention on accrual basis and in accordance with Generally Accepted Accounting Principles in India (Indian GAAP). The said financial statements comply with the mandatory Accounting Standards issued by the Institute of Chartered Accountants of India.

2. Inventories:(Accounting Standard-2)

Inventories mainly consist of maintenance spares, tools and consumables and are valued at cost determined on weighted average basis or net realizable value whichever is less

3. Depreciation:(Accounting Standard-6)

Depreciation of fixed assets is provided on straight line method on the economic life of assets given in the directives/circulars issued by the Government of India. Assets capitalized during the year are depreciated as follows:

Assets put to use

Upto 30 days – Nil

Above 30 days and upto 180 days – Half (50%)

Above 180 days – Full (100%)

Individual assets costing less than Rs.1,00,000/- and having a life period of less than 5 years are fully charged to Revenue Account.

4. Revenue Recognition:(Accounting Standard-9)

The major sources of income of the Port are classified as follows:

- i. <u>Cargo related service charges</u> consisting of wharfage, storage charges, cargo handling equipment hiring.
- ii. Royalty from BOT Operator for VII Berth Container Terminal.
- iii. Revenue share from PPP operation of VIII Berth & Other equipment, etc.,
- iv. Licence Fees from PPP operator for the licensing of water front area and back up area.



- g. An amount of ₹ 1,73,26,000/- has been remitted by M/s. Green Star Fertilizer Ltd., Tuticorin (the H1 bidder) for Liquid storage Tank constructed by M/s. Chemplast Tank Farms and as per the order of Hon'ble High Court, the amount remitted has been deposited in Escrow Account with Indian Overseas Bank and the case is still sub judice confirmed
- h. Miscellaneous Expenditure represents expenditure incurred on Ex-gratia payments to the employees retired under SVR Scheme during 2016-17 which have been deferred for amortization for five years from 2016-17 to 2020-21 and accordingly the final installment of amortization of ₹7.08 crores has been charged during the Financial year to Revenue.
- i. As per the directions of the then Ministry of Shipping, Port has entered in to a SPV formed for the purpose of Development of Kanyakumari Port as M/s. Kanyakumari Port Limited with 40% Share, where Chennai Port and Ennore Port are also shareholders at 40% and 20% share respectively. Port has made an investment of ₹ 2.00 lakhs as Share Capital. An amount of ₹ 12.74 Crores incurred towards various purposes for development of new Port which is reimbursable by Ministry or M/s. Kanyakumari Port Limited.
- Contingent Liability not provided for in the books of Accounts, owing to uncertainty in nature and which are disputed, are as follows;
 - i. The demand from Tamil Nadu Government towards Seignorage Fees ₹ 1.18 crores and the interest demand of ₹ 5.39 crores has not been provided, since it is considered as non payable & exempted for Port.
 - ii. The cases filed by Tamilnadu Water Supply and Drainage Board (TWAD Board), M/s. Eco Protection Pvt. Ltd., M/s. Flemingo Duty Free Shop, M/s. Jan De Nul Pvt. Ltd., M/s. Microtroll Sterlisation, M/s. Tebma Shipyards, M/s. P. Vetrivel & Dinakaran, etc has an overall liability and all the cases are pending before various legal forums for disposal. The details of cases have been enclosed as Annexure I.
 - iii. Erstwhile Service Tax Department filed a case against K.Pushpakumar, a contract Marine Pilot for Nonpayment of Service Tax in which VOCPT has also been made a Party, which at present is sub judice and not quantifiable.
 - iv. Service related cases are pending before various forum of the Court of Law, challenging appointments, promotion, seniority, MACP, regularization, TA&DA, etc and in certain cases Port has been made as Garnishee on the loan obtained by the Port employees which is neither quantifiable nor has major bearing on the revenue /expenditure on the Port account, hence the same is not specifically stated.



- v. No provision is considered for disputed Income tax and Service tax demands which are under appeal proceedings before various Authorities based on the legal opinions since these demands are not sustainable in law. (Annexure –II).
- k. Amounts not considered in books as income due to its uncertainty in nature. The details are as follows:
 - i. Port has entered agreements with various firms on several kinds of project. In that, some firms have approached various legal forums on the issues like encashment of Bank Guarantee; deduction of Liquidated Damages & TDS; claim on differential amount; royalty charges, etc. The amount involved in the same cannot be included in the book of accounts as it is disputed and uncertain in nature. Such cases details are enclosed as Annexure III.
 - ii. The License Fee / Lease rental income receivable which are disputed due to court cases being / subjudice are not accounted as income in books of accounts. Similarly, the MGT dues of those parties for which the agreement has not been executed and disputed has not been accounted owing to its uncertainty.
 - iii. A case on Regional Provident Fund Commissioner against the belated transfer of the then TPT CHLP subscribers GPF balance upto 31.12.2002 along with interest has been filed before Madurai bench of Hon'ble High Court of Madras. As per the Judgment dated 18.12.2019, EPFO had been requested to pay ₹ 20,46,41,319/towards interest apart from Principal of ₹ 62,426/- and interest thereon of ₹ 1,92,60,554/-. EPFO, Delhi has been addressed for refund. Total amount receivable from EPFO is ₹ 22,39,01,873/- comprising of Principal of ₹ 34.23 Lakhs and interest of ₹ 2,204.79 Lakhs. Contempt notice is under preparation by Legal Section.
 - iv. M/s. PSA SICAL Terminal Ltd., BOT Operator operating VII Berth, has filed appeals at various legal authorities (Annexure IV). Due to these various cases & Court orders, Port has accounted the royalty payment @ ₹1.50 crores per month as per Orders of Hon'ble High Court of Madras, Madurai Bench, though royalty payable as per agreement is different.
- Obsolete assets are identified, survey reported and disposed off by auction. On completion of disposal, the same shall be removed from the Block of Assets duly identifying the same.
- m. The work of Physical Verification of Fixed Assets has been awarded to M/s. JN Gupta & Co., Chartered Accountants, through Tender process and the Consultant firm has confirmed that, the Physical Verification of Fixed Assets has been completed and the data has been shared to the Concerned Department Nodel Officers for confirmation



and the confirmation for the same is still pending". The Port's Department Nodel Officers are in the process of confirming the draft Report and hence, the final reports are yet to be received from M/s. J N Gupta & Co.

The Physical verification of Investments, Inventories and Tools & Plants are being done anually

n. Wherever considered necessary, the figures have been re-grouped / rearranged for comparison / presentation purposes including previous year figures.



Cases Filed against Port and Pending before various Forums

А	n	n	P	Y	11	re	-	ı

		Д						
SI No		Case Ref No	Brief of the case	Amount Involved	Level of Court	Advocate Name	Last hearing and status of the case	
1.	TWAD Board	Appeal for OS 768 & 865 /2013 - CMP No. 1252/2020 & OSA /30/2020 CMP No. 587/2020	Port by TWAD actoropy of Port abolloged the share of	19 crores	High Court, Madras	Yaswanth.S	27.01.2020 For admission	
2.	M/s. ECO Protection Engineers	WP(MD) No. 20483 of 2016	Claiming payment for STP unit build, operate and maintenance consideration as per tender	33 lakhs	High Court, Madurai	Yaswanth.S		
3.	M/s. Flemingo Duty Free shop	CMA(MD) No. 51237 & 51238 of 2020 filed by VOCPT and EP No. 2 of 2021 filed by M/s. Flemingo.	Ferry Service operation was provided to M/s Flemingo Duty Free Shop during 2012. The firm has claimed an amount of Rs.8 crores (approximately) towards BG encashment and LD recovered by Port. The appeal filed by Port has been ordered in favour of the firm before the Principle District Court, Tuticorin. OP/173/2016 & OP/143/2015 case disposed on 12.09.2021. The district court has passed Orders in favour of the petitioner(flemingo). Against the Order, appeal filed by respondent (VOCPT) vide CMA(MD) 51237 & 51238 of 2020 in High Court Madurai and Executive petition has been filed by M/s. Flemingo on the district court order.	10 crores	District Court	Sundaram	Last hearing on 22.04.2021 for counter	
4.	M/s. Jan de nul	OSA No. 101/2020	Appeal before the Single Judge of High Court of Madras and the Single Judge Confirmed the order of the Tribunal. Now Port has filed Second appeal before the Division bench of the High Court of Madras, wherein vide order dated 28.02.2020 has directed the Port to pay Rs.30 crores and on further arguments the Hon'ble High Court has passed the order.	70 crores	High Court, Madurai	Yaswanth.S	Case disposed on 15.03.2021. Order copy yet to be received.	
5.	M/s. Tebma shipping	OP 365/ 2014	Appeal against arbitral award issue related to poor workmanship of tug	amount not quantifiable	High Court, Madurai	Yaswanth.S	24.03.2021 for final disposals /arguments	
6.	M/s. Micro troll Sterilization	WP(MD) No:7100/2009	To cancel the alternative allotment and return the security deposit/upfront premium paid	10 lakhs	High Court, Madurai	Yaswanth.S	17.03.2020 for final hearing	
7.	M/s. P. Vetrivel & Dinakaran	CP (No) 135/1992 & CP (No) 155/1992	To calculate piece rate incentive correctly as did before 1.1.2000	amount not quantifiable	Labour Court, Tirunelveli	P.S. Sundaram	21.04.2021 stay	



SI No	Party Name	Case Ref No	Brief of the case	Amount Involved	Level of Court	Advocate Name	Last hearing and status of the case
8.	M/s. Tuticorin Corporation	WP (MD) 7157 of 2016	The Local Authority i.e., the Commissioner, Thoothukudi Corporation has claimed Vacant Land Tax of Rs. 8.15 Crores on the Port. Consequent on the stand taken by the port not to pay the Property Tax, considering it is exempted from payment of Tax, the Commissioner of Thoothukudi Corporation has filed a petition before Hon'ble High Court of Madras, Madurai Bench. The Hon'ble High Court of Madras, Madurai Bench has closed the writ petition filed by the Commissioner, Thoothukudi Corporation stating that Port should pursue its case before the Commissioner and invite an order in this regard, if at all the Port beleives that it is entitled to exemption. In this regard, Port is in the process of pursuing the case to obtain exemption by putting forth the argument stating that the Port is a local Authority like the Corporation and Panchayat where all the facilities are its own and none are provided by the Corporation and hence, no assessement of its Property to tax as per Section 124 (b) of T.N. Act 1925 should be made, i.e., the council may, with the sanction of the Government, exempt any local area from the whole or a portion of such tax on the ground that such area is not deriving any or full benefit for the water supply and drainage or from the lighting system.	8.15 Crore	High Court, Madurai	A. Arivuchandran	The Case was disposed on 21.08.2019 with the observation that the case in premature.
9.	M/s. Chemplast Sunmar	OP no. 58 of 2017	The arbitration award was in favour of M/s Chemplast Sunmar, the same is challenged by Port in District Court and it is pending for disposal. Hence the same is not considered for inclusion	Rs 1,73,74,687 @15% interest per annum.	Principle District Judge, Tuticorin	P.S. Sundaram	Reserved for orders on 01.06.2021



TAX DEMANDS

Annexure - II

(Rs. in Crores)

SI No	Last Letter No. and date	Order Ref	Brief of the case	Assessment Year	Tax Demand	Present Status
	Appeal filed before Commissioner (Appeals) on 30.01.2018. Notice for dt:19.11.2019 for Personal Hearing on 27.11.2019	Order U/s 143(3) rws 147 dt.28.12.2017 Before the DCIT Circle-I, Tuticorin.	The issue involved in this case is validity of reopening the assessment, allowability of depreciation and Pension payments.	2011-12	9.06	The Personal Hearing attended by Port and made Written submissions. The Pronouncement of Order by Commissioner (Appeals) is awaited.

2. SERVICE TAX

1. INCOME TAX

(Rs. in Crores)

SI No	Last Letter No. and date	Order Ref	Brief of the case	Tax Demand	Present Status
1.	SLA No.33260-33261/2017 dt.4.12.2017	CESTAT order No:41663-41664 dt:04.12.2017	Non payment of Service Tax on Royalty Charges collected from M/s.PSASical. At present, Appeal pending before Hon'ble Supreme Court of India.	5.77	The Hearing yet to be Posted. The Work entrusted to M/s.Lakshmikumaran & Sridharan Attorneys
2.	Order of Appeal No.417/2018 dt.19.11.2018	O-i-O No.06/JC/ST/ 2015 dated 13.1.2015	Port filed Writ Petition before High Court against 06/JC/ST/ 2015 for Short payment of Service Tax by Incorrect Rate of Service Tax -FY 2004-05	0.15	The Hearing before Hon'ble High Court of Madras (Madurai Branch) Posted on 17.09.2020 & 07.04.2021 and attended by Lakshmikumaran & Sridharan Attorney's. Further Hearing awaited.
3.	Order of Appeal No.418/2018 dt.19.11.2018	O-i-O No.02/JC/ST /2015 dated 27.2.2015	Port in the process of filing Writ Petition before High Court against 02/JC/ST/2015 against demand of Service Tax on Cleaning Charges Collected by the Port.	0.15	_



2. SERVICE TAX (Rs. in Crores)

SI No	Last Letter No. and date	Order Ref	Brief of the case	Tax Demand	Present Status
4.	A.NO; 19/2019 dt.25.02.2019	O-i-O 36/JC/ST/ 2018 dated 26.12.2019	Demand of Service Tax under Reverse Charge Mechanism on Rent a Cab and Man Power supply for the Period October 15 to June 17 treating Port as "Body Corporate", as against "Autonomous Body under Ministry of Ports. Shipping & Waterways, Government of India".	1.47	Commissioner(Appeals) vide Order dated 04.06.2020 has remanded back the Case to JC,Tirunelveli. Port made written submissions and further action of Service Tax Deprtment is awaited.
5.	Order-in-Original MDU-ST- COM-02/2019 dated 30.04.2019	SCN 02/2017 dated 11.02.2017	Demand of Service Tax for Audit paras raised by the Audit conducted by Service Tax Department for FY 2012-13, 2013-14 and 2014-15 in respect of payment of Service Tax RCM on Works Contract, Railway Payments, Water & Electricity Charges and Differential Estate rental and Differential value of Service Tax on Revenue-CHD Division.	5.12	Appeal Pending before CESTAT, Chennai. The Hearing yet to be Posted. The Work entrusted to M/s.A.John Mories & Co
6.	Order in Original 03/2020 dt.28.02.2020	SCN 23/2019 dt:19.04.2019	Directorate General of GST Intelligence, Chennai issued Show cause notice dated 19.4.19 from in respect of Non payment of Service Tax on Royalty Charges from PSA Sical and Rent from M/s.TANGEDCO(TTPS) and Other disputed Lessee's for the amount receivable under dispute (Commissioner(Adjn) has passed Order dt: 28.02.2020 for Service Tax demand of Rs.77.81 Crores. Port has filed Appeal before CESTAT, Chennai.	77.81	Appeal Pending before CESTAT, Chennai. The Hearing yet to be Posted. The Work entrusted to M/s.Lakshmikumaran & Sridhran Attorneys
7.	A.No: 17/2021 dt:29.03.2021.	O.I.O 01 /JC/ST/ 2021dt:03.02.2021	Audit conducted by Service Tax department in respect of CENVAT Credit for the Period of Tran 1-April 16 to June 17. The issue involved are demand of Service Tax on Input Tax Credit taken for M/s.Jan de Nul dredging Payments and reversal of Service Tax paid on M/s.INS Kattabomman as receipts as+ Input Tax Credit.	0.92	Appeal Pending before Commissioner (Appeals), Madurai. The Hearing yet to be Posted. The Work entrusted to M/s.J.Thomas Fernando & Co.,.



2. SERVICE TAX

(Rs. in Crores)

SI No	Last Letter No. and date	Order Ref	Brief of the case	Tax Demand	Present Status
	DIN:20201259X O0000111A67 dt:29.12.2020	Show Cause Notice 03/2020-ST dt.29.12.2020	Short payment of Service tax on services provided & Received by Port under Reverse Charge basis (Oct 2015 to June 2017) treating Port as "Body Corporate", as against "Autonomous Body under Ministry of Ports, Shipping & Waterways, Government of India".	7.76	Port in the process of furnishing the reply. Work entrusted to A.Johnmories & Co.
- 1	C. No. V/ST/15/02/2021- Adjn dt: 20.04.2021	SCN:01/2021 dt:20.04.2021	The issue related to issue of duplicate invoices with different date for M/s.Greenstar Fertiliser Ltd. The case referred to Port Tax Consultant for preparation of reply	(Not Quantified)	Port in the Process of furnishing the reply. The Work entrusted to A.Johnmories & Co.
			Total	99.15	



Annexure- III

	Claim on charges of Penal Berth Hire & Railway Siding, BG, LD, TDS, etc (Rs. in Crores)									
SI No	Party Name	Case Ref No	Brief of the case	Amount Involved	Level of Court	Advocate Name	Last hearing and status of the case			
1.	M/s. Seaport Logistics	Arb OP 42 of 2019 & 46 of 2019	Claiming damages for loss and deducted performance security amount in the floating crane project	Rs.3.01 Cr by Port and Rs. 3.53Cr by M/s. Sea Port	PDJ, Thoothukudi	Neelaveni.V	21.04.2021 Arguments			
2.	M/s. DBGT	OP No. 979/2019	Challenging the arbitration award - claiming reduction in revenue share, license fee refund	approximately Rs. 100 Crores	High Court, Madras	Yaswanth.S	13.04.2021 Notice of motion			
3.	M/s. Vendanta Limited	WP(MD) NO. 13795 of 2016	Challenging the demand notice issued for payment of short levy on thermal coal imported for power plant	1.00	High Court, Madurai	A. Arivuchandran				
4.	M/s. Mukand Ltd.,	OS/103/2015	Claiming the contract consideration on contractor employee's account instead of the depositing in the contractor's account	1.51	I ADJ, Tuticorin	P.S. Sundaram	15.04.2021 Issues			
5.	M/s. Tuticorin Ship Agents Associate	WP(MD) No. 6366 of 2017	Challenging the trade notice issued on penal berth hire charges	Non quantifiable	High Court, Madurai	Neelaveni.V	yet to be listed			
6.	M/s. PSTS Logistics & M/s. Sea Port	WP(MD) No. 25484 of 2018 & 25485 of 2018	Challenging the revision of railway siding charges and retrospective demand	0.37	High Court, Madurai	A. Arivuchandran	31.01.2019 For admission			
7.	M/s. Hari & Co	WP(MD) No. 3965 of 2020	Challenging the revision of railway siding charges and retrospective demand	0.04	High Court, Madurai	, , , ,	27.02.2020 For admission			
8.	M/S. Gac Shipping India Pvt. Ltd.,	WP(MD) 19160-63 of 2017	Challenging the penal berth hire charges retrospectively	Non quantifiable	High Court, Madurai	A. Arivuchandran	Yet to be listed for hearing			
9.	M/S. Raja Agencies Through Its Partner, D.Devaraj	WP(MD) No.5988 of 2020	Challenging the revision of railway siding charges and retrospective demand	0.10	High Court, Madurai	A. Arivuchandran	Yet to be listed for hearing			



Appeals filed by M/s. PSA Sical Terminals Limited

(Rs. in Crores)

SI. No	Party Name	Case Ref No	Brief of the case	Claim Involved (In cr.)	Level of Court	Advocate Name	Last hearing a nd status of the case
1.	TAMP	Wa1845/ 2009	TAMP filed case against PSA Sical claiming loss for non-implementation of its order		High Court, Madras	Yaswanth.S	yet to be listed
2.	PSA Sical Terminals Ltd.,	WMP No. 17399 of 2019 in WP No. 3851 /2010	To set aside the TAMP order for revision of rates	Amount not quantifiable	High Court, Madras	Yaswanth.S	13.08.2019 Miscellaneous petition
3.	PSA Sical Terminals Ltd.,	A.2106/2016	To withdraw the balance 3Cr amount deposited in HC, Madras	3.00	High Court, Madras	Yaswanth.S	Not listed
4.	PSA SICAL	Arbitration	Strenghthening of the berth, not to pay MGT and not to deduct BG	Amount not quantifiable	High Court, Madras	Yaswanth.S	yet to be listed
5.	PSA Sical Terminals Ltd.,	SLP No.33260 -33261/2017 CA No.003699 - 003700/2018	To set aside HC order setting aside the Arbitration award allowing change from royalty to revenue share	1500.00	Supreme Court, Delhi	Keshav Thakur	20.04.2021 For final hearing



NOTES TO PROFIT AND LOSS ACCOUNT

Various items of Income and Expenditure:

- 1) The details of income and expenditure are available in Schedules annexed to the Profit and Loss Account for the year ended 31.03.2021.
- 2) The amount provided for depreciation, renewals, or diminutions in value of Fixed Assets are furnished in the Schedule 3 to the Balance Sheet.
- 3) There is no instance of any asset not provided for depreciation during the year with respect to the policy of providing Depreciation of Assets in use for more than 30 days.
- 4) For the Financial Year 2020-21, provision for taxation is made for ₹44.96 Crores.
- 5) Liabilities provided for specific outstanding in the Books of Accounts on provisional basis, whereas Contingencies are not specific commitments and hence not provided for.
- 6) Provisions to the statutory Reserves viz., Fund from Replacement, Rehabilitation and Modernization were made @ 3% of the Capital employed during the year. Capital employed has been taken as Net Fixed Assets and Net Current Assets reported in the Balance Sheet.

7) Expenditure incurred on specified heads:

A statement showing the total Expenditure on various specified heads are made available in the Additional Schedule annexed to the Profit and Loss account as Appendix.

8) Income from Investments:

The total interest earned on investments for the year 2020-21 is ₹41.50 Crores in respect of General Revenue

9) Dividend receipts from subsidiary companies is NIL.

10) Amount paid / payable to Auditors .:

A claim of ₹ 61.42 lakhs based on the 5th pay commission pay-scale is received for the Financial Year 2018-19 on adhoc basis and paid to C&AG during the Financial Year 2020-21. While forwarding the claim, the C&AG has informed that, "The daily rates of audit fee pertaining to the period 2005-06 to 2018-19 is under revision on account of Sixth and Seventh Central Pay Commission and on receipt of the revised rates from the Ministry of Finance, necessary supplementary claim towards arrears of audit fee for the above period will be preferred". No claim has been received from C&AG for conducting concurrent audit in respect of Financial Year 2019-20. However, provisions of ₹ 64.00 lakhs each have been made for Financial year 2019-20 and 2020-21.

11. The value of total purchase of stores and materials made on capital account but not included in the capital account is Nil.



- 12. The accounting policies followed for preparation of Balance Sheet and Profit & Loss Account are given in the Notes on Accounts appended to Annual Accounts for the year 2020-21.
- 13. The earnings on foreign exchange is NIL. However, rates for certain ship related services are fixed in US\$ rates but collected in equivalent Indian Rupees Income received on US\$ denominated tariff during 2020-21 is ₹ 151.48 Crores.

Quantitative Information:

- 1) Installed capacity of the Port: 65.90 million tonnes.
- ii) Quantity of Cargo handled by Port is 31.80 Million tonnes.

14) Details of Staff Strength:

Category wise Sanctioned strength and Actual strength of employees of Board as on 31st March 2021 are furnished hereunder:

SI. No	Particulars	Operational Depts.	Engg. Depts.	Admn. Depts.	Total
1	Number of Employees		(In No	s)	
a.	Actual Strength				
	Port	243	123	65	431
	CHD	187	-	-	187
	Total	430	123	65	618
b.	Sanctioned Strength				
	Port	434	319	189	942
	CHD	287	_	_	287
	Total	721	319	189	1,229
11	Salaries and Wages		(in ₹ cro	res)	
	Expenditure on salaries including wage arrears, overtime, PLR, EL encashment	52.33	13.19	13.08	78.60





भारतीय लेखापरीक्षा एवं लेखा विभाग कार्यालय महानिदेशक वाणिज्यिक लेखापरीक्षा, चेन्नै

Indian Audit and Accounts Department

Office of the Director General of Commercial Audit, Chennai

No. DGCA/R-II/CA-III/VOCPT/SAR/4-15/2021-22/114

Dated: 08.10.2021

To

The Secretary, Ministry of Shipping, Transport Bhawan, No. 1 Parliament Street, New Delhi 10 001.

Sir,

Sub: Separate Audit Report on the revised accounts of V.O. Chidambaranar Port Trust for the year 2020-21 - Regarding.

I forward herewith the Separate Audit Report on the revised accounts of V.O. Chidambaranar Port Trust for the year 2020 - 21.

A copy of the Audit Report and the revised Accounts as presented to Parliament may be sent to this office and four copies thereof may be sent to the Director General (Commercial), O/o the Comptroller and Auditor General of India, Pocket 9, Deen Dayal Upadhyaya Marg, New Delhi 110 124.

The dates of presentation of the Accounts and Audit Report to Parliament may kindly be intimated to this office.

The receipt of this letter with enclosures may be acknowledged.

Yours faithfully,

Sd/(Devika Nayar)
Director General of Commercial Audit, Chennai

Encl. as above

इंडियन आईल भवन, स्तर — 2, 139, महात्मा गाँधी मार्ग, चेन्नै 600 034 Indian Oil Bhavan, Level-2, 139, Mahatma Gandhi Road, Chennai - 600 034 Tel:044-28330147 Fax: 044-28330142/45 e-mail: pdcachennai@cag.gov.in



No. DGCA/R-II/CA-III/VOCPT/SAR/4-15/2021-22/115

Dated: 08.10.2021

Copy of the Separate Audit Report along with Annexures on the revised Accounts of V.O. Chidambaranar Port Trust, Tuticorin for the year 2021-21 and Management Letter are forwarded to the Chairman, V.O. Chidambaranar Port Trust for placing the same before the Authority. A copy of the Hindi version of the Accounts, Audit Report and Audit Certificate as presented to the Parliament may be sent to this office and four copies thereof may be sent to the Director General (Commercial), O/o. the Comptroller and Auditor General of India, Pocket 9, Deen Dayal Upadhyaya Marg, New Delhi 110 124.

(DEVIKA NAYAR)
Director General of Commercial Audit, Chennai

Place: Chennai Date: 08.10.2021

No. DGCA/R-II/CA-III/VOCPT/SAR/4-15/2021-22/116

Dated: 08.10.2021

Copy of the Separate Audit Report along with Annexures and Audit Certificate for the year 2020-21 and Management letter of V.O. Chidambaranar Port Trust, Tuticorin is forwarded to the Director General (Commercial), O/o. the Comptroller and Auditor General of India Pocket 9 Deen dayal Upadhyaya Marg, New Delhi 110 124 with reference to Headquarters email No. 470/CAIII/DGCA/Chennai/SAR/VOCPT/2020-21/47-2021 dated 06.10.2021

/sd/ (DEVIKA NAYAR) Director General of Commercial Audit, Chennai

Place: Chennai Date: 08.10.2021



SEPARATE AUDIT REPORT OF THE COMPTROLLER & AUDITOR GENERAL OF INDIA ON THE REVISED ACCOUNTS OF V.O. CHIDAMBARANAR PORT TRUST FOR THE YEAR ENDED 31 MARCH 2021

We have audited the attached Balance Sheet of V.O. Chidambaranar Port Trust, (Port) Tuticorin as at 31 March 2021 and the Profit & Loss Account for the year ended on that date under Section 19(2) of the Comptroller & Auditor General's (Duties, Powers & Conditions of Service) Act, 1971 read with Section 102 of the Major Port Trusts Act, 1963. These financial statements are the responsibility of the Port's management. Our responsibility is to express and opinion on these financial statements based on our audit.

- 2. The Separate Audit Report contains the comments of the Comptroller & Auditor General of India (CAG) on the accounting treatment only with regard to classification, conformity with the best accounting practices, accounting standards and disclosure norms, etc. Audit observations on financial transactions with regard to compliance with the Law, Rules & Regulations (Propriety and Regularity) and efficiency-cum-performance aspects, etc., if any are reported through Inspection Reports / CAG's Audit Reports separately.
- 3. We have conducted our audit in accordance with auditing standards generally accepted in India. These standards require that we plan and perform the audit to obtain reasonable assurance about whether the financial statements are free from material misstatements. An audit includes examining, on a test basis, evidences supporting the amounts and disclosure in the financial statements. An audit also includes assessing the accounting principles used and significant estimates made by management, as well as evaluating the overall presentation of financial statements. We believe that our audit provides a reasonable basis for our opinion.

4. Based on our audit, we report that:

- I. We have obtained all the information and explanations, which were necessary for the purpose of our audit, other than the basic records of M/s PSA SICAL, M/s Imcola Crane Company Pvt. Ltd, M/s Seaport Logistics Pvt. Ltd, M/s DBGT Pvt Ltd, M/s NTPL, M/s TCTPL & M/s Chennai Radha Engineering Works Pvt. Ltd in order to certify the total revenue and corresponding share of revenue received by V O Chidambaranar Port Trust as per Concession Agreement with M/s PSA Sical, M/s Imcola Crane Company Pvt. Ltd, M/s Seaport Logistics Pvt. Ltd, M/s DBGT Pvt Ltd, M/s NTPL, M/s TCTPL & M/s Chennai Radha Engineering Works Pvt. Ltd.;
- ii. The Revised Balance Sheet and Profit and Loss Account dealt with by this report have been drawn up in the format approved by the CAG under Section 102 of the Major Port Trusts Act, 1963;
- iii. In our opinion, proper books of accounts and other relevant records have been maintained by the V.O. Chidambaranar Port Trust as required under Section 102 of the Major Port Trust Act, 1963 in so far as it appears from our examination of such books.



A. Balance Sheet

Application of Funds - Current Assets, Loans & Advances

- iii. Current Assets Sundary debtors
- a. Government ₹ 47.16 Crore

The above head includes an amount of 9.56 crore being amount due from Tamil Nadu Warehousing Corporation Ltd (TNWCL) on account of lease rent, penalty receivable on Minimum Guaranteed Traffic (MGT), electricity and water charges which was accounted during the period 2013-14 to 2019-20. TNWCL had surrendered the godowns in March 2015 and disputed the claims of VOCPT since then.

Referense is invited to Port's Accounting Policy on revenue recognition (4.ix) which states That "wherever the claim is disputed for payment and pending as on balance sheet date the Same is being recognized on receipt basis." The above recognition of the claims receivables is against the above stated accounting policy of the Port, Consequently, the Sundry Debtors and Surplus for the year is overstated by 9.56 crore.

B Revision of accounts

The Port revised its accounts based on the audit observations issued by CAG. As a result, There was a decrease in the Surplus after tax by 2.83 Crore.

C Grants-in-aid

The opening balance of Grant-in-aid was Nil, however, an amount of 4.22 crore was Receivable at the beginning of the year. During the year, an amount of 10.00 crore was Received which was fully utilized. As such, closing balance of Grant receivable as on 31March 2021 was 4.22 crore

D Management Letter

Deficiencies which have not been included in Audit Report are brought to the notice of the Chairman, V.O Chidambaranar Port Trust, through a Management letter to be issued Separately for remedial/corrective action.

- V. Subject to our observations in the preceding paragraphs, we report that the revised Balance Sheet and profit and Loss Account dealt with by this report are in agreement with the Books of accounts.
- vi. In our opinion and to the best of our information and according to the explanations given to us, the said financial statements read together with the Accounting Policies and Notes on Accounts, and subject to the significant matters stated above and other matters Mentioned in Annexure I to this Audit Report give a true and fair view in conformity with Accounting principles generally accepted in India:



- a. in so far as it relates to the revised Balance Sheet, of the state of affairs of the
 V.O.Chidambaranar Port Trust as at 31 March 2021; and
- b. in so far it relates to revised Profit and Loss Account of the profit for the year ended on that date.
- 5. A review of accounts howing the summarized financial results of the V.O. Chidambaranar Port Trust for the last three years is given in **Annexure II.**

For and on behalf of the Comptroller & Auditor General of India

(DEVIKA NAYAR)
Director General of Commercial Audit, Chennai

Place : Chennai Date : 08.10.2021



ANNEXURE I

1) Adequacy of Internal Audit:

The internal audit of the Port for the period 2020-21 was not completed. Internal audit Work has been entrusted to a firm on 28.06.2021 for the backlog period of 30 months From October 2018 to March 2021

2) Adequacy of Internal Control System:-

Internal Control system was inadequate and not commensurate with the size and nature of the Port.

3) Physical Verification of Fixed Assets

The Physical verification report of Fixed Assets for the period 2020 -21 were not Produced to audit

4) System of Physical Verification of Inventories

The certificates of Physical Verification of Inventories, Tools and plants for the period 2020 -21 were not produced to audit.

5) Regularity in payment of statutory dues

The Port was regular in payment of statutory dues.



ANNEXURE-II

FINANCIAL PERFORMANCE

The following table summarizes the financial position of the VOCPT at the end of each of the three years ending 31 March 2019, 2020 and 2021

I. FINANCIAL PERFORMANCE

Particulars		(Rs. in Crore)			
Farticulars	2018-19	2019-20	2020-21		
A. SOURCES OF FUNDS					
(I) Capital Reserves	1663.18	1663.18	1,663.18		
(ii) Revenue Reserves	3.55	22.56	51.25		
(iii) Statutory Reserves	162.69	279.79	358.85		
(iv) Pension, Fund, Gratuity Fund, HBA, SPL. FMB	0.23	0.25	0.26		
(v) Current Liabilities & Provisions	621.82	591.40	664.17		
(vi) Deferred Tax Liability	199.13	220.40	234.64		
Total (A)	2650.60	2,777.58	2,972.32		
B. APPLICATIONS OF FUNDS :					
Gross Block (from schedule 3 to Balance sheet)	1625.87	1,681.99	1,719.15		
Less: Depreciation (from Balance Sheet liability side)	312.26	343.71	373.78		
Net Fixed Assets	1313.62	1,338.28	1,345.36		
Work-in-progress	164.16	111.87	131.37		
Investments (from Balance Sheet)	618.13	738.60	859.16		
Current Assets (from Balance Sheet)	554.69	588.83	636.43		
Total (B)	2650.60	2,777.58	2,972.32		
C. Working Capital	-67.14	-2.57	-27.74		
D. Net Worth	1829.42	1,965.53	2,073.29		
E. Capital Employed	1246.48	1,335.71	1,317.63		
F. Return On Capital Employed (Percentage)	3.62	10.12	8.31		

Note: Working Capital represents Current Assets minus Current Liabilities & Provisions

Capital Employed represents Net Fixed Assets plus Working Capital

Rate of return represents percentage of net surplus (before appropriations) to Capital employed

Net worth represents Capital Reserves, Revenue Reserves and Other (Statutory) Reserves plus surplus / less accumulated deficits

II. Operating results	(Rs. in Crore)			
Particulars	2018-19 2019-20 2020-			
a) REVENUNE				
(I) Operating Income	519.50	582.90	549.52	
(ii) Non-Operating Income	29.65	53.64	53.69	
TOTAL (a)	549.15	636.54	603.21	
b) EXPENDITURE				
(I) Operating Expenditure	267.16	254.19	227.90	
(ii) Non-Operating Expenditure	209.84	169.98	206.61	
TOTAL (b)	477.00	424.17	434.51	
c) Net Surplus (before tax)=(a)-(b)	72.15	212.37	168.70	
d) Less: Provision for deferred tax liability	16.70	21.26	14.21	
Provision for Income Tax	10.32	55.88	44.96	
TOTAL (d)	27.02	77.14	59.17	
e) Net Surplus (after Tax) = (c) - (d)	45.13	135.23	109.53	
f) Total Amount available for appropriation	45.13	135.23	109.53	



g) Less: Transfer to Reserve Funds etc.	38.08	117.75	79.70
h) Less : Surplus transferred to General Reserve	7.06	17.48	29.82
I) Percentage of Net Surplus to (After tax)			
(I) Operating Income	8.69	23.20	19.93
(ii) Net fixed Assets	3.44	10.10	8.14
(iii) Net Worth	2.47	6.88	5.28
j) Ratio Analysis (Liquidity and Solvency)			
(I) Percentage of Current Assets to Current Liabilities	89.20	99.57%	95.82%
(ii) Percentage of Quick Assets to Current Liabilities	4.55	25.32%	22.18%
(I) Percentage of Sundry Debtors to Operating Income	16.15	18.67%	22.89%





Statement A

REPLY TO SEPARATE AUDIT REPORT FOR THE YEAR 2020-21 ANNUAL ACCOUNTS

Sl.No.	Audit Para	Port's Reply
A	Balance Sheet	
1	Application of Funds - Investments	
	Application of Funds - Current Assets, Loans & Advances iii. Current Assets - Sundry debtors a. Government - Rs. 47.16 Crore The above head includes an amount of Rs.9.56 crore being amount due from Tamil Nadu Warehousing Corporation Ltd (TNWCL) on account of lease rent, Penalty receivable on Minimum Guaranteed Traffic (MGT), Electricity and Water charges which was accounted during the period 2013-14 to 2019-20. TNWCL has surrendered the godowns in March 2015 and disputed the claims of VOCPT since then. Reference is invited to Port's accounting Policy on revenue recognition (4. ix) which states that, "Wherever the claim is disputed for payment and pending as on Balance Sheet date the same is being recognized on receipt basis". The above recognition of the claims receivables is against the above stated accounting policy of the Port. Consequently, the Sundry debtors and Surplus for the year is overstated by Rs.9.56 crores.	In the regard, it is stated that the V.O.C Port Trust had allotted land admeasuring 47,647.42 Sq. m to M/s. TNWHC for a period of 30 years lease basis comprising of 3 allotments. Out of the Lease land admeasuring of 47,647.42 Sqm, the land admeasuring of 37,647.42 Sqm. expired on 26.09.2008, which was further extended upto 26.09.2019. The balance two Lease of land admeasuring of 5,000 Sqm each expires on 16.03.2025 and 05.12.2030, respectively. M/s. TNWHC, vide their letter dated 29.12.2014, informed that, due to poor occupancy, and no scope for increase in the business, it was requested by M/s. TNWHC for the closure of the warehousing operation in the Port land and requested for Termination of Lease with effect from 01.02.2015, vide their letter No.Rc.6328/2011/E4, dated 22.01.2015. Subsequently, M/s. TNWHC, vide letter dated 13.11.2015, had also requested the Port for the possession of 15 Nos of the warehouse buildings and office



Sl.No.	Audit Para	Port's Reply
		building for the purpose of temporary usage on short term lease basis. Further, M/s. TNWHC had also requested to take action to put up for sale by adopting due tender procedure and also to adjust the outstanding dues to be paid by M/s.TNWHC towards lease rent.
-		Based on the request of M/s. TNWHC, 15 no of godowns were temporally taken over by Port on 28.01.2016 and the godowns are being allotted by the port to port - Users on rental basis for storage of the cargoes.
		Simultaneously, Port had also explored the possibility for sale by floating tenders for usage fo the warehouse as desired by M/s.TNWHC. But, no offer was received for 15 nos. of warehouses by way of sale. M/s. TNWHC was also informed, vide Lr. dated 10.05.2017, to demolish the Building structures or find out alternative user acceptable to Port within a period of 3 months and if demolition is not happened within the prescribed time, M/s. TNWHC will not have any right on the building / structure and it will be treated as abandoned building and no cost will be paid by the port. In the meantime, periodical discussions have also been made by the officials of M/s. TNWHC with VOCPT to resolve the pending issue with regard to surrender proposal submitted, collection of lease rental dues to VOCPT. Since lease of land admeasuring of 37,647.42 was expired on



Sl.No.	Audit Para	Port's Reply
		26.09.2019, no demand has been raised for the said allotment from 27.09.2019. Further, it can also be seen from the above, Port has also made efforts to allot the said warehouses through Tender method as requested by M/s. TNWHC and further, the warehouses are under the control of Port even though it is a temporary control over the warehouses. The invoices are raised for the other two allotments of land 5,000 Sqm each was stopped upto 31.03.2019. Since, the issued on handing over was not resolved for a quite sometime, the raising of invoices on these allotments have been stopped, as raising of invoice are having impact on profitability and sundry debtors. Hence, the raising of Invoices upto 31.03.2019 in case of 2 Nos. of 5,000 Sqm allotted and in case of allotment of 37,647.42 Sqm the invoice raised upto 26.09.2019 is in order and as per the policy only. Port will take necessary action on conclusion of the discussion with M/s.TNWHC.
В	Revision of Accounts	
:	The Port revised its accounts based on the audit observations issued by CAG. As a result, there was a decrease in the profit after tax by Rs.2.83 Crore.	Factual



Sl.No.	Audit Para	Port's Reply
С	Grants-in-aid	
	The opening balance of Grand-in-aid was Nil, however, an amount of Rs.4.22 crore was receivable at the beginning of the year. During the year, an amount of Rs.10.00 crore was received which was fully utilized. As such, closing balance of Grant receivable as on 31 March 2021 was Rs.4.22 crore.	Factual
D	Management Letter	
	Deficiencies which have not been included in Audit Report are brought to the notice of the Chairman, V.O.Chidambaranar Port Trust, through a Management letter to be issued separately for remedial/corrective action	Noted for compliance.



Statement B REPLY TO SEPARATE AUDIT REPORT FOR THE YEAR 2020-21 ANNUAL ACCOUNTS

Sl.No.	Audit Para	Port's Reply
1	Adequate of Internal Audit	
	The Internal Audit of the Port for the period 2020-21 was not completed. Internal Audit work has been entrusted to a firm on 28.06.2021 for the backlog period of 30 months from October 2018 to March 2021.	The Position reported by the Audit is factual. Consequent on expiry of Internal Audit contract with M/s. Krishnan & Co., Port has taken all efforts to appoint an Internal Auditor for audit of transactions of Port. However, for various reasons, the work orders issued to M/s. J.Singh & Associates and M/s. R.Seth & Associates were cancelled. Subsequently, as stated by the Audit, Port has issued Work Order to M/s. A.R.Krishnan & Associates, Chartered Accountants, through Tender process, for conduct of Internal Audit for the period from October, 2018 to March, 2023, including backlog period and the Internal Auditor firm has commenced the work. On receipt of the Internal Audit Report. the same shall be placed before the Board from time to time.
2	Adequate of Internal Control System	
	Internal Control System was inadequate and not commensurate with the size and nature	Various Internal control measures have already seen put in place for ensuring the achievement of Organization goal, including proper delegation of Power, Segregation of Responsibility and preparation & use of documents. Port officials are adhering to the GFR and other directions, if any, received from the Government from time to time.




Sl.No.	Audit Para	Port's Reply		
3	Physical Verification of Fixed Assets			
10.	The Physical Verification report of Fixed Assets for the period 2020-21 were not produced to audit.	As already informed to Audit, during the course of Audit, the assignment of Physical Verification of Port Assets has already been awarded to M/s. JN Gupta & Co. The work is under progress and on completion, the final report will be made available to Audit.		
4	System of Physical Verification of Inventories			
	The certificates of Physical Verification of Inventories, Tools and Plants for the period 2020 -21 were not produced to audit.	The physical verification certificates in respect of inventory (Tools & Plants) have already been forwarded to RAO Unit, vide Letter dated 19.07.2021.		
5	Regularity in payment of Statutory dues			
	The Port was regular in payment of Statutory dues.	Factual		







V.O.CHIDAMBARANAR PORT TRUST



PART - IV STATISTICAL DETAILS

VITAL PORT STATISTICS

A. Topography of Port (As on 31st March, 2021)

Port: V.O. Chidambaranar Port Trust

Year 2020-21

Loc	Location Ent		Entrance Channel			g Circle	Type of Dock/ Port
Latitude	Longitude	Length (Km)	Minimum Depth (Meters)	Minimum Width (Meters)	Number	Diameter	
(1)	(2)	(3)	(4)	(5)	(6)	(7)	(8)
8°45'N	78°13'E	3.80 Km	(-) 14.70 m	230 m	1	488 m	Artificial



B. STORAGE CAPACITIES

#	TYPE OF STORAGE	UNDER PORT	UNDER USER AGENCIES	TOTAL
1.	Covered Area	Sq.m	Sq.m	Sq.m
	a)Transit Charl	10,878 Sq.m		10,878
	a)Transit Shed	(T-shed I & II)		
	b)Warehouse			
	i) IPL Godown		20,897.40	20,897.40
	ii) VOCPT (I to IV)	19,610 Sq.m		19,610
	iii)TNWHC		47,647.42	47,647.42
	iv)KRIBCO		15,000	15,000
	v)RCF		12,000	12,000
	vi)Viruthunagar Mill		2,000	2,000
	vii)Thiyagaraja Mill		2,000	2,000
	viii)Tamilnadu Civil Supply Corporation	3,132 Sq.m		3,132
2.	Open area			
	a)Coal Stack Area Phase-I	121.08 Acres		121.08 Acres
	b)Coal Stack Area Phase-II	18.53 Acres		18.53 Acres
	c)Coal Stack Area Phase-III (ABG)(NCB II)		31.14 Acres	31.14 Acres
	d) Coal Stack Area (NCB III)		31.14 Acres	31.14 Acres
	Liquid Bulk Cargo			
3.	Storage capacity		KL	KL
	(Tank forms ,etc)			
	a) Inside of Security Wall		15,000	15,000
	(Phosphoric Acid Tank)		15,000	15,000
	b) Ammonia Tank		10,000	10,000
	c) Naphtha		7,790	7,790
	d) IOC Tank Forms			
	(Raw Naphtha, Diesel, Furnace		80,089	80,089
	oil, Light Diesel)			
	e) LPG (M/s.SHV)	100 to 110 to	24,069	24,069
	f) DCW Tank (VCM)		7,000	7,000
	g) Kalesswari Refinery Pvt Ltd	111111111111111111111111111111111111111	9,000	9,000



C. BERTH PARTICULARS - ZONE A

Description	Туре	Designed / Actual Draft in Mtrs.	Quay length in Mtrs	Maximum length handled during 2020 - 21	Maximum DWT handled during 2020 - 21	Remarks
Berth No - I	Along Side	9.30	168	165.20	27606	Transit Shed provided (Break Bulk)
Berth No - II	Along Side	9.30	168	190.00	51535	Transit Shed provided (Break Bulk)
Berth No - III	Along Side	10.70	192	199.99	63197	Open (Break bulk / dry bulk)
Berth No - IV	Along Side	10.70	192	228.99	82041	Open (Break bulk / dry bulk)
Berth No - V	Along Side	8.60	168	199.90	61022	Open (Break bulk)
Berth No - VI	Along Side	9.30	168	199.90	64071	Open (Break bulk)
Berth No - VII	Along Side	11.70	370	262.00	57785	Berth handed over to M/s. PSA SION.,for Container handling on BOT basis from 15-7-98
Finger Jetty	Along Side	4.50	121	-	-	Marine Workshop Complex
Oil Jetty	Jetty Type	13.00	228	204	56474	Marine Unloading arms provided
Coal Jetty I	Jetty Type	13.00	301	199.99	60411	Shore reception hoppers provided
Coal Jetty I I	Jetty Type	13.00	318	199.99	60492	Shore reception hoppers provided
Shallow Draught Berth	Along Side	5.85	140	119.98	8933	Leased to Indian Coast Guard Tuticorin for 30 years
Berth - VIII	Along Side	14.20	345.50	268.00	57830	Container Terminal Operated by M/s. Dakshin Bharat Gateway
Berth - IX	Along Side	14.20	334.50	253.50	106529	Open (Break bulk / dry bulk)
NCB - 1	Along Side	14.20	306	224.02	82957	Captive berth NTPL
CBW	Along side	9.00	185.50	156.70	21181	Open (Break Bulk)
NCB-II	Along side	14.00	306	.=	-	Terminal Coal



D. FLOATING CRAFTS

SI. No	Type	Name of the Craft	Capacity	Owned / Hired/ Dry Lease
1	Tugs	MT Tuticorin	45T BP	Owned
2	Tugs	MT Ocean Endurance	50 T BP	Hired
3	Tugs	MT Ocean Brave	50T BP	Hired
4	Pilot Launches	ML Nallathanni	2x640 BHP	Owned
5	Launches	ML Musal	2x640 BHP	Owned
6	Launches	ML Tuticorin	2x640 BHP	Owned
7	Mooring Boats	MB Alaimagal	1x54 BHP	Owned
8	Mooring Boats	MB Pothigai	1x54BHP	Owned
9	Patrolling Boat	Yojaka Dharti	20 Knots	Hired from 28.08.2018
10	10 Floating Crane FC Bha		32.6T at 4.57 M radius and 6 T at 19.81 M Radius	Owned



TABLE - E
VITAL PORT STATISTICS & CARGO HANDLING EQUIPMENT (2020-21)

SI.	Description	Owned by the Port		Private Operators		
No.		Quantity	Rated Capacity	Quantity	Rated Capacity	Remarks
1	Wharf Crane	1 No	6T	_	_	
		1 No	10 T			Port Owned
		3 Nos (Grab)	20 T	4 <u></u> 3		Port Owned
2	Fork Lift Truck	_	_	1	_	_
3	Electric Fork Lift Truck		_	_	_	_
4	Pay Loaders	_	_	: -:	_	_
5	Tractors	, -11	_	1 0	,	_
6	Transfer Cranes	_	_		_	_
7	Container Quay Cranes	_	_	3	40 T	Deployed by M/s. PSA SICAL under Licence Agreement
	-	· <u>—</u>		3	60 T	Deployed by M/s. DBGT under Licence Agreement
8	Top Lift Trucks			_	 -	_
9	Gantry Rubber Tyre Cranes		_	8	40 T	Deployed by M/s. PSA SICAL under Licence Agreement
		-	_	9	41 T	Deployed by M/s. DBGT under Concession Agreement
a)	Rail Mounted Gantry Cranes	 -	-	3	40 T	Deployed by M/s. PSA SICAL under Licence Agreement
b)	Yard Gantry Cranes		-	3	60 T	Deployed by M/s. DBGT under Concession Agreement
10	Trailers	_	_	12	50 T	Deployed by M/s. PSA SICAL under Licence Agreement
			_	18	60 T	Deployed by M/s. DBGT under Concession Agreement
11	Harbour Mobile Cranes		1	3 Nos	124 T	Deployed by M/s.Imcola Crane Company Ltd. under concession agreement
12	Reach Stackers	_	-	1	40T	Deployed by M/s. PSA SICAL under License Agreement
			AT 0 10 0 11 11	2	45 T	Deployed by DBGT under concession agreement
13	Floating Crane	_	6T @ 19.8 M radius, 32.66 T @ 4.57 M Radius		()	_
14	Self Propeller barge	_		_	:—-]
15	Excavator	_	_		% *	_
16	Hoppers		_	8	120T	Deployed by Seaport shipping Pvt. Ltd., Chennai under license agreement
17	Conveyor System with Hoppers & stacker	_	_	1 set	2000 TPH	Deployed by M/s. Chennai Radha Engg works, Chennai under license agreement



F. OTHER INFORMATION

ZONE - A

a)	Water spread Area	661.01 Acres
b)	Land area	4134.10 Acres
c)	Storage Capacity	
	A) Covered Area	
	Transit shed (I&II) &	I)Transit shed (I&II) = 10,878Sq.m
	Warehouse (Î to ÎV)	ii) Warehouse (I to IV) = 19,610 Sq.m

ZONE - B

The Port area is enclosed by a compound wall stretching along the Beach road from the Coal Mazdoor line in the North and Boat repair yard in the South Opposite to George Road.

А	Water Spread	45.30 Acres
В	Land Area	120.05 Acres
D	Berth Particulars	1. North Coal Wharf of length 335 m.
	Alongside Wharf RCC Jetty	2. Sheet Pile Wharf of length 228 m
	RCC Jetty	3. 139 x 22.50 m



TABLE 2

Traffic Handled according to Principal Commodities 2020 - 21 (IN '000 TONNES)

SL.		according	IMPORTS			EXPORTS	0 TOMNES	/	TOTAL	
NO.	COMMODITY	Overseas	Coastal	TOTAL	Overseas	Coastal	TOTAL	Overseas	Coastal	Total
1	CONTAINER TEUs/ '000	271	109	380	279	103	382	550	212	762
		(315)	(88)	(403)	(318)	(83)	(401)	(633)	(171)	(804)
	Containerised Cargo	4362	1735	6097	5444	1962	7406	9806	3697	13503
	_	(5169)	(1453)	(6622)	(6515)	(1696)	(8211)	(11684)	(3149)	(14833)
	Tare Weight	531	226	757	546	217	763	1077	443	1520
		(620)	(184)	(804)	(623)	(176)	(799)	(1243)	(360)	(1603)
2	BREAK BULK	152	3	155	911	25	936	1063	28	1091
		(201)	(71)	(272)	(957)	(48)	(1005)	(1158)	(119)	(1277)
3	DRY BULK									
	MECHANISED	2160	6234	8394	0	0	0	2160	6234	8394
		(5301)	(4958)	(10259)	(00)	(00)	(00)	(5301)	(4958)	(10259)
	CONVENTIONAL	5728	90	5818	0	0	0	5728	90	5818
		(6090)	(28)	(6118)	(187)	(00)	(187)	(6277)	(28)	(6305)
	TRANSSHIPMENT	7	0	7	68	0	68	75	0	75
		(05)	(00)	(05)	(05)	(00)	(05)	(09)	(00)	(09)
4	LIQUID BULK									
	POL Crude									
	POL Products	341	51	392	0	4	4	341	55	396
		(319)	(63)	(382)	(00)	(04)	(04)	(319)	(67)	(386)
	LPG.,	58	0	58	0	0	0	58	0	58
		(141)	(00)	(141)	(00)	(00)	(00)	(141)	(00)	(141)
	OTHER LIQUIDS	797	57	854	31	50	81	828	107	935
		(1223)	(00)	(1223)	(16)	(24)	(40)	(1239)	(24)	(1263)
	TOTAL	14136	8396	22532	7000	2258	9258	21136	10654	31790
		(19069)	(6757)	(25826)	(8303)	(1948)	(10251)	(27371)	(8705)	(36076)

(Figures in brackets relate to previous year 2019-20)



TABLE 3 FLAGWISE DISTRIBUTION OF CARGO HANDLED 2020-21

(IN '000 TONNES)

SL.NO	NATIONALITY	NUMBER OF SHIPS	IMPORTS	EXPORTS	TOTAL
	OVERSEAS				
1	ANTIGUA	46	323	439	762
		(28)	(80)	(113)	(193)
2	BAHAMAS	5	99	4	103
		(9)	(395)	(4)	(399)
3	BANGLADESH	2	42	0	42
		(0)	(0)	(0)	(0)
4	BARBADOS	2	9	0	9
		(1)	(0)	(2)	(2)
5	BELGIUM	4	71	0	71
		(5)	(28)	(0)	(28)
6	BELIZE-Cent.America	2	42	0	42
		(3)	(37)	(0)	(37)
7	BERMUDA	0	. 0	0	0
		(1)	(20)	(0)	(20)
8	CAYMAN ISLAND	1	25	0	25
		(1)	(55)	(0)	(55)
9	CHINA	2	56	0	56
		(3)	(71)	(1)	(72)
10	COMOROS	1	7	0	7
		(0)	(0)	(0)	(0)
11	CROATIA	0	0	0	0
		(1)	(33)	(0)	(33)
12	CYPRUS	79	1312	1448	2760
		(22)	(587)	(265)	(852)
13	DENMARK	3	97	0	97
		(1)	(5)	(0)	(5)
14	DOMINICA	2	14	0	14
		(1)	(0)	(0)	(0)
15	ETHIOPIA	1	0	4	4
		(0)	(0)	(0)	(0)
16	GIBRALATOR	1	8	0	8
		(15)	(174)	(241)	(415)
17	GREECE	1	58	0	58
		(7)	(474)	(0)	(474)
18	HONGKONG	44	1030	167	1197
		(81)	(1568)	(391)	(1959)
19	INDIA	20	411	173	584
		(40)	(497)	(327)	(824)



(IN '000 TONNES)

				(IN '0	00 TONNES
SL.NO	NATIONALITY	NUMBER OF SHIPS	IMPORTS	EXPORTS	TOTAL
20	INDONESIA	1 .	8	0	8
		(1)	(0)	(30)	(30)
21	IRAN	2	105	0	105
		(2)	(103)	(0)	(103)
22	ITALY	0	0	0	0
		(1)	(71)	(0)	(71)
23	KOREA, REPUBLIC OF	5	18	24	42
	*	(4)	(23)	(5)	(28)
24	KIRIBATI	1	6	0	6
		(0)	(0)	(0)	(0)
25	LUXEMBOURG	0	0	0	0
		(2)	(113)	(0)	(113)
26	LIBERIA	83	1764	355	2119
		(96)	(2520)	(533)	(3053)
27	MALAYSIA	4	11	42	53
		(13)	(130)	(168)	(298)
28	MALDIVES	10	0	59	59
		(21)	(0)	(198)	(198)
29	MALTA	22	761	39	800
		(34)	(803)	(80)	(883)
30	MANGOLIA	0	0	0	0
	3	(1)	(8)	(0)	(8)
31	MARSHALL ISLAND	55	2070	28	2098
		(120)	(3820)	(1755)	(5575)
32	MOLDOVA,REPUBLIC OF	1	0	22	22
		(0)	(0)	(0)	(0)
33	MYANMAR	1	9	0	9
		(1)	(10)	(6)	(16)
34	NETHERLAND	5	7	1	8
		(3)	(65)	(0)	(65)
35	NIUE ISLAND	14	0	4	4
	3 10 10 10 10 10 10 10 10 10 10 10 10 10	(17)	(0)	(5)	(5)
36	NORWAY	7	185	7	192
_		(6)	(158)	(0)	(158)
37	PANAMA	188	3002	1857	4859
01	1 / 1/ 1/ 1/ 1/ 1/	(145)	(3141)	(391)	(3532)
38	PHILIPINES	1	25	0	25
		(2)	(61)	(5)	(66)



(IN '000 TONNES)

SL.NO	NATIONALITY	NUMBER OF SHIPS	IMPORTS	EXPORTS	TOTAL
39	PALAU	95	2	61	63
		(128)	(9)	(100)	(109)
40	PORTUGAL	3	83	2	85
		(3)	(41)	(0)	(41)
41	QATAR	11	62	0	62
		(13)	(80)	(0)	(80)
42	RUSSIA	2	5	0	5
		(1)	(0)	(1)	(1)
43	SIERRA LEONA	0	0	0	0
		(1)	(9)	(0)	(9)
44	SINGAPORE	146	2095	2138	4233
		(264)	(3540)	(3603)	(7143)
45	ST KITTS-NEVIS-ANGUILLA	14	18	26	44
		(0)	(0)	(0)	(0)
46	ST VINCENT	1	55	0	55
		(0)	(0)	(0)	(0)
47	SAUDI ARABIA	1	7	0	7
		(2)	(16)	(0)	(16)
48	THAILAND	0	0	0	0
	* *	(4)	(13)	(3)	(16)
49	TANZANIA	1	25	0	25
		(0)	(0)	(0)	(0)
50	TURKEY	2	54	0	54
		(2)	(116)	(0)	(116)
51	TUVALU	13	21	93	114
		(10)	(72)	(30)	(102)
52	UNITED ARAB EMIRATES	0	0	0	0
		(3)	(18)	(0)	(18)
53	UNITED KINGDOM	1	35	0	35
		(1)	(8)	(0)	(8)
54	VANUATU	1	3	0	3
		(1)	(58)	(0)	(58)
55	VIETNAM	15	97	6	103
		(15)	(42)	(42)	(84)
	TOTAL - (A)	922	14137	6999	21136
		(1136)	(19072)	(8299)	(27371)

(Figures in brackets relate to previous year 2019-20)



Flagwise Distribution of Cargo Handled 2020-21

SL.NO	NATIONALITY	NUMBER OF SHIPS	IMPORTS	EXPORTS	TOTAL
	COASTAL				
1	BAHAMAS	2	153	0	153
		(1)	(61)	(0)	(61)
2	BANGLADESH	1	73	0	73
		(5)	(253)	(0)	(253)
3	BARBADOS	0	0	0	0
		(1)	(0)	(1)	(1)
4	CAYMAN ISLANDS	1	19	0	19
	0/31 10/31 11/30 27 11 12/3	(0)	(0)	(0)	(0)
5	CHINA	0	0	0	0
<u> </u>	CHINA				
7	CYPRUS	(1) 4	(0) 167	(4) 10	(4) 177
	CTPRUS		•		
	ODEFOR	(0)	(0)	(0)	(0)
8	GREECE	4	222	0 (0)	222
0	OFDMANN	(0) 0	(0)	(0)	(0)
6	GERMANY	(1)	(1)	(0)	(1)
9	HONGKONG	1	76	0	76
9	HONGKONG	(1)	(74)	(0)	(74)
10	INDIA	227	5683	2168	7851
10	INDIA				
11	ITALY	(224) 0	(3768)	(1761) 0	(5529)
	TIZET	(1)	(5)	(0)	(5)
12	KOREA, REPUBLICOF	2	19	8	
12	KOKEA, KEPUBLICOF	(1)	(0)	(6)	27 (6)
40	LIDEDIA	11	582	48	630
13	LIBERIA	(5)	(248)	(0)	(248)
14	MALTA	8	583	0	583
14	IVIALTA	(29)	(775)	(123)	(898)
15	MARSHALL ISLAND	8	360	9	369
13	WARSHALL ISLAND	(21)	(1141)	(13)	(1154)
16	NETHERLANDS	0	0	0	0
		(2)	(1)	(0)	(1)
17	NORWAY	1	19	0	19
		(0)	(0)	(0)	(0)
18	PALAU	0	0	0	0
		(4)	(0)	(24)	(24)
19	PANAMA	8	408	14	422
		(10)	(304)	(17)	(321)
20	PORTUGAL	0	0	0	0
		(1)	(1)	(0)	(1)
21	SINGAPORE	3	32	1	33
		(3)	(124)	(0)	(124)
	TOTAL - (B)	281	8396	2258	10654
		311	6756	1949	8705
	GRAND TOTAL -(A+B)	1203	22533	9257	31790
		(1447)	(25828)	(10248)	(36076)

(Figures in brackets relate to previous year 2019-20)



TABLE -4 Distribution of Export Cargo according to destination 2020-21 (In '000 tonnes)

SI.No	Destination	Dry Bulk	Break Bulk	Liquid Bulk	Containers	Others	Total
	A) OVERSEAS					, , , , , , , , , , , , , , , , , , , ,	
1	China	0	8	0	0	0	8
2	Germany	0	2	0	0	0	2
3	Indonesia	0	0	21	0	0	21
4	Maldives	0	794	0	0	0	794
5	Romania	0	1	0	0	0	1
6	Russia	0	4	0	0	0	4
7	Saudi Arabia	0	11	10	0	0	21
8	Slovenia	0	1	0	0	0	1
9	Sri Lanka	0	3	0	0	0	3
10	Trinidad And Tobago	0	12	0	0	0	12
11	United States	0	71	0	0	0	71
12	Containerised Cargo	0	0	0	5444	0	5444
13	Container tare weight	0	0	0	546	0	546
	TOTAL A	0	907	31	5990	0	6928
В	COASTAL(Indian)	0	28	54	2179	0	2261
	Containerised Cargo	0	0	0	1962	0	1962
	Container tare weight	0	0	0	217	0	217
С	TRANSHIPMENT	68	0	0	0	0	68
i)	Coking Coal	68	0	0	0	0	68
	GRAND TOTAL A+B+C	68	935	85	8169	0	9257



TABLE-5
Distribution of Import Cargo according to Origin during the year 2020-21 (In `000 tonnes)

SI.No	Destination	Dry Bulk	Break Bulk	Liquid Bulk	Containers	Others	Total
	A OVERSEAS						
1	Australia	0	0	29	0.00	0.00	29
2	Canada	37	0	0	0.00	0.00	37
3	China	45	0	79	0.00	0.00	124
4	Egypt	45	0	12	0.00	0.00	57
5	Guinea Bissau	0	41	0	0.00	0.00	41
6	Hong Kong	0	0	23	0.00	0.00	23
7	Indonesia	5007	0	132	0.00	0.00	5139
8	Iran	133	0	0	0.00	0.00	133
9	Iraq	0	0	68	0.00	0.00	68
10	Israel	93	0	0	0.00	0.00	93
11	Japan	0	0	10	0.00	0.00	10
12	Jordan	230	0	0	0.00	0.00	230
13	Korea, Republic Of	0	0	164	0.00	0.00	164
14	Kuwait	55	0	5	0.00	0.00	60
15	Liberia	0	1	0	0.00	0.00	1
16	Lithuania	298	0	0	0.00	0.00	298
17	Malaysia	40	0	101	0.00	0.00	141
18	Maldives	0	24	0	0.00	0.00	24
19	Mozambique	20	0	0	0.00	0.00	20
20	Nauru	14	0	0	0.00	0.00	14
21	Oman	553	0	50	0.00	0.00	603
22	Papua New Guinea	0	63	8	0.00	0.00	. 71
23	Philippines	166	5	39	0.00	0.00	210
24	Qatar	0	0	150	0.00	0.00	150
25	Russia	231	11	14	0.00	0.00	256
26	Saudi Arabia	0	0	20	0.00	0.00	20
27	South Africa	137	0	0	0.00	0.00	137
28	Sri Lanka	0	0	16	0.00	0.00	16
29	Surinam	0	16	0	0.00	0.00	16
30	Thailand	55	0	32	0.00	0.00	87
31	Togo	46	0	0	0.00	0.00	46
32	Trinidad And Tobago	294	2	7	0.00	0.00	303
33	Turkey	25	0	0	0.00	0.00	25
34	Ukraine	30	0	33	0.00	0.00	63
35	United Arab Emirates	234	0	197	0.00	0.00	431
36	United States	45	0	0	0.00	0.00	45
37	Vietnam	47	0	8	0.00	0.00	55



SI.No	Destination	Dry Bulk	Break Bulk	Liquid Bulk	Containers	Others	Total
38	Containerised Cargo	0	0	0	4362	0	4362
39	Container tare weight	0	0	0	531	0	531
	TOTAL	7880	163	1197	4893	0	14133
В	COASTAL(Indian)	6324	0	108	1961	0	8393
1	Containerised cargo	0	0	0	1735	0	1735
2	Container tare weight	0	0	0	226	0	226
С	TRANSHIPMENT	7	0	0	0	0	7
	Coking Coal	7	0	0	0	0	7
	TOTAL(A + B + C)	14211	163	1305	6854	0	22533



TABLE - 6 Number & type of containers handled during the year 2020-21

Item	Туре	20' (i	n nos)	40' (in	nos.)	TOTAL (in nos.)	Total (in	TEUs)
		Normal	Reefer	Normal	Reefer	Normal	Reefer	Normal	Reefer
A.IMPORT	FCL	96820	32	98625	132	195445	164	294070	296
		(99919)	(5)	(107290)	(155)	(207209)	(160)	(314499)	(315)
	LCL	-	-	-	-	-	-	-	-
		-	-	-	-			_	_
	EMPTY	11763	24	29725	38	41488	62	71213	100
		(9957)	(0)	(27457)	(0)	(37414)	(0)	(64871)	(0)
	TOTAL	108583	56	128350	170	236933	226	365283	396
		(109876)	(5)	(134747)	(155)	(244623)	(160)	(379370)	(315)
B.EXPORT	FCL	62450	239	110054	3278	172504	3517	282558	6795
		(69637)	(354)	(104977)	(3845)	(174614)	(4199)	(279591)	(8044)
	LCL	-	-	,	-	ı	-	-	ı
		=	1	-	•	•	1	=	
	EMPTY	46813	10	16121	20	62934	30	79055	50
<u> </u>		(41070)	(0)	(26439)	(0)	(67509)	(0)	(93948)	(0)
	TOTAL	109263	249	126175	3298	235438	3547	361613	6845
		(110707)	(354)	(131416)	(3845)	(242123)	(4199)	(373539)	(8044)
C.TRAN SHIPMENT	FCL	6277	0	784	0	7061	0	7845	0
		(14652)	(0)	(1845)	0	(16497)	(0)	(18342)	(0)
	EMPTY	17821	0	1238	0	19059	0	20297	0
		(20985)	(0)	(1562)	0	(22547)	(0)	(24109)	(0)
	TOTAL	24098	0	2022	0	26120	0	28142	0
		(35637)	(0)	(3407)	(0)	(39044)	(0)	(42451)	(0)
D.GRAND TOTAL (A+B+C)		241944	305	256547	3468	498491	3773	755038	7241
		(256220)	(359)	(269570)	(4000)	(525790)	(4359)	(795360)	(8359)
E.ICD CONTAINE RS :									
MOVED OUT		0		0		0		0	-
		(0).	-	(0).		(0).		(0).	-
MOVED IN (FCL)		0		0		0		0	-
		(00)		(00)		(00)		(00)	
TOTAL		0		0		0		0	
		(00)		(00)		(00)		(00)	



TABLE – 7 NUMBER AND SIZE OF SHIPS CALLED AT PORT DURING THE YEAR 2020 - 2021 (figures in tones)

C	0.1		Γ		res in tones)
SL.	Category	Number	CDT	SIZE	DWT
NO	CARCO CARRIERO	+	G.R.T.	N.R.T.	D.W.T.
Α.	CARGO CARRIERS : -				
1	CONTAINERS - Cellular	454	10013065	5204705	13066921
		(606)	(12385675)	(6146129)	(15887074)
	Average		22055	11464	28782
	Maximum		48385	25512	57830
2	BREAK BULK:	173	2388594	1203472	3611509
		(163)	(2148933)	(1104603)	(3248484)
	Average		13807	6956	20876
	Maximum		37150	21466	64071
3	DRY BULK:				
	- Conventional	167	4168579	2423590	7203999
		(157)	(4022545)	(2334326)	(6946912)
	Average		24962	14513	43138
	Maximum		62271	34753	106529
	- Mechanical	136	4966274	3015403	8950723
		(177)	(6199545)	(3724494)	(11084702)
	Average		36517	22172	65814
	Maximum		51239	31173	93015
4	LIQUID BULK:				
	- Crude	-	-	_	-
	- Product (POL & LPG)	47	906849	358419	1322010
		(67)	(1227935)	(463664)	(1729306)
	Average		19295	7626	28128
	Maximum		30971	14798	56474
	- Chemicals (AMN,P.ACID,S.ACID)	44	726843	282317	941336
		(68)	(1105507)	(433350)	(1483914)
	Average		16519	6416	21394
	Maximum		36459	12176	40000
	- Vegetable Oils	35	374411	176154	593905
	Avenage	(44)	(367324)	(176762)	(590699)
	Average		10697	5033	16969
	Others (VCM, CALLS & EDC.)	101	30018	13586	46214
	Others (VCM, CAUS & EDC.)	31	180001	70891	251582
		(22)	(119661)	(43842)	(162535)
	Average		5806	2287	8116
	Maximum		11573	6084	21181
5	LASH	-	_	-	-
6	RO	-	-	-	-
В.	Passenger Carriers	-	-		s -
		(-).	(-).	(-).	(-).
C.	OTHERS:	-		_	()
D	Small vessels at Zone 'B'	116	32941	12992	54975
		(143)	(40861)	(15820)	(50666)
	Average		284	112	474
	Maximum		299	127	600
	GRAND TOTAL (A+B+C+D)	1203	23757557	12747943	35996960
		(1447)	(27617986)	(14442990)	(41184292)

Note: Figures in brackets relates to previous year 2019-20



 $\label{eq:TABLE-8} \textbf{Performance of Cargo ships (Zone "A" only)} \ \ \text{during the year 2020 - 21}$

SI.	Description	Container	Break	Dry l	Bulk	Liquid	Total
No.		Vessels - Cellular	Bulk	Mechanical	Conventional	Bulk	
1	No of Ships handled	454	289	136	167	157	1,203
	(Zone A+B)	(606)	(306)	(180)	(154)	(201)	(1447)
2	a)Cargo handled (Zone A+B)	15,022,724	1,092,737	8,394,449	5,815,647	1,389,288	31,714,845
	(in tonnes)	(16436267)	(1373418)	(10258694)	(6208918)	(1789866)	(36067163)
	b)Transshipment	0	0	0	74858	0	74858
		(0)	(0)	(0)	(9200)	(0)	(9200)
	Total 2 (a + b)	15,022,724	1,092,737	8,394,449	5,890,505	1,389,288	31,789,703
		(16436267)	(1373418)	(10258694)	(6218118)	(1789866)	(36076363)
3	Av. Turn Round time-	0.91	1.91	2.95	2.72	1.68	1.71
	(in days) (Port a/c only)	(0.75)	(2.39)	(3.00)	(3.31)	(1.84)	(1.73)
4	Av. Turn Round time-	0.91	2.39	3.18	3.23	1.92	1.92
	(in days) (Port & Non Port account)	(0.76)	(3.30)	(3.29)	(3.98)	(2.14)	(2.01)
5	Av.Time Stay at berths	0.86	2.32	3.11	3.13	1.87	1.86
	(in days) (Port & Non Port)	(0.70)	(3.21)	(2.85)	(3.42)	(1.99)	(1.82)
6	Av. working time	0.86	1.59	2.79	2.31	1.58	1.54
	In days	(0.69)	(1.98)	(2.48)	(2.44)	(1.64)	(1.45)
7	Av. Pre berthing time	0.00	0.18	0.59	0.32	0.07	0.16
	-in days (Port a/c only)	(0.01)	(0.04)	(0.37)	(0.46)	(0.11)	(0.13)
8	Av. Pre berthing time	0.20	1.37	0.97	0.65	0.37	0.56
	-in days (Port & Non Port account)	(0.31)	(1.32)	(0.91)	(0.95)	(1.21)	(0.73)
9	Av. Non working time	0.00	0.72	0.33	0.82	0.29	0.32
	-in days (Port & Non Port account)	(0.00)	(1.22)	(0.38)	(0.99)	(0.34)	(0.37)
10	Av. Parcel size	33090	2725	61289	35959	8762	33090
	(in tonnes)	(27123)	(2787)	(57523)	(38698)	(8889)	(27331)
11	Av.Output per berth day	38366	1176	19695	11504	4685	15696
	-in tonnes	(38910)	(1626)	(20173)	(11305)	(4474)	(15056)
12	Percentage of non -	0.00%	31.27%	10.50%	26.15%	15.73%	17.03%
_	Working time to total Time spent at berth	(0.70%)	(38.18%)	(13.19%)	(28.83%)	(17.23%)	(20.32%)
	-in (Port & Non Port account)						

Note: Av.TRT during 2020-21 is worked out from Pilot boarding to de-boarding of vessel as per MoPSW OM dated 04.02.2021

Figures in brackets relate to the previous year (2019-20).

TABLE - 9Distribution of Pre - berthing detention (in days) according to reasons 2020-21

		PC	RT ACC	COUN.	Γ (in	days)		REA	SONS		N	ON PO	RT ACC	OUNT (i	n days)	
SI. No.	Category of ships	No.of Ships	Non Availability of working Berth	Tugs/ Crafts	Pilot / Crew	Strike	Night Navigation restriction	Draft Restri ction	Others	TOTAL	Shipp ers Accou nt	Ship's Accou nt	Agents Accou nt	Weather Constrai nts	Due to want of ullage	Others	TOTAL	GRAND TOTAL
1	Containers	454	0.00	0.00	0.00	0.00	0.00	0.00	0.00	0.00	0.00	0.00	92.59	0.00	0.00	0.00	92.59	92.59
2	Break Bulk	153	26.97	0.00	0.00	0.00	0.00	0.00	0.00	26.97	0.00	0.00	7.14	0.00	0.00	175.37	182.51	209.48
3	Dry Bulk																	
	a.Conventi onal	167	52.33	0.00	0.00	0.00	0.00	1.00	0.00	53.33	0.00	0.00	0.00	0.00	0.00	54.97	54.97	108.30
	b.Mechanical	136	74.32	0.00	0.00	0.00	0.00	6.52	0.00	80.84	0.00	0.00	0.00	0.00	0.00	51.75	51.75	132.59
4	Liquid Bulk	157	10.51	0.00	0.00	0.00	0.00	0.27	0.00	10.78	0.00	0.00	0.00	0.00	0.00	47.55	47.55	58.33
	TOTAL	1067	164.13	0.00	0.00	0.00	0.00	7.79	0.00	171.92	0.00	0.00	9.73	0.00	0.00	329.64	429.37	601.29

Note: Excluding 20 barge vessel & 116 vessels handled at Zone"B"



TABLE 10
DISTRIBUTION OF NON WORKING TIME AT ALONG SIDE BERTHS ACCORDING TO REASONS 2020 -21

				v			PORT	ACCOL	JNT/ NC	N POR	TACCO	DUNT(I	N DAYS	3)							
oN. IS	Category of Ship	No of ship handled	Non availability of berth	Strike by Port Workers	Equipment non availability	Equipment break down	Others	Total for Port Account	Absence of Workers	Shed congestion	For want of export cargo	Strike/ Stoppage	Power failure	Shipper account	Ship account	Agent option	Weather constraints	Waiting for sailing	Others	Total for non port account	GRAND
1	2	3	4	5	6	7	8	9	10	11	12	13	14	15	16	17	18	19	20	21	22
1	Cashew Nuts	5	0.00	0.19	0.00	0.00	4.78	4.97	0.00	0.00	0.00	0.00	0.00	0.00	0.00	0.00	0.09	0.00	3.89	3.98	8.95
2	Cattle Feed	1	0.00	0.00	0.00	0.00	0.52	0.52	0.00	0.00	0.00	0.00	0.00	0.00	0.00	0.00	0.05	0.00	0.69	0.74	1.26
3	Caustic Soda Lye	12	0.00	0.00	0.00	0.00	0.83	0.83	0.00	0.00	0.04	0.00	0.00	0.00	0.32	0.00	0.00	0.00	3.84	4.20	5.03
4	Cement	16	0.00	0.33	0.00	0.00	6.22	6.55	0.00	0.00	0.99	0.00	0.09	0.00	0.00	0.00	0.43	0.00	8.79	10.30	16.85
5	Clinkers	5	0.00	0.00	0.00	0.00	2.11	2.11	0.00	0.00	0.00	0.00	0.00	0.00	0.00	0.00	0.30	0.00	2.48	2.78	4.89
6	Coking Coal	3	0.00	0.00	0.00	0.00	1.11	1.11	0.00	0.00	0.00	0.00	0.05	0.00	0.33	0.00	0.10	0.00	1.10	1.58	2.69
7	Construction Materials	15	0.00	0.00	0.00	0.06	6.18	6.24	0.00	0.00	1.00	0.00	0.00	0.00	0.00	0.00	0.09	0.00	7.48	8.57	14.81
8	Container	454	0.00	0.00	0.00	0.00	0.00	0.00	0.00	0.00	0.00	0.00	0.00	0.00	0.00	0.00	0.00	0.00	0.00	0.00	0.00
9	Diesel Oil	3	0.00	0.00	0.00	0.00	0.20	0.20	0.00	0.00	0.00	0.00	0.00	0.00	0.00	0.00	0.00	0.00	0.73	0.73	0.93
10	Fly Ash	2	0.00	0.00	0.00	0.00	0.87	0.87	0.00	0.00	0.00	0.00	0.00	0.00	0.00	0.00	0.00	0.00	1.40	1.40	2.27
11	Furnace Oil	24	0.00	0.00	0.00	0.00	1.07	1.07	0.00	0.00	0.00	0.00	0.00	0.00	0.00	0.00	0.00	0.00	5.65	5.65	6.72
12	General Cargo	7	0.00	0.00	0.00	0.00	2.34	2.34	0.00	0.00	0.18	0.00	0.00	0.00	0.13	0.00	0.04	0.00	4.96	5.31	7.65
13	Granite	2	0.00	0.00	0.00	0.00	0.42	0.42	0.00	0.00	0.00	0.00	0.00	0.00	0.00	0.00	0.00	0.00	0.52	0.52	0.94
14	Gypsum In Bulk	1	0.00	0.00	0.00	0.00	0.05	0.05	0.00	0.00	0.00	0.00	0.00	0.00	0.00	0.00	0.00	0.00	0.28	0.28	0.33
15	I.Coal	84	0.00	0.00	0.00	0.00	18.75	18.75	0.00	0.00	0.00	0.00	0.00	0.00	0.00	0.00	0.70	0.00	24.51	25.21	43.96
16	Ilmenite	1	0.00	0.00	0.00	0.00	0.44	0.44	0.00	0.00	0.00	0.00	0.00	0.00	0.00	0.00	0.00	0.00	0.56	0.56	1.00
17	Iron And Steel Materials	2	0.00	0.00	0.00	0.02	0.37	0.39	0.00	0.00	0.00	0.00	0.00	0.00	0.00	0.00	0.00	0.00	0.52	0.52	0.91
18	Lime Stones	18	0.00	0.00	0.00	0.00	4.49	4.49	0.00	0.00	0.00	0.00	0.03	0.00	0.10	0.00	0.05	0.00	5.41	5.59	10.08
19	Liquid Ammonia	21	0.00	0.00	0.00	0.00	1.39	1.39	0.00	0.00	0.00	0.00	0.00	0.00	0.00	0.00	0.00	0.00	3.47	3.47	4.86
20	Logs	11	0.00	0.00	0.00	0.03	2.92	2.95	0.00	0.00	0.00	0.00	0.00	0.00	0.14	0.00	0.25	0.00	4.39	4.78	7.73
21	Lpg	12	0.00	0.00	0.00	0.00	0.74	0.74	0.00	0.00	0.00	0.00	0.00	0.00	0.04	0.00	0.00	0.00	2.38	2.42	3.16



TABLE 10

DISTRIBUTION OF NON WORKING TIME AT ALONG SIDE BERTHS ACCORDING TO REASONS 2020-21

				11110	11011 01	11011								JING IC	KEAS	UNS Z	020-21				
-							PORT	ACCOL	JNT/ NO	ON POF	RT ACC)TNUC	IN DAY	S)							
SI .No	Category of Ship	No of ship handled	Non availability of berth	Strike by Port Workers	Equipment non availability	Equipment break down	Others	Total for Port Account	Absence of Workers	Shed	For want of export cargo	Strike/ Stoppage	Power failure	Shipper account	Ship account	Agent	Weather	Waiting for sailing	Others	Total for non port account	GRAND
1	2	3	4	5	6	7	8	9	10	11	12	13	14	15	16	17	18	19	20	21	22
22	Machinaries	9	0.00	0.00	0.00	0.00	2.77	2.77	0.00	0.00	0.00	0.00	0.00	0.00	0.00	0.00	0.04	0.00	4.71	4.75	7.52
23	MOP	18	0.00	0.00	0.00	0.00	7.27	7.27	0.00	0.00	0.00	0.00	0.00	0.00	0.11	0.00	0.37	0.00	10.15	10.63	17.90
24	Naptha	8	0.00	0.00	0.00	0.00	0.71	0.71	0.00	0.00	0.00	0.00	0.00	0.00	0.00	0.00	0.00	0.00	4.94	4.94	5.65
25	Oil Cake Copra	38	0.00	0.00	0.00	0.00	12.44	12.44	0.00	0.00	0.00	0.00	0.00	0.00	0.00	0.00	1.07	0.00	18.80	19.87	32.31
26	Other Finished Fertilizers	6	0.00	0.00	0.00	0.00	1.53	1.53	0.00	0.00	0.00	0.00	0.00	0.00	0.26	0.00	0.58	0.00	4.20	5.04	6.57
27	Palm Oil	28	0.00	0.00	0.00	0.00	1.63	1.63	0.00	0.00	0.00	0.00	0.05	0.00	0.00	0.00	0.61	0.00	5.88	6.54	8.17
28	Phosphoric Acid	1	0.00	0.00	0.00	0.00	0.04	0.04	0.00	0.00	0.00	0.00	0.00	0.00	0.00	0.00	0.00	0.00	0.28	0.28	0.32
29	Rock Phosphate	13	0.00	0.00	0.00	0.00	4.74	4.74	0.00	0.00	0.00	0.00	0.00	0.00	0.39	0.00	0.33	0.00	6.49	7.21	11.95
30	Salt In Bulk	2	0.00	0.00	0.00	0.00	0.90	0.90	0.00	0.00	0.00	0.00	0.00	0.00	0.00	0.00	0.00	0.00	0.81	0.81	1.71
31	Sulphur	3	0.00	0.00	0.00	0.00	1.35	1.35	0.00	0.00	0.00	0.00	0.00	0.00	0.00	0.00	0.00	0.00	1.00	1.00	2.35
32	Sulphuric Acid	22	0.00	0.00	0.00	0.00	1.35	1.35	0.00	0.00	0.00	0.00	0.00	0.00	0.36	0.00	0.00	0.00	4.06	4.42	5.77
33	Sunflower Oil	7	0.00	0.00	0.00	0.00	0.41	0.41	0.00	0.00	0.00	0.00	0.00	0.00	0.00	0.00	0.12	0.00	1.91	2.03	2.44
34	T.Coal	106	0.00	0.00	0.00	0.00	12.02	12.02	0.00	0.00	0.00	0.00	0.02	0.00	0.08	0.00	1.24	0.00	22.89	24.23	36.25
35	Urea	4	0.00	0.00	0.00	0.00	3.43	3.43	0.00	0.00	0.00	0.00	0.00	0.00	0.03	0.00	0.23	0.00	4.00	4.26	7.69
36	Vinyl Chlorides	19	0.00	0.00	0.00	0.00	0.80	0.80	0.00	0.00	0.00	0.00	0.00	0.00	0.00	0.00	0.00	0.00	2.33	2.33	3.13
37	Wind Mill Blade	84	0.00	0.96	0.00	0.00	13.34	14.30	0.00	0.00	0.03	0.00	0.00	0.00	0.23	0.00	0.29	0.00	28.41	28.96	43.26
	Grand Total	1067	0.00	1.48	0.00	0.11	120.53	122.12	0.00	0.00	2.24	0.00	0.24	0.00	2.52	0.00		0.00	203.91	215.91	338.03

Note: Excluding 20 barge vessel & 116 vessels handled at Zone"B"



TABLE-11 Berth Occupancy during 2020-21

	Berth Occ	cupancy during 2	020-21		
SI.	Name of berth	Type of berth		of days	% of Occupancy
No.	27 - Qui - Carte Connado - 1 - 1 - 1 - 1 - 1 - 1 - 1 - 1 - 1 -	Type of bertin	Available	Occupied	
A. Along s	ide berths	У	2920	1367.82	46.84
	B. J. N. J.	010		404.00	00.05
1	Berth No.I	General Cargo	365	121.38	33.25
2	Berth No.II	General Cargo	365	132.79	36.38
3	Berth No.III	General Cargo	365	212.89	58.33
4	Berth No.IV	General Cargo	365	201.36	55.17
5	Berth No.V	General Cargo	365	193.12	52.91
6	Berth No.VI	General Cargo	365	179.93	49.30
7	Berth No.IX	General Cargo	365	165.49	45.34
8	Coastal Berth CBW	General Cargo	365	160.86	44.07
B. Contain	7 M 0000 1		730	391.56	53.64
9	Berth no. VII Operated by M/s.PSA Sical Terminals Ltd.,	Container	365	167.94	46.01
			8		T
10	Berth No.VIII Operated by M/s.DBGT Container Terminals Ltd.,	Container	365	223.62	61.27
C. Oil Jett	tv.		365	86.38	23.67
11	Oil Jettty	Mechanised	365	86.38	23.67
D 0 1:			4005	404	20.05
D. Coal Je	- 		1095	404	36.85
12	Coal Jetty I	Mechanised	365	16.51	4.52
13	Coal Jetty II	Mechanised	365	220.81	60.50
14	North Cargo Berth – I (NCB – I)	Mechanised	365	166.24	45.55
15	North Cargo Berth – II (NCB – II)	Coal Conventional	0	0.00	1-
	TOTAL		5110	2249.32	44.02



TABLE 12
Container cargo and tare weight of containers 2020-21

(In '000 tonnes)

SI.No	Category	C <mark>ontainer carg</mark> o	Tare weight	Total
	,			
1	Import	6097	757	6854
		(6621)	(804)	(7425)
2	Export	7406	763	8169
		(8212)	(799)	(9011)
e e				
	Total	13503	1520	15023
		(14833)	(1603)	(16436)

Figures in brackets relate to previous year-2019-20



TABLE - 13

AVAILABILITY OF CARGO HANDLING EQUIPMENT DURING 2020-21

		Required		% s	hort suppl	y of equip	ment due t	0	No.of	No.of units under	
SI. No	Description	to meet traffic demand	Supplied (Average)	Absent of Staff (Avg)	Shortage of Eqpt.	Eqpt. Break down	Stoppage of work	Other reasons	Units over hauled	went Major repair	Remarks
1.	Mobile Cranes					-	_	_	_	_	_
2.	Electric Wharf Cranes (5 Nos)	812 (Shifts)	94.6%	 «	_	1.02%		4.36%	_	_	
3.	Floating Cranes	_	_	_	_	_	· —	9 1	_	_	_
4.	Quay Cranes		_				_	_	_	_	_
5.	Yard Gantry Crane	_	_	-	_		·—	_	_	_	_
6.	Top Lift Truck / Reach Stacker		_		_	_	_	-	_	_	_
7.	Tractors	_	_		_	_	·—	_	_	_	_
8.	Others	_	_	_	+	_	_	_	·—	_	_
9.	Front End Loaders	_	_		_	_	_	-	· ·	(51)	-
10.	Equipments deployed by M/s. Imcola Crane Company Pvt.Ltd, Mumbai 1. Harbour Mobile Cranes	_	-	_	_	_	_	. —	:	_	_
	1.Crane No.1	251 (Shifts)	99.73	<u></u> ×		0.27	0.27	0	2	1	_
	2.Crane No.2	218 (Shifts)	99.97	'	· <u> </u>	0.03	0.03	0	2	1	_
	3.Crane No.3	302 (Shifts)	98.63	·	_	0.37	0.37	0	2	_	_



TABLE - 14
UTILISATION OF CARGO HANDLING EQUIPMENT DURING 2020-21

			ө	1	Non availa	bility due	to	10		0	% utiliz	ation on	fany	
SI.No.	Description	Number of Equipments	Total No.of hours available	Over hauling	Holiday & OT Time	Break down	Other reasons MTC	Available Working Hours (Net) (4)-(5+6+7+8)	Actual Working hours	% availability (9/4) X 100	Net available hours [(10/9) x 100]	Gross available hours [10/4)x100]	Reasons for less utilization if any	Remarks
1	2	3	4	5	6	7	8	9	10	11	12	13	14	15
						1. WHARF	CRANES	3						
A.	Hook (6T)	1	8760			25:00	337	8398	603	95.86	07.18	06.88		
В.	Hook (10T)	1	8760			343:45	374	8043	820	91.81	10.19	09.36		
C.	Grab Crane G1	1	8760			08:15	396	8356	1067	95.38	12.76	12.18		
D.	Grab Crane G2	1	8760			40:15	430	8290	1113	94.63	13.42	12.70		
E.	Grab Crane G3	1	8760			35:45	371	8354	876	95.36	10.48	10.00		
	BOT Operator HMC Crane 1	1	8760			23:00	-	8737	1985	99.73	22.72	22.66		
F.	Crane 2	1	8760			02:00	8=8	8758	1734	99.97	19.80	19.79		
	Crane 3	1	8760			120:00	ū	8640	2395	98.63	27.72	27.34		



<u>Table – 15</u> <u>AVAILABILITY AND UTILISATION OF FLOATING CRAFTS</u>

Name of the Vessel	Туре	Year of Built	Length (M)	Breadth (M)	Moulded Depth (M)	Last Dry Dock & Survey held	Next Dry Dock due	Details of Main Engine - Power, Make & Model	Propulsion system	Capacity Bollard pull speed
M.T.Tuticorin Gross Tonnage - 425	Tractor Tug	2006	32	10.65	4.7	2016-17	2021	2 x 1880 KW @ 1000 rpm, Wartsila Italia - 6 L 26 A2	Voith Twin Screw	45 T BP (12 knots)
M.L.Tuticorin Gross Tonnage - 80	Pilot Launch	2005	21.5	6.7	2.6	2013	2018	2 x 477 KW @ 1800 rpm, Cummins KTA 19 M3	Schottel Twin Screw	13 knots
M.L.Nallathanni Gross Tonnage - 48	Pilot Launch	2010	16	5.2	2.5	2016	2019	2 x 450 KW @ 1800 rpm, Cummins KTA 19 M3 Engines	Conventional Twin Screw	16 knots
M.L.Musal	Pilot Launch	2009	17.15	5.2	1.2	2013	2018	2 x 450 KW @ 1800 rpm, Cummins KTA 19 M3 Engines	Conventional Twin Screw	16 Knots
M.B.Alaimagal	Mooring Boat	2018	9	3	0.8	New Build vessel	2023	130 HP @ 1800 RPM Model: Ashok Leyland Marine Diesel Engine	Conventional single Screw	7 Knots
M.B Pothigai	Mooring Boat	2018	9	3	0.8	New Build Vessel	2023	130 HP @ 1800 RPM Model: Ashok Leyland Marine Diesel Engine	Conventional single Screw	7 Knots
F C. Barathi Gross Tonnage	Crane Pontoon	2003	34	12	0.9	2015	2020	Crane Make - TATA TFC 280-45 driven by Cummins Engine NT 743 C (Crane mtc. & rep. by CHER Div Mech Deptt	6 T © 19.8 M operation radius with 21.24 M boom 32.66 T (5) 4.57 M radius with 15.24 M boom	-



Table – 15 A

DETAILS OF HIRED CRAFT

Name of the Vessel	Туре	Year of Built	Length (M)	Breadth (M)	Moulded Depth (M)	Last Dry Dock & Survey held	Next Dry Dock due	Details of Main Engine - Power, Make & Model & Contract details	Propulsion system	Capacity Bollard pull speed
M.T.Ocean. Brave (Hire from M/s.Ocean Sparkle)	Z Drive Tug	2007	32.50	11.40	4.40	2019	2021	2 x 1470 KW Niigata Rate per Day Rs.1,89,000/- + GST, Fuel, Water, and Electricity supplied by Port at free of cost Contract commenced from 11.10.2018 to 10.10.2025	Z Feller SRP Twin Screw	50 T BP (12 knots)
M.T.Ocean. Poise (Hire from M/s.Ocean Sparkle)	Z Drive Tug	2019	28.87	11.00	5.60	-	2022	2 x 2000 KW cater pillar 3516 Rate per Day Rs.2,10,000/- + GST, Fuel, Water, and Electricity supplied by Port at free of cost Contract commenced from 03.02.2020 to 02.02.2025	Z Feller SRP Twin Screw	50 T BP (12 knots)
Yojaka Dhatri (Hire from SRMF)	ISPS Patrol Boat	2012	15.54	04.60	02.61	-	-	2 x 500 KW, Cummins per day charges Rs.16,800 + GST, Fuel, Water and Electricity supplied by Port at free of Cost. Contract commenced from 28.08.2018 to 27.08.2023	Conventional Twin Screw	20 knots speed



TABLE - 16 Performance of Dredgers

V.O. Chidambaranar Port Trust does not own any Dredgers



TABLE – 17 SHORE LABOUR PRODUCTIVITY FOR THE YEAR 2020-21

Average Productivity

Commodities	No. of Hooks Worked	Hook hour Worked	Effective Hook hour Worked	Man Hours Worked	Effective Man hours Worked	Tonnage Handled	Per Hook	Per hook Hour	Per effective hook Hour	Per man hour	Per effective man hour	
-------------	---------------------------	------------------------	-------------------------------------	------------------------	-------------------------------------	--------------------	-------------	---------------------	----------------------------------	-----------------	---------------------------------	--

In V.O.Chidambaranar Port there is no Shore Labour. The Labour Pool of cargo handling workers (including Shore Labourers) was managed and administered by Tuticorin Stevedores Association (TSA) from 1981 to 1999. From 01-01-2000 onwards the Labour Pool (including Shore Workers) is managed and administered by the V.O.Chidambaranar Port Trust Cargo Handling Labour Pool (TPTCHLP). The cargo handling workers in the Port were Merged with the Port by forming a Cargo Handling Division(CHD) under the control of Traffic Department with effect from 27.07.2011. The combined statement of Dock/Shore Labour Productivity is available in Table No 18.



TABLE – 18 SHORE LABOUR PRODUCTIVITY FOR THE YEAR 2020-21

Port : V.O.Chidambaranar Port Trust, Tuticorin

										Averag	e Product	ivity in N	ΛΤ	
SI. No	COMMODITIES	No. of Hooks worked	Hook available Hours	Effective Hook Hours	No. of Man Power	Total Man Hours worked	Total Effective Man Hours	Tonnage Handled	Per Hook	Per Hook Hr	Per Effective Hook Hrs	Per Man Hrs	Per Effective Man Hrs	Gang Shift Output
	1	2	3	4	5	6	7	8	9	10	11	12	13	14
ì	Break Bulk													
A	Bagged Cargo	957	7,178	5,263	10,832	81,240	59,573	148,405	155.07	20.68	28.20	1.83	2.49	155.07
В	Metals, iron, steel and Machinery	99	743	544	3,903	29,273	21,466	2,477	25.02	3.34	4.55	0.08	0.12	25.02
С	others	1,586	11,895	8,723	24,121	180,908	132,659	147,116	92.76	12.37	16.87	0.81	1.11	92.76
	TOTAL (1)	2,642	19,815	14,530	38,856	2,91,420	2,13,698	2,97,998	112.79	15.04	20.51	1.02	1.39	112.79
2	Dry Bulk													
Α	Foodgrains	-	-	-			-		-	-	-	-	-	-
В	Others (Agg in bulk)	774	5,805	4,257	6,490	48,675	35,693	478,969	618.82	82.51	112.52	9.84	13.42	618.82
	Total (2)	774	5,805	4,257	6,490	48,675	35,693	478,969	618.82	82.51	112.52	9.84	13.42	618.82
	Total (1+2)	3,416	25,620	18,787	45,346	3,40,095	2,49,392	7,76,967	227.45	30.33	41.36	2.28	3.12	227.45
3	Dry Bulk (By Grab)					=								
	By GRAB	10,329	77,468	56,807	19,226	1,44,195	1,05,738	1,46,44,512	1,417.81	189.04	257.79	101.56	138.50	1,417.81
	Total (3)	10,329	77,468	56,807	19,226	1,44,195	1,05,738	1,46,44,512	1,417.81	189.04	257.79	101.56	138.50	1,417.81
4	Total (1+2+3)	13,745	1,03,088	75,594	64,572	4,84,290	3,55,130	1,54,21,479	1,121.97	149.60	204.00	31.84	43.42	1,121.97



TABLE 19
COMMODITY WISE EXPORT CARGO RECEIVED BY DIFFERENT MODES OF TRANSPORT DURING 2020-21

SI	COMMODITY	RECEIVE	D BY RAIL	RECEIVED	BY ROAD		IVED BY VEYOR		EIVED H PIPELINE	ТО	TAL
No.		TONNES	PERCENT	TONNES	PERCENT	TONNES	PERCENT	TONNES	PERCENT	TONNES	PERCENT
1.	CEMENT	0	0.00	68,273	0.74	0	0.00		0.00	68,273	0.74
2.	WIND MILL BLADE	0	0.00	84,491	0.92	0	0.00		0.00	84,491	0.92
3.	CONTAINERS	4,121	0.04	81,64,553	88.85	0	0.00		0.00	81,68,674	88.90
4.	SALT	0	0.00	0	0.00	0	0.00		0.00	0	0.00
5.	CAUSTIC SODA LYE	0	0.00	80,185	0.87	0	0.00		0.00	80,185	0.87
6.	COPPER CONCENTRATE	0	0.00	0	0.00	0	0.00		0.00	. 0	0.00
7.	GRANITE STONE	0	0.00	7,824	0.09	0	0.00		0.00	7,824	0.09
8.	COPPER SLAG	0	0.00	0	0.00	0	0.00		0.00	0	0.00
9.	FLY ASH	0	0.00	11,449	0.12	0	0.00		0.00	11,449	0.12
10.	DIESEL	0	0.00	0	0.00	0	0.00		0.00	0	0.00
11.	SULPHURIC ACID	0	0.00	0	0.00	0	0.00		0.00	0	0.00
12.	GARNET SAND	0	0.00	0	0.00	0	0.00		0.00	0	0.00
13.	IRON& STEEL MATERIALS	0	0.00	1,840	0.02	0	0.00		0.00	1,840	0.02
14.	MACHINERIES	0	0.00	893	0.01	0	0.00		0.00	893	0.01
15.	CON.MATERIALS	0	0.00	2,55,488	2.78	0	0.00		0.00	2,55,488	2.78
16.	COMPLEX	0	0.00	0	0.00	0	0.00		0.00	0	0.00
17.	FURNACE OIL	0	0.00	0	0.00	0	0.00	3500	0.04	3,500	0.04
18.	SUGAR	0	0.00	1,196	0.01	0	0.00		0.00	1,196	0.01
19.	OTHERS	0	0.00	505,192	5.50	0	0.00		0.00	505,192	5.50
	TOTAL	4,121	0.04	9,81,384	99.92	0	0.00	3500	0.04	91,89,005	100.00
	Sugar Inward	10,857							•		
	g	.5,557									

Note 1: 10,857 Tonnes of sugar received by bulk and disptached by container during 2020-21.

Note 2: 67,964 Tonnes of coking coal was transhipped during 2020-21.

14,978

42nd Administration Report 2020-21

Total Export Railway Traffic

V.O.Chidambaranar Port Trust

TABLE 20
COMMODITY WISE IMPORT CARGO DESPATCHED BY DIFFERENT MODES OF TRANSPORT DURING 2020 – 21

SL.	COMMODITY	DESPA' BY	TCHED RAIL	DESPATO BY RO		DESPATO CONVEYO			ATCHED H PIPELINE	TO	TAL
NO	COMMODITY	TONNES	PERCENT	TONNES	PERCENT	TONNES	PERCENT	TONNES	PERCENT	TONNES	PERCENT
1	FERTILIZERS	6,79,313	3.02	1,60,932	0.71		0.00		0.00	8,40,245	3.73
2	FR MATERIAL		0.00	5,04,407	2.24		0.00		0.00	5,04,407	2.24
3	PET.COKE		0.00	0	0.00		0.00		0.00	0	0.00
4	INDUSTRIAL COAL	5,27,173	2.34	42,33,803	18.80		0.00		0.00	47,60,976	21.14
5	DIESEL		0.00	0	0.00		0.00	8,999	0.04	8,999	0.04
6	EDIBLE OIL		0.00	2,76,063	1.23	61	0.00		0.00	2,76,063	1.23
7	FURNACE OIL		0.00	1,05,622	0.47		0.00	46,080	0.20	1,51,702	0.67
8	LPG		0.00	0	0.00		0.00	58,265	0.26	58,265	0.26
9	LIQ. AMMONIA		0.00	0	0.00		0.00	1,26,775	0.56	1,26,775	0.56
10	GYPSUM		0.00	74,650	0.33		0.00		0.00	74,650	0.33
11	NAPTHA		0.00	0	0.00		0.00	2,31,939	1.03	2,31,939	1.03
12	VCM		0.00	78,115	0.35		0.00		0.00	78,115	0.35
13	CONTAINERS		0.00	6,854,050	30.43		0.00		0.00	68,54,050	30.43
14	RAW CASHEW		0.00	41,385	0.18		0.00		0.00	41,385	0.18
15	TIMBER LOGS		0.00	78,677	0.35		0.00		0.00	78,677	0.35
16	PULSES		0.00	0	0.00		0.00		0.00	0	0.00
17	LIME STONE	23,583	0.10	779,341	3.46		0.00		0.00	8,02,924	3.56
18	COKING COAL		0.00	0	0.00		0.00		0.00	0	0.00
19	THERMAL COAL	0	0.00	76,997	0.34	65,97,931	29.29		0.00	66,74,928	29.63
20	OIL CAKE/COPRA		0.00	235,175	1.04		0.00		0.00	2,35,175	1.04
21	OTHERS		0.00	726,565	3.23		0.00		0.00	7,26,565	3.23
	TOTAL	12,30,069	5.46	1,42,25,782	63.15	65,97,931	29.29	4,72,058	2.10	22,525,840	100.00
	Note : SPIC Cargo	6,47,539									

Note: 1: 6,894 Tonnes of Coking Coal was transhipment during 2020-21

Total Import Railway Traffic



18,77,608

Table -21
EMPLOYMENT AT PORT / CHD AS ON 31.03.2021

	Car	imber of tegory of ficials	Num of r car hand wor	on go	Number of non cargo handling workers other than shore workers	Number of cargo handling shore workers		Others	Total
	Class I	Class II	Class III	Class IV	Class III Class IV				
PORT	65	43	246	76	_	_	_	_	430
СНД	_	_	112	75	_	_	_	_	187

Table 22 Particulars of Accidents during 2020 - 21

		PO	RT	VOC	PT CHD	PR	IVATE		
SI. No	Causation	R	NR	R	NR	R	NR	TOTAL	
1	Persons falling	_	_	_	_	_	_	_	
2	Falling of object	_	_	_	-	_	_	_	
3	striking against object	_	_		_	_	_	_	
4	striking by object	_		_	_	_	_	_	
5	Caught in between objects	_	_	_	_	_			
6	Wrong movements	_			_		-	_	
7	contact with Electricity	1	_	_		_	_		
8	Explosions	1	_	_	_	_		_	
9	Run Over	_	_	2 3	_	_	_	_	
10	Others		_	_		· >	_	_	
	Total	_	_	_	_	_	_	_	

R - Reportable

NR - Non Reportable



Table 23 FINANCIAL INDICATORS

(Rs. In Crores)

SI. No.	Description	Current 2020			us year 9-20	
l.	Return on Capital Employed					
	i. Net Surplus	109	9.53	135.23		
	ii. Rate of Return (Percent)		8.31	10	.18%	
II.	Operating Ratio	. ;				
	i. Operating Expenditure	227.90			54.19	
	ii. Operating Income	54	9.52	582.90		
	iii. Ratio (%)	41.	47%	43.61%		
III.	Ratio of Cost to Earnings (Activity -	wise) Percenta	age of Cost	to Earnings		
	ACTIVITIES	DIRECT C (Excludi Deprecia and Overl	ng tion	Total Cost (Including Depreciation and over heads)		
		Current year 2020-21	Previous year 2019-20	Current year 2020-21	Previous year 2019-20	
	i. Cargo Handling and Storage	12.79%	13.02%	16.33%	16.82%	
	ii. Port and Dock Facilities for shipping	23.00%	31.41%	30.72%	40.21%	
	iii. Railway Workings	36.75%	115.95%	50.61%	127.75%	
	iv. Rentable Lands and Buildings	36.92%	28.10%	61.14%	47.42%	



<u>STATEMENT - 1</u> <u>STAFF STRENGTH AS ON 31.03.2020 & 31.03.2021(PORT)</u>

SI.		As on 31.	03.2020	T	31.03.2021
No.	CATEGORY	Sanctioned Strength	Actual Strength	Sanctioned Strength	Actual Strength
1	CLASS - I	110	69	110	65
2	CLASS - II	62	43	62	43
3	CLASS - III	579	265	579	246
4	CLASS - IV	191	81	191	76
	TOTAL	942	458	942	430

STAFF STRENGTH AS ON 31.03.2020 & 31.03.2021 (CHD)

SI.	CATEGORY	As on 31.0	03.2020	As on 31.03.2021		
No.	CATEGORY	Sanctioned Strength	Actual Strength	Sanctioned Strength	Actual Strength	
1	CLASS - I	1	0	1	0	
2	CLASS - II	0	0	0	0	
3	CLASS - III	324	144	324	112	
4	CLASS - IV	396	89	396	75	
	TOTAL	721	233	721	187	



STATEMENT - 2

Scheduled Caste / Scheduled Tribe reservation as on 31.03.2020 & 31.03.2021(Port)

Ocheduled Odste / Ocheduled Tribe reservation as on on.oc.2020 a on.oc.2021(1 orig										
01		TOTAL NO. OF STAFF		A	S ON 31.0	3.2020	AS ON 31.03.2021			
No.	SI. CATEGORY No.		AS ON 31.03.21	SCHEDULED CASTE	SCHEDULED TRIBE	% Reservation of SC / ST	SCHEDULED CASTE	SCHEDULED TRIBE	% Reservation of SC / ST	
1	CLASS I	69	65	9	0	13.04	8	0	12.31	
2	CLASS II	43	43	8	1	20.93	8	1	20.93	
3	CLASS III	265	246	67	23	33.96	60	17	31.30	
4	CLASS IV	81	76	30	1	38.27	30	1	40.79	
	TOTAL	458	430	114	25	30.35	106	19	29.07	

Scheduled Caste / Scheduled Tribe reservation as on 31.03.2020 & 31.03.2021 (CHD)

CI	CATEGORY	TOTAL NO). OF STAFF	AS	ON 31.03	3.2020	AS ON 31.03.2021			
SI. No.			AS ON 31.03.21	SCHEDULED CASTE	SCHEDULED TRIBE	% Reservation of SC / ST	SCHEDULED CASTE	SCHEDULED TRIBE	% Reservation of SC / ST	
1	CLASS I	0	0	0	0	0	0	0	0	
2	CLASS II	0	0	0	0	0	0	0	0	
3	CLASS III	144	112	67	0	46.53	58	0	51.79	
4	CLASS IV	89	75	45	0	50.56	39	0	52.00	
	TOTAL	233	187	112	0	48.07	97	0	51.87	

STATEMENT - 3

Particulars of strike/Stoppage of work and Mandays lost in 2020-2021

	Tartioulars of strike/otoppage of Work and Manage lost in 2020 2021											
SI.No.	Duration	Duration Course of Strike / Stoppage		Mandays lost								
1.	26.11.2020	All India strike against Government Policies on various issues including port sector	All Unions / Class - III & Class - IV employees	264								



STATEMENT -4 Particulars of Salaries and Earnings per Employee (2020-21)

(Rupees in Lakhs)

					(17	upees in Lakns
SI. No.	Nature of pay / Allowance	Class - I	Class - II	Class- III	Class - IV	TOTAL
1	Pay	717.74	282.35	2,571.04	726.00	4,297.14
2	Special Pay/Personal Pay	3.51	-	0.03	-	3.54
3	Variable Dearness Allowance	72.81	15.45	503.52	152.27	567.53
4	City Compensatory Allowance	-	-	-	-	-
5	House Rent Allowance	44.11	20.84	327.90	101.03	493.89
6	Overtime Allowance	0.01	-	211.91	292.38	504.29
7	Night Weightage Allowance	1.52	-	77.00	33.17	111.69
8	Washing Allowance	-	-	9.12	2.93	12.05
9	Conveyance Allowance	-	-	64.76	21.69	86.45
10	Other Allowances (Incl. cafeteria allowance)	274.50	113.05	184.72	45.65	617.91
11	Total	968.58	400.78	3,950.01	1,375.12	6,694.49
12	Encashment of earned leave	58.26	48.44	245.87	80.56	433.13
13	Arrears of Pay	-		-	-	-
14	Productivity Linked Reward	15.96	9.53	120.04	34.24	179.77
15	Grand Total	1,042.80	458.75	4,315.91	1,489.93	7,307.39
	No. of Employees	65	43	359	151	618
	Average earnings per employee	16.04	10.67	12.02	9.87	11.82



<u>STATEMENT - 5</u> PORT EMPLOYEES QUARTERS DETAILS AS ON 31.03.2021

Category of	Total		Ту	pe of	Quarte	rs (in l	Numbe	ers)	4	Total	% of
Employees	Staff	ı	II	Ш	IV	٧	VI	VII	CPT Bungal ow	Quarters	Provisions
Class I	65	0	0	4	12	8	2	1	1	28	43%
Class II	43	0	0	4	8	0	0	0	0	12	28%
Class III	246	0	12	35	19	0	0	0	0	66	27%
Class IV	76	0	8	6	1	0	0	0	0	15	20%
Covered under market rent	0	4	11	9	3	0	0	0	0	27	0
CHD	187	0	3	4	0	0	0	0	0	7	4%
Total		4	34	62	43	8	2	1	1	155	



V.O.CHIDAMBARANAR PORT TRUST Additional Schedule to Profit & Loss Account

Total Expenditure (including Finance and Mis. Expenses) (Amount in ₹)

	nd Mis. Expenses For the) (Amount i period ending
		31st March 202
A. PAYMENTS TO AND PROVISIONS FOR EMPLOYEES:		
1. SALARIES, WAGES & BONUS ETC.,		
i. Salaries and Wages	76,86,93,603	83,00,84,97
ii. Bonus	1,79,76,987	2,49,99,08
2. CONTRIBUTION TO PROVIDENT AND OTHER FUNDS		
i. Contribution to Pension Fund	1,95,00,00,000	1,53,50,00,00
ii. Contribution to Gratuity Fund	-	6,50,00,00
iii. Contribution to New Pension Scheme	68,37,788	
3. WORKMEN AND STAFF WELFARE EXPENSES		
i. Leave Travel expenses	50,078	3,50,71
ii. Medical expenses	12,99,17,462	13,47,91,85
iii. Nutrition to inpatients	2,12,196	3,73,02
iv. Stores (Medicines)	2,50,89,142	1,58,64,53
v. Stores (surgical)	72,59,234	31,01,09
vi. Scholarship, Prizes and Awards	19,35,989	20,68,80
vii. VR Scheme Ex - gratia payments	7,08,16,300	7,29,10,25
Total (A)	2,97,87,88,779	2,69,14,57,73
B. OPERATING EXPENDITURE		
Consumption of stores and spare parts etc.,		
2. Repairs to Plant and Machinery (Mech.)	94,70,171	1,29,05,03
3. Repairs to Buildings and Civil Structures	24,03,99,418	26,80,64,48
4. STORES CONSUMED	30,84,597	43,70,88
5. POWER FUEL, LUBRICANTS ETC.,		
i. Stores (Operational)	8,08,16,155	9,88,74,05
ii. Electric Power	13,93,59,594	16,34,59,72
6. OTHER OPERATIONAL EXPENSES		
OTHER OPERATIONAL EXPENSES i. Hire Charges for floating crafts including Patrol Boats	66.78.120	77.66.44
	66,78,120 2,85,37,102	***
i. Hire Charges for floating crafts including Patrol Boats	66,78,120 2,85,37,102 14,36,88,377	3,21,08,81
i. Hire Charges for floating crafts including Patrol Boatsii. Hire charges for vehicles	2,85,37,102 14,36,88,377	3,21,08,81 11,29,36,59
i. Hire Charges for floating crafts including Patrol Boatsii. Hire charges for vehiclesiii. Hire charges for Pvt. Tugs	2,85,37,102	3,21,08,81: 11,29,36,59 14,66,48,500
i. Hire Charges for floating crafts including Patrol Boatsii. Hire charges for vehiclesiii. Hire charges for Pvt. Tugsiv. Security charges	2,85,37,102 14,36,88,377	77,66,444 3,21,08,812 11,29,36,59 14,66,48,500 9,58,24,825 31,45,08,232

V.O.CHIDAMBARANAR PORT TRUST

Additional Schedule to Profit & Loss Account

(Amount in ₹)

Additional Schedule to Front & Los	- Account	(Amount in ₹)
C. GENERAL EXPENSES:		
i. Rent, Rates and Taxes	17,43,078	48,98,006
ii. Audit fee	65,42,294	64,00,000
iii. Water charges	1,49,88,471	12,50,953
iv. Other expenses	19,24,845	24,20,395
v. Insurance	5,07,71,460	4,23,19,841
vi. Travel expenses	17,95,247	81,36,205
vii. Furniture and office equipments	3,07,050	10,19,734
viii.Miscellaneous expenses	69,77,000	3,98,24,497
ix. Advertisement and publicity	41,44,622	2,57,14,815
x. Trustees' fee		-
xi. Entertainment	1,40,548	13,46,155
xii. Books and periodicals	60,696	60,430
xiii.Legal and Professional charge	3,60,71,118	5,20,87,184
xiv.Printing and publishing	31,24,628	54,97,048
xv. Deputation to training courses	6,10,010	16,87,686
xvi.Licence fee	3,03,176	31,967
xviiTelephones	41,68,044	28,15,050
xviiResearch and Development	10,62,500	48,60,504
xix Subscription		
xx. Contribution	6,17,24,085	7,44,20,377
TOTAL (C)	19,64,58,872	27,47,90,847
D. FINANCE EXPENSES:	-	
1. INTEREST EXPENSES		
i. Bank Charges	(419)	4,816
ii. Interest on other Loans	75,37,930	54,09,564
2. Property Tax		
Total (D)	75,37,511	54,14,380
E. PROFIT OR LOSS IN RESPECT OF TRANSACTIONS OF KIND NOT USUALLY UNDERTAKEN BY PORT OR UNDER IN CIRCUMSTANCES OF AN EXCEPTIONAL OR NON- RETURNS, IF MATERIAL IN AMOUNT		
i. Prior Period Expenses	-	(997,150)
ii. Contribution to Corporate Social Responsibility Fund	3,00,00,000	1,35,39,000
Total (E)	3,00,00,000	1,25,41,850
		Company of the compan

Sd/-(MALLA SRINIVASA RAO) Financial Adviser and Chief Accounts Officer (i/c) Sd/-(SURASH BABU) Financial Adviser and Chief Accounts Officer (St)



Appendix II

V.O. CHIDAMBARANAR PORT TRUST EMPLOYEES GENERAL PROVIDENT FUND TRUST

INCOME & EXPENDITURE ACCOUNT for the period ending

Rece	ipts	Payments		
Particulars	31st March 2021	Particulars	31st March 2021	
Interest on Investments	1,98,51,692	GPF Expenditure	81	
TOTAL	1,98,51,692	TOTAL	81	
		Excess of Receipts over Payments	19,851,611	



Appendix III

V.O. CHIDAMBARANAR PORT TRUST EMPLOYEES GENERAL PROVIDENT FUND TRUST BALANCE SHEET

As at 31st March 2020	Liabilities	As at 31st March 2021	As at 31st March 2020	Assets	As at 31st March 2021
				<u>Investments</u>	
22,34,10,137	Opening Fund Balance	19,70,41,256	13,14,00,000	Fixed Deposits	13,52,99,999
	_		13,73,41,814	Investments with	12,99,32,81
(1,96,77,580)	Add: Fund-Subs. From Employees	8,73,74,952			
	Add: Other Transferres	(58,39,652)			
-	Less:				
	Less: GPF Withdrawls	10,55,49,828	35,50,594	Accrued Interest on Investments	75,09,50
20,37,32,557	Total	17,30,26,728	24,81,396	Fund Tds-Interest- Investment- Receivable	24,81,39
			10,70,953	Advances	1,72,00
				Fund Transfer to Funds	1,14,04,55
4,89,26,233	Gen. Revenue Retained Earnings A/C.	5,56,17,535			
-	Add: Current Year	1,98,51,611			
4,89,26,233	Total	7,54,69,146			
25,26,58,791	Closing Fund Balance	24,84,95,874			
	Current Liabilities & Provisions:			Cash & Bank Balances:	
153	Sundry Creditors(Employees) - control account	12,74,423	31,40,622	Bank Balance	57,50,87
83,61,808	Misc. Deposits from Employees	83,61,808	11,02,835		
3,02,98,062	Zero Balance clg	3,44,15,080	1,14,04,559		
1,70,000	Free form CLG	-			
3,960	death relief fund	3,960			
29,14,92,773	TOTAL	2,92,55,11,44	29,14,92,773	TOTAL	29,25,51,14



Appendix IV

V.O. CHIDAMBARANAR PORT TRUST GRATUITY FUND TRUST

INCOME & EXPENDITURE ACCOUNT for the period ending

Rece	ipts	Payments			
Particulars	31st March 2021	Particulars	31st March 2021		
Interest on Investments	4,56,97,422	Payment of Gratuities Expenditure	12,69,62,576 9,200		
TOTAL	4,56,97,422	TOTAL	12,69,71,776		
Excess of Payments over Receipts	8,12,74,354	`			



Appendix V

V.O. CHIDAMBARANAR PORT TRUST EMPLOYEES GRATUITY TRUST BALANCE SHEET

As at 31st March 2020	Liabilities	As at 31st March 2021	As at 31st March 2020	Assets	As at 31st March 2021
1,16,37,14,018	Opening Fund Balance	1,16,37,14,018	0	Investments	
	Add: Fund Contribution	6,50,00,000	782,877,437	Investments with LIC	71,70,70,198
	Add: Adjsutments/Transfers	(5,74,17,661)			
1,16,37,14,018	TOTAL (A)	1,17,12,96,357			
(40,12,69,235)	Retained Earnings A/C - OB.	(40,12,69,235)			
	Add: Add: Excess of payments over	(8,12,74,354)			
	Receipts	(0,12,11,001)			
(40,12,69,235)	TOTAL (B)	(48,25,43,589)			
76,24,44,783	TOTAL Fund Balanace (A+B)	68,87,52,768			
	Current Liabilities & Provisions:	**			
1,84,170	Sundry Creditors			Cash & Bank Balances:	
12,70,685	Sundry Creditors - Mscellanious	14,81,174	, ,,** • • • •		
55,79,258	Sundry Creditors (Employees) - control account	1,33,38,346	111,400	Bank Balance	12,637
72,042	Amount due to employees (Rs.2k per employee)	1,22,14,649			
12,765,907	Gratuity - Amount due to General Revenue (Medical Scheme recovery)	6,17,300	and the second	e Attac	
6,71,528	Fund Amount Due	6,71,528	-oft	Control of the contro	
464	zero clearance	7,070		The state of	Hely.
78,29,88,837	TOTAL	71,70,82,835	78,29,88,837	TOTAL	71,70,82,835



Appendix VI

V.O. CHIDAMBARANAR PORT TRUST EMPLOYEES PENSION FUND TRUST INCOME & EXPENDITURE ACCOUNT for the period ending

Rece	eipts	Paymer	nts		
Particulars	31st March 2021	Particulars	31st March 2021		
Interest on Investments	96,52,56,336	Commutation of Pension	13,36,80,557		
Other Income	720	Pension Payments	1,05,01,80,244		
TOTAL	96,52,57,056	TOTAL	1,18,38,60,801		
Excess of Payment over Receipts	(21,86,03,746)				



V.O. CHIDAMBARANAR PORT TRUST EMPLOYEES PENSION FUND TRUST Balance Sheet for the period ending

As at 31st March 2020	Liabilities	As at 31st March 2021	As at 31st March 2020	Assets	As at 31st March 2021
14,18,32,11,864	Opening Fund Balance	14,18,32,11,864		Investments	
-	Add: Other Transfers	3,46,13,337	2,15,63,151	Fixed Deposits	2,15,63,151
-	Add: Contribution	1,95,00,00,000	13,24,53,38,171	Investments with LIC	15,44,24,44,935
14,18,32,11,864	TOTAL (A)	16,16,78,25,201			
	Excess of Payments over Receipts		- An		
(96,41,78,679)	Op. Balance	(96,41,78,679)	8,00,012	Recover from employees	8,26,572
-	During the year	(21,86,03,746)	(63,442)	Sundry Debtors	(63,026)
(96,41,78,679)	TOTAL (B)	(1,18,27,82,425)	18	Others Dues	6,128
13,21,90,33,184	Closing Fund Balance (A+B)	14,98,50,42,776		,	×.
	Current Liabilities & Provisions:				
4,06,580	Sundry Creditors - Mscellanious	3,91,204		Cash & Bank Balances:	
1,12,25,911	Sundry Creditors(Employees) - control account	1,60,38,751	19,240	Bank Balance	1,99,238
5	Festival Adv	-			
(75,49,072)	Amount Due To Other Funds	45,49,21,120			
(3,61,28,344)	Zero Balance clg	(3,63,44,665)			
8,750		-			
8,02,51,149		4,53,64,908			
32,908		32,908			
3,76,079		(4,70,004)			
13,26,76,57,150	TOTAL	15,46,49,76,998	13,26,76,57,150	TOTAL	15,46,49,76,998



Appendix VIII

V.O. CHIDAMBARANAR PORT TRUST HBA LIQUIDATION FUND INCOME & EXPENDITURE ACCOUNT for the period ending

Rece	ipts	Payments		
Particulars	31st March 2021	Particulars	31st March 2021	
Interest on Investments	1,54,178	HBA BEN - liquidation	1,03,565	
TOTAL	1,54,178	TOTAL 1,03,5		
		Excess of Receipts over Payments	50,613	



Appendix IX

V.O. CHIDAMBARANAR PORT TRUST

HBA LIQUIDATION FUND Balance Sheet for the period ending

As at 31st March 2020	Liabilities	As at 31st March 2021	As at 31st March 2020	Assets	As at 31st March 2021
20,07,160	Opening Fund Balance	20,07,160		Investments	
	Add: Subscription	-	23,00,000	Fixed Deposits	24,25,000
20,07,160	TOTAL (A)	20,07,160			
	Excess of Payments over Receipts				
1,32,136	Op. Balance	1,32,136	1,32,110	Accrued Interest on Investments	1,05,178
,	Add: Receipts excess of Payments	50,613	a .	Fund Tds-Interest-Investment Receivable	8,202
1,32,136	TOTAL (B)	1,82,749			
21,39,296	Closing Fund Balance	21,89,908			
	Current Liabilities & Provisions:		*	Cash & Bank Balances:	
			v.		
21,60,573	Amount Due To Other Funds	21,60,573	71,308	Bank Balance	15,650
(17,96,450)	Zero Balance clearing account	(17,96,450)			
25,03,418	TOTAL	25,54,031	25,03,418	TOTAL	25,54,031



Appendix - X CAPITAL PLAN WORKS IN PROGRESS DURING 2020-21 (Rs. in Crores)

SI. No	Name of work	R.E 2020-21	Actuals 2020-21
1	Procurement, installation, supply, testing & commissioning of 1 No. drive through container scanner system with two years onsite warranty and 8 years CAMC	41.72	19.51
2	5MM Solar Power plant	10.00	0.32
3	Others	64.83	46.99
	Total	116.55	66.82

CAPITAL PLAN WORKS IN PROGRESS 2020-21 (Rs. in Crores)

SI. No	Name of the Project	BE 2020-21	RE 2020-21	BE 2021-22
	B. Mechanical Department			
	I. Continuing Schemes:			
1.	Conversion of outdoor HT structure to RMU	4.20	-	4.20
2.	Revamping of fixed fire fighting system	10.00	1.00	16.50
3.	5MW Solar Power plant	32.00	10.00	20
4.	Drive through Container Scanner	5.00	41.72	37.55
	II. New schemes:			
5.	5 MW Wind Farm			30.00



CAPITAL NON PLAN WORKS IN PROGRESS 2020-21 B EXPENDITURE

Appendix XI

(Rs. in Crores)

SI. No	Name of work	RE 2020 - 21	Actuals 2020 - 21
1	Engagement of IITM, Chennai as Consultant for preparation of DPR for maintenance dredging to handle 14m and 14.5m draft vessels and capital dredging for handling 15.5m draught vessels	I I	0.49
2	Bore hole investigation for preparation of detailed project report for revised capital dredging proposal by NTCPWC, IITM, Chennai	2.32	1.12
3	Others	13.12	2.65
	Total	16.29	4.26

CAPITAL Non PLAN WORKS IN PROGRESS 2020-21

(Rs. in Crores)

SI. No	Name of the Project	BE 2020-21	RE 2020-21	BE 2021-22	Project ID
	B. Mechanical Department	2020 21	2020 21	2021 22	15
	I. Continuing Schemes:				
1.	Replacement of Sodium Vapor /Metal Halide fittings with LED fittings on existing 30Mtrs Highmasts	0.58	-	• ***	N-2020-006
	II. New Schemes:				
2.	Electrical works (Duct AC, Replacement outdated ELL crane drives, Replacement of pillar box, 60KVA x2 UPS at Administration Building, DG at Guest House)		0.35	2.50	
3.	Conversion to LED lights		0.40	0.58	
4.	Solar roof top on Port building, Guest House, Maritime Institute, etc.,		0.91	0.55	
5.	Upgradation of Communication networks (CCTV, OFC,smart metering)		0.95	2.28	
6.	Development of E-vehicle facility		-	2.00	
7.	Mechanical works (Feasibility Study, Transaction Advisor charges)		0.31	0.35	
8.	Supply, Installation and commissioning of two digit exchange in VOCPT including CAMC for three years excluding first year warranty period with buyback for old exchange		0.01		



Appendix XII

CAPITAL WORKS COMPLETED / COMMISSIONED IN 2020-21

PLAN WORKS

SI. No	Name of the Scheme	Actual Cost (Rs. in Crs)	Date of Completion / Commission
1	E-office implementation of VOCPT	0.23	01.09.2020
2	Construction of widening the bridge over Korampallam Surplus Course(KSC) Bridge and Rail over Bridge (ROB) including widening of the road from western boundary to TTPS roundana at V.O.Chidambaranar Port on EPC contract basis	32.18	20.02.2021
3	Supply & Installation of 22KV Indoor Breaker at Control room near Auto workshop - Up gradation of Port electrical system - Phase II	1.61	07.02.2018
4	Procurement of two nos. of thermal image scanner for administrative building and Port Hospital building	0.10	12.10.2020

Appendix XIII

CAPITAL WORKS COMPLETED / COMMISSIONED IN 2020-21

NON PLAN WORKS

SI. No	Details of work	Actual Cost (Rs. in Crs)	Date of Completion
1	Revamping of VOCPT port trust website	0.03	17.04.2018
2	Implementation of NIC CPPP E-Procurement in VOCPT	0.17	01.11.2019
3	Development and implementation of suitable software for Hospital Management system including 3 years AMC in Medical Department of VOCPT	0.01	13.04.2017
4	Supply, Installation and commissioning of two digit exchange in VOCPT including CAMC for three years excluding first year warranty period with buyback for old exchange	0.12	22.09.2020
5	Purchase of 1 No. Brand New Innova Crysta G Plus		20.02.2021



GREEN PORT INITIATIVE (MECHANICAL)

SI. NO	Name of work	Remarks
1	Replacement of SV/MH light into LED light in 21 Nos. 20 meter High Mast	Work completed
2	Replacement of LED light in the high masts at coal yard and other port areas	Tender under process
3	Installation of 140 KW roof top solar panel through TEDA	Completed on 31.07.2021
4	5MW Solar Power plant-	Work under progress.
5	Providing wind farm at VOC Port Trust	DPR submitted by NIWE. Steps are being taken for availing PMC Service of NIWE for installation of 2.8 MW wind farm
6	Supply of e-cars on wet lease for VOCPT through M/s EESL for a period of 6 years	3Nos. of cars arrived at VOCPT in July 2021 and launched on 04.08.2021
7	Installation of roof top solar panel at various location of VOCPT through TEDA	Feasibility study is under progress through TEDA for installation of 380KW roof top solar plants.

PPP PROJECTS 2020 -21 (MECHANICAL)

Appendix XV

SI. No	Name of work	Date of completion/Expected Date of Completion	Project cost Rs. in Cr
1	Development of 9th berth as Third Container Terminal at VOCPT	SFC approval obtained on 08.03.2021. NIT for RFQ invited on 05.05.2021 and the due date is 18.06.2021. Pre bid meeting held on 03.06.2021.RFQ opening scheduled on 24.08.2021.	434.00





Operation 'Samudra Setu' was carried out through V.O. Chidambaranar Port on 4 occasions. 2271 Indian nationals were repatriated to India from Iran, Srilanka and Maldives.



Sign-on and Sign-off of Indian crew through VOC Port was facilitated from 29.04.2020 where-in, 1247 number of crew signed-off and 1303 number of crew signed-on for the period upto 31.03.2021



Shri T.K. Ramachandran, IAS, Chairman, chaired the plenary session, on the theme 'Ease of Doing Business, Coastal Shipping, Hinterland Connectivity and Multi-modal logistics', during the 'Maritime India Summit-2021', on 03.03.2021



Shri T.K. Ramachandran, IAS, Chairman V.O. Chidambaranar Port Trust, handed over Smart TVs and Projectors to Government schools of Tuticorin, as a CSR initiative on 31.10.2020.